

Statistical Information
2008
Information statistique



Municipalities of the
Province of Manitoba

Municipalités de la
province du Manitoba

FOREWORD

The “2008 Statistical Information for Municipalities in the Province of Manitoba” provides statistical highlights and financial statistics compiled from the 2008 audited financial statements of all 198 municipalities in the Province of Manitoba. The information is comparable to that provided in previous year’s publications; however, in 2008 the Village of MacGregor changed to Town status.

Statistical highlights for all municipalities are presented in the Executive Summary and include:

- A comparison of 2001 and 2006 Census information (excluding the City of Winnipeg) to illustrate population change experienced by municipalities in the Province;
- Changes in budgeted municipal expenditures 2008 - 2009;
- Municipal expenditures by category as a percent of total expenditures and per capita;
- Municipal expenditures on general government administration;
- Municipal property tax changes 2008 – 2009 (budgeted);
- Municipal revenues by source as a percent of total revenues and per capita; and
- Municipal residents per elected official.

The Financial Statistics section groups municipalities by type and population size to facilitate more relevant comparisons between comparable municipalities. This section provides a detailed breakdown of municipal revenues, expenditures and other data from 2008 such as taxable assessment, operating surpluses and reserve funds, indicating:

Municipalities are in good financial positions:

- In total, municipalities reported \$1.1 billion in reserve fund balances and nominal surplus as at December 31, 2008.
- 82% of municipalities reported an operating surplus, ranging from less than \$100 to over \$1 million.
- Debt charges as a percent of municipal revenue were 1.6% in 2008, up slightly from 1.3% in 2007.

Trends in municipal expenditures:

- Almost half (90) of Manitoba municipalities spend more than 20% of their budget on local government administration. Of these municipalities, 67 had populations less than 1,000.
- Municipalities with populations less than 5,000 spend the most on transportation, 31% of budget, followed by general government expenditures at 19% of budget.
- Municipalities with populations over 5,000 (excluding Winnipeg) spend equally on transportation and protection services at 21% of budget each.

“2008 Statistical Information for Municipalities in the Province of Manitoba” will provide municipalities with information to support program review and serve as an important reference for municipal officials exploring opportunities to enhance municipal effectiveness and efficiency. It will also be a useful resource for those interested in better understanding the finances of local governments in Manitoba.

Manitoba Local Government
Municipal Finance and Advisory Services

AVANT-PROPOS

Le rapport 2008 – *Information statistique – Municipalités de la province du Manitoba* présente le sommaire statistique et les statistiques financières résultant de la compilation des états financiers vérifiés de 2008 des 198 municipalités de la province du Manitoba. L’information présentée est comparable à celle des publications des années précédentes. Cependant, le village de MacGregor a changé de statut en 2008 et est devenu une ville.

Le sommaire exécutif présente des données statistiques pour chacune des municipalités et comprend :

- une comparaison des données des recensements de 2001 et de 2006 (sans compter la Ville de Winnipeg) pour illustrer les changements démographiques qui ont eu lieu dans les municipalités de la province;
- les changements apportés aux dépenses municipales prévues au budget en 2008-2009;
- les dépenses municipales par catégorie, en pourcentage des dépenses globales et par habitant;
- les dépenses municipales relatives à l’administration publique générale;
- les changements apportés aux impôts fonciers municipaux (2008-2009) selon les prévisions budgétaires;
- les recettes municipales par source, en pourcentage des recettes globales et par habitant;
- le nombre de résidents municipaux par représentant élu.

La partie consacrée aux statistiques financières regroupe les municipalités par type et en fonction de la taille de leur population, afin de faciliter des comparaisons plus pertinentes entre les municipalités comparables. Cette partie du rapport fournit une ventilation détaillée des recettes et des dépenses municipales, ainsi que d’autres données de 2008 telles que les évaluations fiscales, les excédents de fonctionnement et les fonds de réserve. Elle indique notamment :

la bonne situation financière des municipalités :

- les municipalités ont signalé qu’au total, le solde des fonds de réserve et de l’excédent nominal au 31 décembre 2008 se chiffrait à 1,1 milliard de dollars;
- 82 % des municipalités ont enregistré un excédent de fonctionnement, allant de moins de 100 \$ à plus de un million de dollars;
- la part des recettes municipales constituées par les frais de la dette a légèrement augmenté, passant de 1,3 % en 2007 à 1,6 % en 2008.

les tendances dans les dépenses municipales :

- près de la moitié des municipalités du Manitoba (90) dépensent plus de 20 % de leur budget en administration publique locale; parmi celles-ci, 67 comptent moins de 1 000 habitants;
- le poste de dépenses le plus important pour les municipalités de moins de 5 000 habitants est le transport, correspondant à 31 % du budget, suivi de l’administration publique générale, correspondant à 19 % du budget;
- les municipalités de plus de 5 000 habitants (à l’exception de Winnipeg) dépensent autant en transport qu’en services de protection, chaque poste de dépenses correspondant à 21 % du budget.

Le rapport 2008 – *Information statistique – Municipalités de la province du Manitoba* présente aux municipalités des renseignements qui leur permettront d’effectuer l’examen de leurs programmes et qui serviront de référence importante aux responsables municipaux dans la recherche de nouvelles méthodes visant à améliorer l’efficacité et l’efficience des municipalités. Ce rapport est également une ressource utile pour ceux qui désirent mieux comprendre les finances des administrations locales au Manitoba.

Ministère des administrations locales du Manitoba
Direction des services consultatifs et financiers aux municipalités

TABLE OF CONTENTS

A. Executive Summary

1. Changes in Municipal Population (2001 – 2006).....	6
2. Number of Residents Represented by Municipal Council	7
3. Comparison of 2009 to 2008 Budgeted Municipal Expenditures.....	8
4. Graphs – Municipal Expenditures by Major Function	9 - 11
5. Municipal Expenditures on General Government Administration	12
6. Graphs – Municipal Revenues by Major Source	13 - 15
7. Municipal Property Tax Changes 2008 - 2009	16
8. Total Taxable Assessment.....	17
9. Total Municipal Taxes (Excluding Education).....	17

B. Financial Statistics*

1. Population, Area, (Square Kilometres) and Assessments.....	18 – 19
2. Tax Assets and Tax Collections.....	20 – 21
3. General Operating Fund – Balance Sheet.....	22 – 25
4. General Capital and Loan Fund – Balance Sheet	26 – 29
5. Trust Fund – Balance Sheet	30 – 31
6. General Operating Fund Revenue.....	32 – 35
7. General Operating Fund – Expenditure	36 – 39
8. Water and Sewer Utility Operating Fund Balance Sheet.....	40 – 43
9. Water and Sewer Utility Operating Fund Revenue and Expenditure	44 – 47
10. General Fund – Source and Application of Capital Funds.....	48 – 51
11. Utility Funds – Source and Application of Capital Funds	52 – 55
12. Analysis of Capital Debt	56 – 57
13. Analysis of Investments	58 – 59
14. Analysis of Funded Reserves	60 – 61
15. Other Utility and Enterprise Funds – Balance Sheet	62
16. Other Utility and Enterprise Funds – Revenue and Expenditure	62

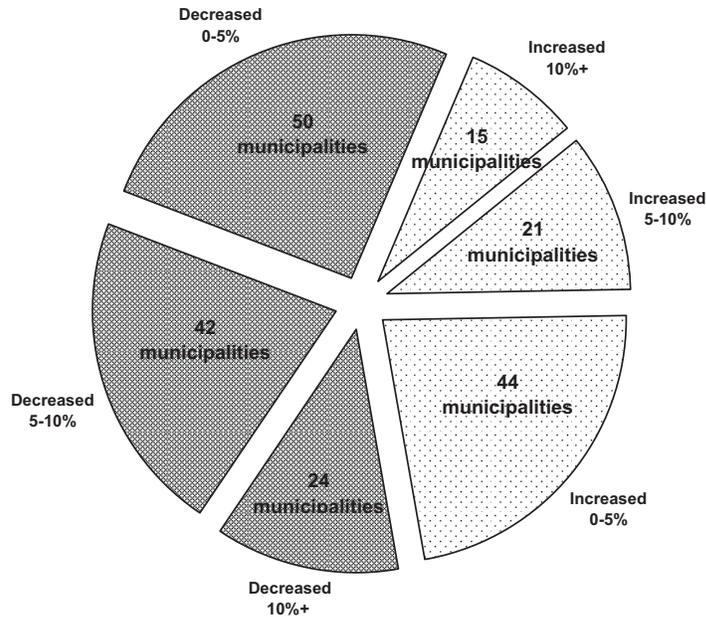
* Financial Statistics for the Rural Municipality of Whitehead and the Towns of Birtle, Grand Rapids, Manitou and Powerview/Pine Falls reflect data for 2007. Audited financial statements for 2008 were not available at the time of publication.

EXECUTIVE SUMMARY

CHANGES IN MUNICIPAL POPULATION

Population Change over 5 Years - 2001 to 2006 Census

Percent Change in Population (Excluding the LGD of Mystery Lake and the City of Winnipeg)



Population increased in 80 or 41% of municipalities.

- 36 or 18% of municipalities increased more than 5%

Large municipalities (more than 5,000 residents) had the largest increases

- Of the 36 municipalities that increased more than 5%, 11 have more than 5,000 residents

Population decreased in 116 or 59% of municipalities.

- 66 or 34% of municipalities decreased more than 5%, including 24 or 12% that decreased over 10%

Small municipalities (less than 1,000 residents) had the largest decreases

- Of the 24 municipalities that decreased more than 10%, 22 have less than 1,000 residents

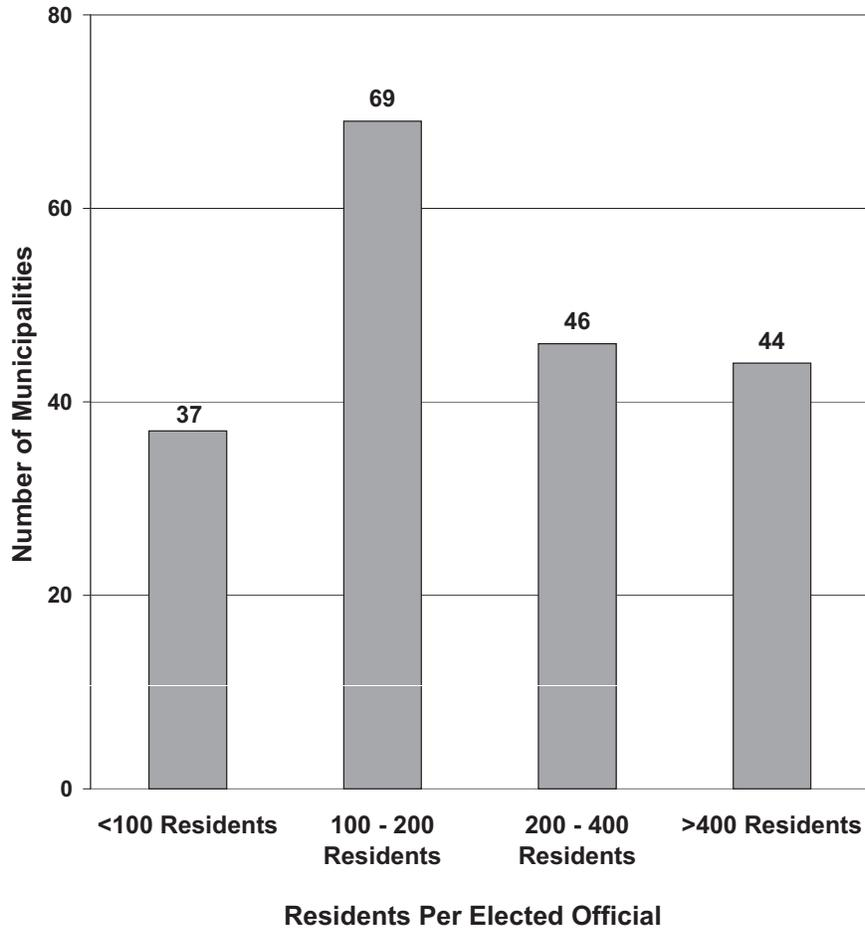
Total Number of Municipalities with Changes in Population Ranging from Decreases Greater than 10% to Increases Greater than 10%

Municipalities	Total #	Pop. Decrease			Pop. Increase		
		10%+	5-10%	0-5%	0-5%	5-10%	10%+
Rural (all RM's)	116	18	25	27	24	12	10
Urban (Villages / Towns / Cities)	80	6	17	23	20	9	5
Total	196	24	42	50	44	21	15
% of Total	100%	12%	21%	26%	23%	11%	7%

Excluding the LGD of Mystery Lake and the City of Winnipeg

NUMBER OF RESIDENTS REPRESENTED BY MUNICIPAL COUNCIL

Residents Per Elected Official - 2008 (Excluding the LGD of Mystery Lake and the City of Winnipeg)



- **106 or 54% of municipalities have less than 200 residents per elected official**
Of the 106 municipalities, 37 or 19% *have less than 100 residents per elected official*

Total Number of Municipalities Where the Number of Residents Per Elected Official Ranges from Less than 100 to More than 400 Residents

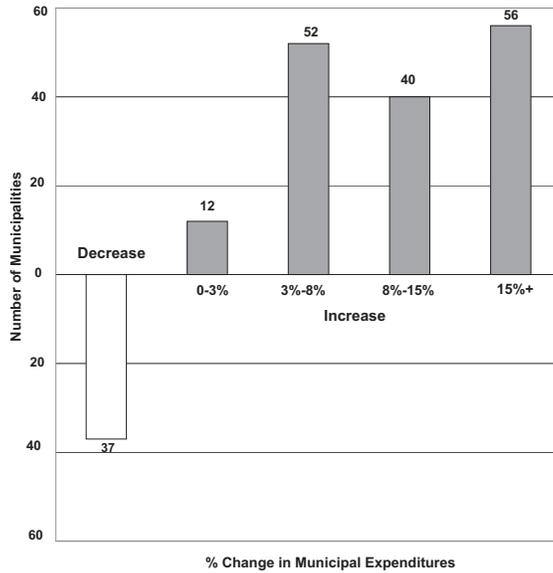
Municipalities	Total #	<100	100 - 200	200 - 400	>400
Rural (all RM's)	116	19	40	30	27
Urban (Villages / Towns / Cities)	80	18	29	16	17
Total	196	37	69	46	44
% of Total	100%	19%	35%	24%	22%

COMPARISON OF 2009 TO 2008 BUDGETED MUNICIPAL EXPENDITURES

Change in Budgeted Municipal Expenditures

Number of Municipalities

(Excluding the City of Winnipeg)



2009 municipal budgets increased over 2008 in 160 or 81% of municipalities:

- 12 or 6% of municipalities had increased expenditures less than 3%.
- 92 or 47% of municipalities had increased expenditures between 3% and 15%.
- 56 or 28% of municipalities had increased expenditures more than 15%.

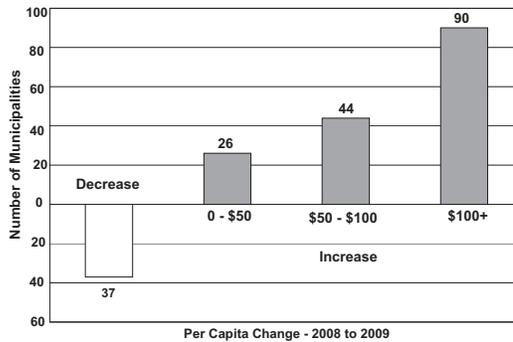
2009 municipal budgets decreased over 2008 in 37 or 19% of municipalities.

Municipalities	Total #	Increase				
		Decrease	0 - 3%	3% - 8%	8%-15%	15%+
Rural (all RM's)	117	22	9	31	23	32
Urban (Villages / Towns / Cities)	80	15	3	21	17	24
Total	197	37	12	52	40	56
% of Total	100	19%	6%	27%	20%	28%

2009 Municipal Expenditures - Per Capita Change

Number of Municipalities

(Excluding the City of Winnipeg)



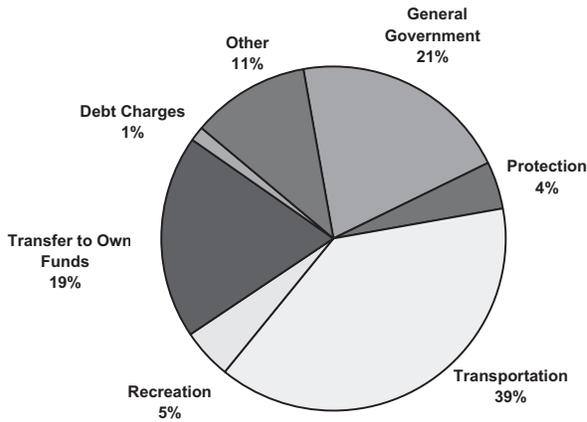
2009 municipal expenditures increased by more than \$50 per resident in 134 or 68% of municipalities.

Of the 134 municipalities, 90 or 46% had increases in 2009 municipal expenditures of more than \$100 per resident.

For information on the expenditures of a specific municipality, please contact the municipal office

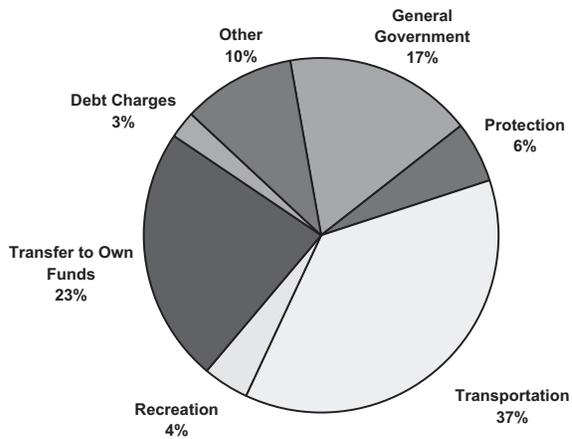
2008 MUNICIPAL EXPENDITURES BY MAJOR FUNCTION

Rural Municipalities Populations under 1,000



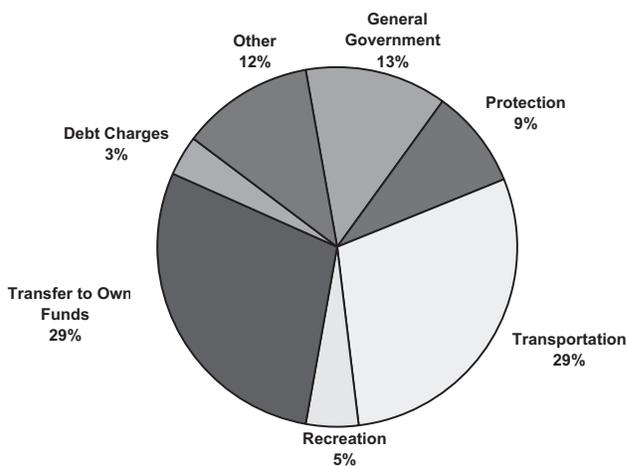
	Per Capita (\$)
General Government	332
Protection	72
Transportation	624
Recreation	75
Transfer to Own Funds	307
Debt Charges	23
Other	180
Total	1,613

Rural Municipalities Populations 1,000 - 5,000



	Per Capita (\$)
General Government	181
Protection	58
Transportation	387
Recreation	44
Transfer to Own Funds	246
Debt Charges	27
Other	106
Total	1,049

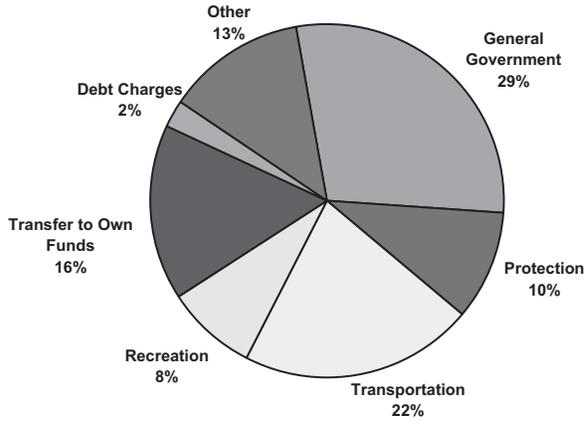
Rural Municipalities Populations over 5,000



	Per Capita (\$)
General Government	110
Protection	76
Transportation	252
Recreation	40
Transfer to Own Funds	250
Debt Charges	30
Other	109
Total	867

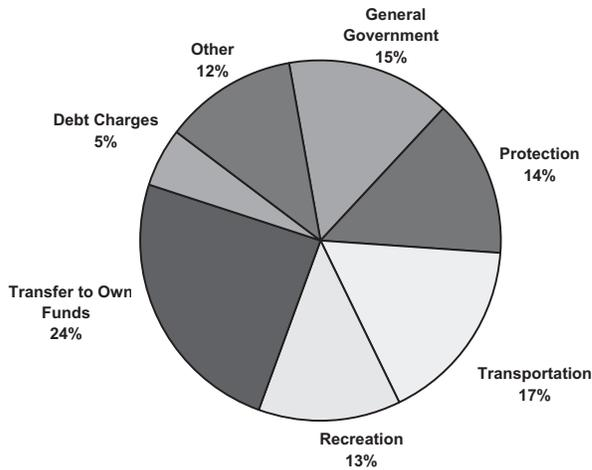
2008 MUNICIPAL EXPENDITURES BY MAJOR FUNCTION

Urban Municipalities Populations under 1,000



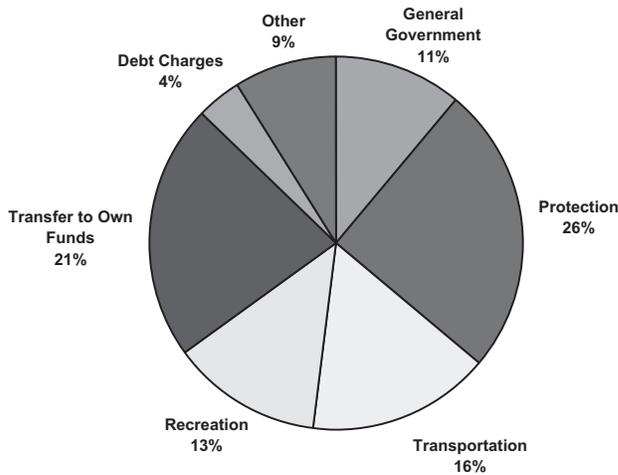
	Per Capita (\$)
General Government	371
Protection	121
Transportation	277
Recreation	106
Transfer to Own Funds	208
Debt Charges	32
Other	166
Total	1,281

Urban Municipalities Populations 1,000 - 5,000



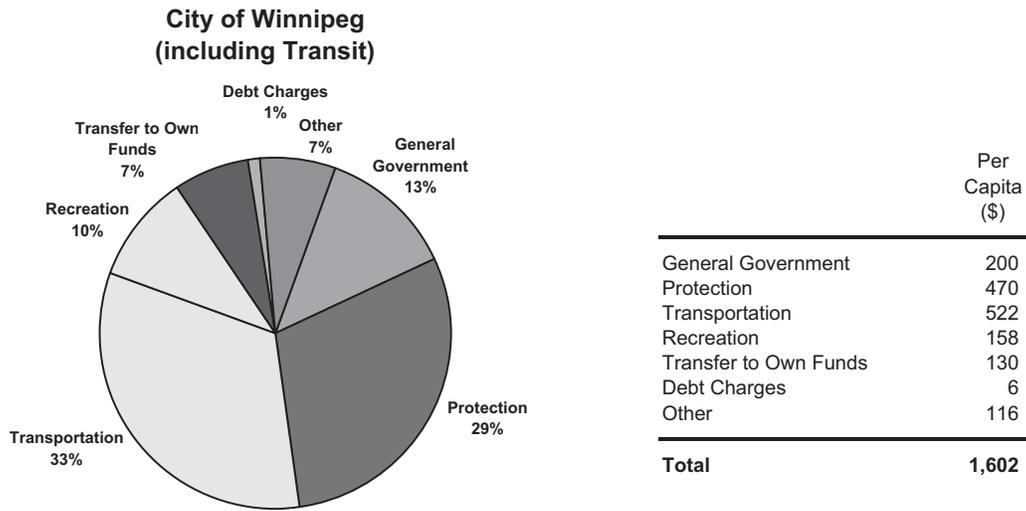
	Per Capita (\$)
General Government	202
Protection	197
Transportation	228
Recreation	177
Transfer to Own Funds	333
Debt Charges	74
Other	157
Total	1,368

Urban Municipalities Populations over 5,000

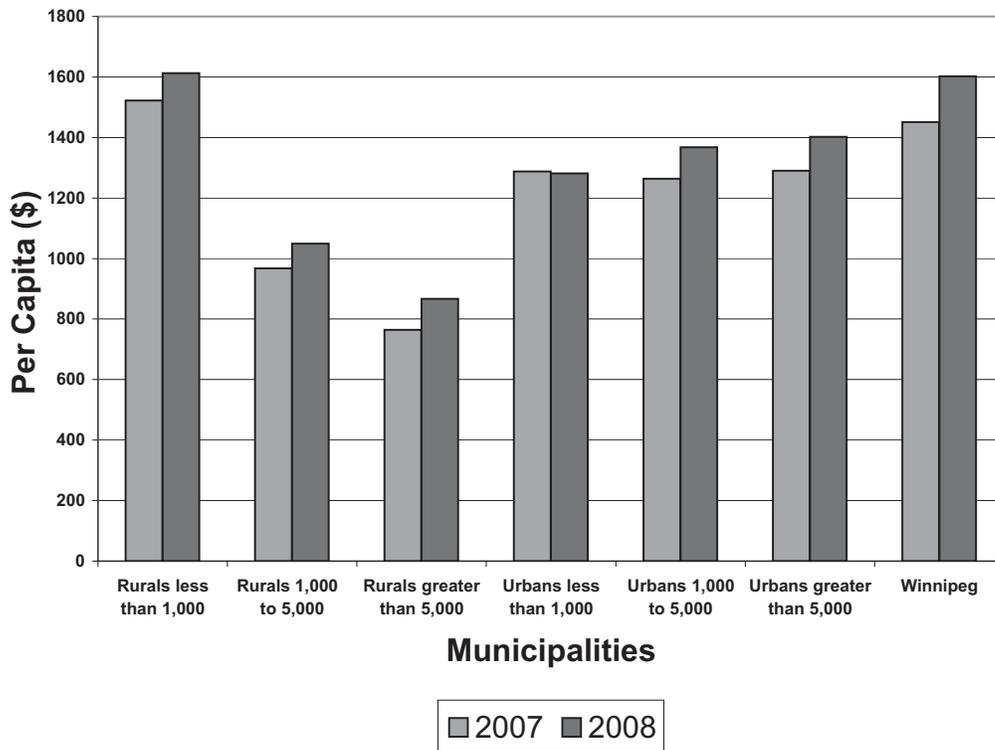


	Per Capita (\$)
General Government	156
Protection	354
Transportation	217
Recreation	181
Transfer to Own Funds	314
Debt Charges	55
Other	125
Total	1,402

2008 MUNICIPAL EXPENDITURES BY MAJOR FUNCTION

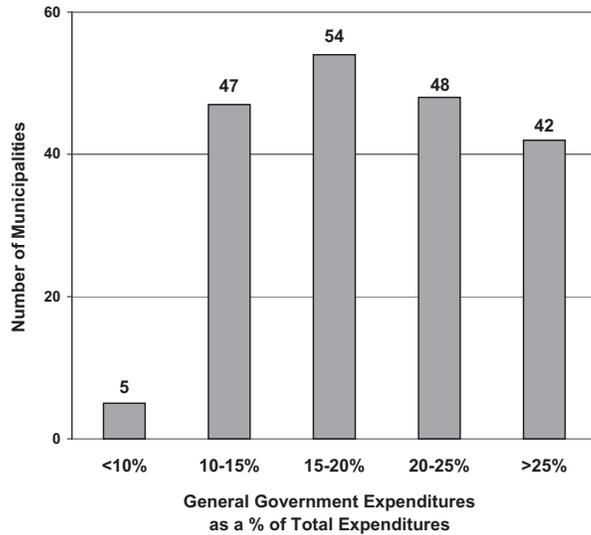


Comparative Total Expenditure Per Capita (\$)



MUNICIPAL EXPENDITURES ON GENERAL GOVERNMENT ADMINISTRATION

General Government Expenditures as a Percent of Total Expenditures - 2008
(Excluding the LGD of Mystery Lake and the City of Winnipeg)



Administrative costs comprise a large share of total expenditures in many municipalities.

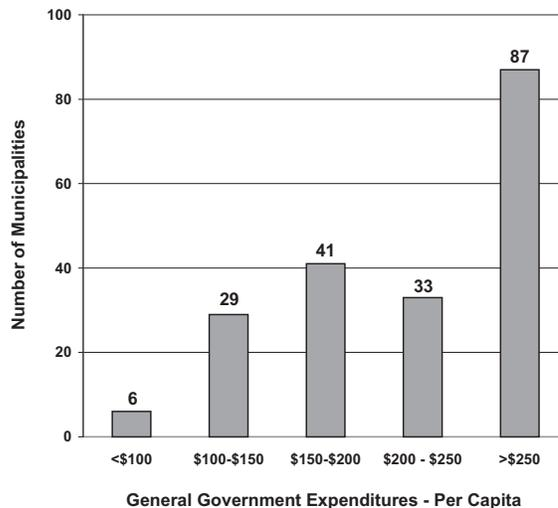
- 42 or 21% of municipalities spend more than 25% of their budget on administration.

Total Number of Municipalities with General Government Expenditures Ranging from Less than 10% to More than 25% of Total Expenditures

Municipalities	Total #	<10%	10-15%	15-20%	20-25%	>25%
Rural (all RM's)	116	2	29	35	35	15
Urban (Villages / Towns / Cities)	80	3	18	19	13	27
Total	196	5	47	54	48	42
% of Total	100%	3%	24%	28%	24%	21%

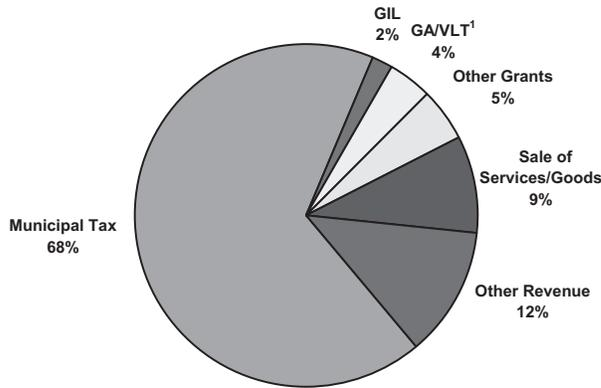
General Government Expenditures Per Capita

(Excluding the LGD of Mystery Lake and the City of Winnipeg)



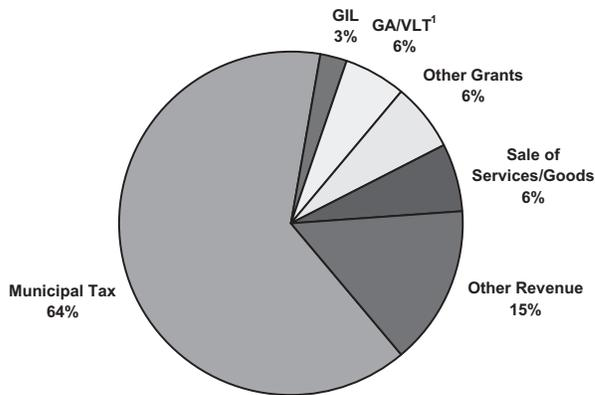
2008 MUNICIPAL REVENUES BY MAJOR SOURCE

Rural Municipalities Populations under 1,000



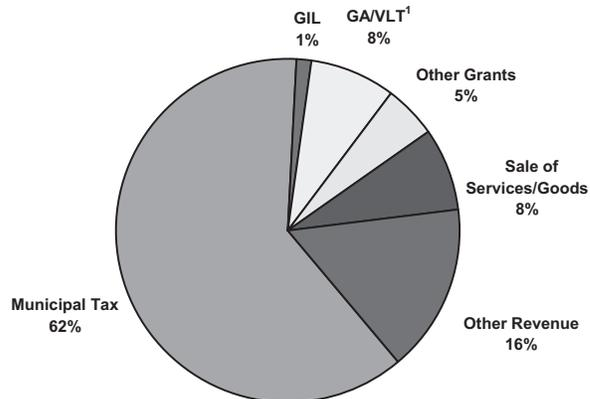
	Per Capita (\$)
Municipal Tax	1,138
Grant in Lieu (GIL)	30
GA/VLT¹	71
Other Grants (Prov./Fed.)	87
Sale of Services/Goods	157
Other Revenue	205
Total	1,688

Rural Municipalities Populations 1,000 - 5,000



	Per Capita (\$)
Municipal Tax	693
Grant in Lieu (GIL)	28
GA/VLT¹	63
Other Grants (Prov./Fed.)	68
Sale of Services/Goods	71
Other Revenue	162
Total	1,085

Rural Municipalities Populations over 5,000

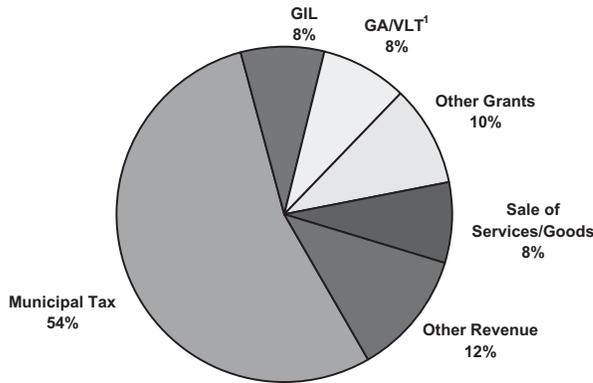


	Per Capita (\$)
Municipal Tax	539
Grant in Lieu (GIL)	13
GA/VLT¹	71
Other Grants (Prov./Fed.)	42
Sale of Services/Goods	69
Other Revenue	137
Total	871

¹Note: 2008 General Assistance (GA) payments were provided to all municipalities through a share of provincial income and fuel tax revenues from the Building Manitoba Fund.

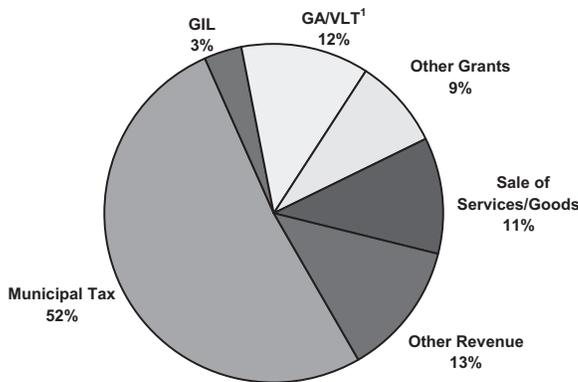
2008 MUNICIPAL REVENUES BY MAJOR SOURCE

**Urban Municipalities
Populations under 1,000**



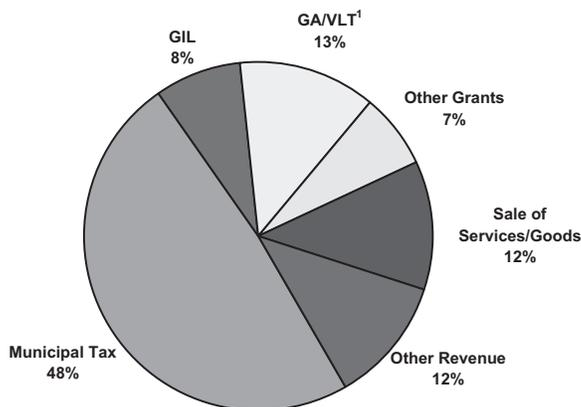
	Per Capita (\$)
Municipal Tax	709
Grant in Lieu (GIL)	104
GA/VLT ¹	108
Other Grants (Prov./Fed.)	127
Sale of Services/Goods	102
Other Revenue	157
Total	1,307

**Urban Municipalities
Populations 1,000 - 5,000**



	Per Capita (\$)
Municipal Tax	734
Grant in Lieu (GIL)	47
GA/VLT ¹	175
Other Grants (Prov./Fed.)	123
Sale of Services/Goods	158
Other Revenue	180
Total	1,417

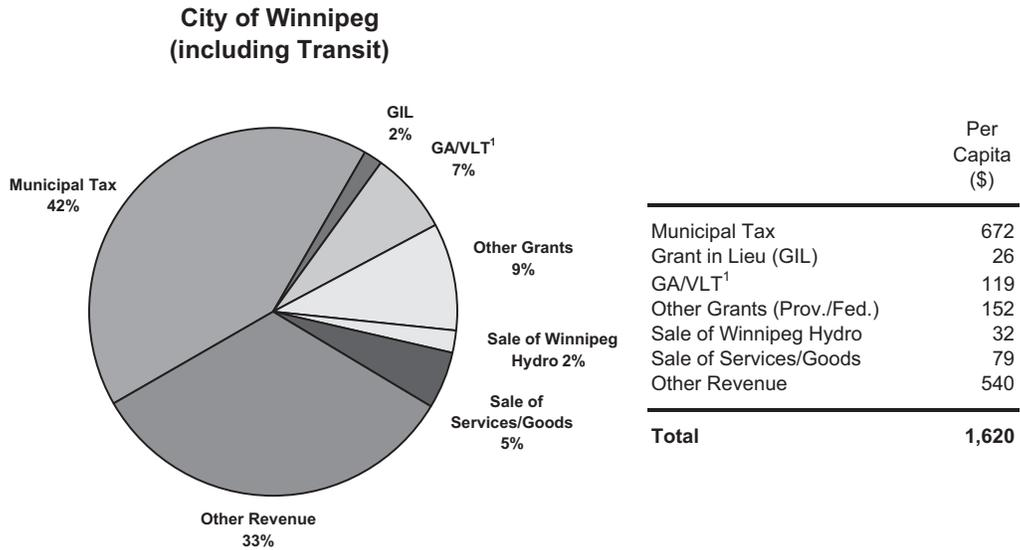
**Urban Municipalities
Populations over 5,000**



	Per Capita (\$)
Municipal Tax	683
Grant in Lieu (GIL)	114
GA/VLT ¹	181
Other Grants (Prov./Fed.)	97
Sale of Services/Goods	170
Other Revenue	163
Total	1,408

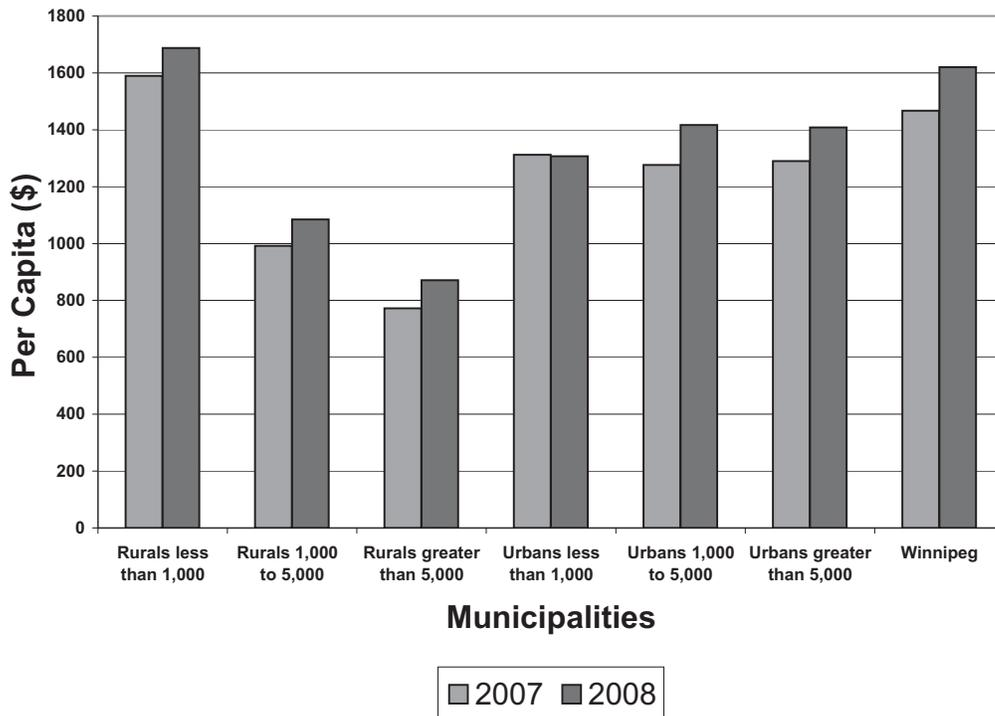
¹Note: 2008 General Assistance (GA) payments were provided to all municipalities through a share of provincial income and fuel tax revenues from the Building Manitoba Fund.

2008 MUNICIPAL REVENUES BY MAJOR SOURCE



¹Note: 2008 General Assistance (GA) payments were provided to all municipalities through a share of provincial income and fuel tax revenues from the Building Manitoba Fund.

Comparative Total Revenue Per Capita (\$)

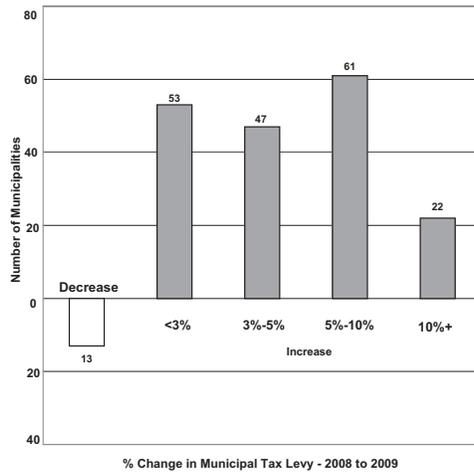


MUNICIPAL PROPERTY TAX CHANGES 2008-2009

Percentage Change in Municipal Taxes

Number of Municipalities

(Excludes City of Winnipeg, LGD of Mystery Lake)



2009 Municipal Taxes increased in 183 or 93% of municipalities.

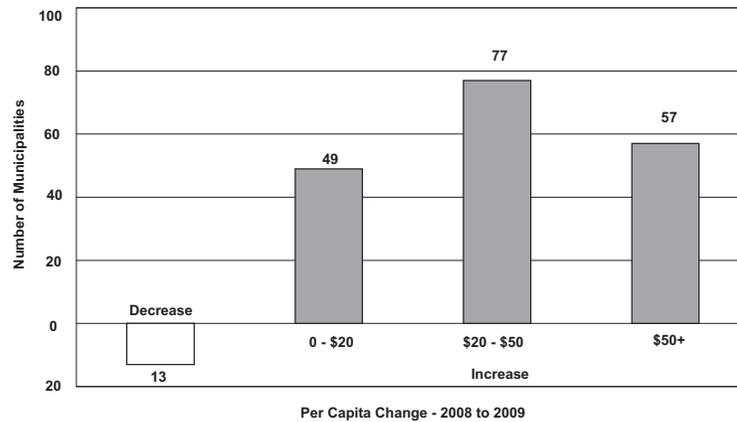
- 53 or 27% of municipalities had Municipal Tax increases of less than 3%.
- 108 or 55% of municipalities had Municipal Tax increases between 3% and 10%.
- 22 or 11% of municipalities had Municipal Tax increases over 10%.

13 or 7% of municipalities had Municipal Tax decreases.

Municipalities	Total #	Increase				
		Decrease	0 - 3%	3% - 5%	5%-10%	Increase 10%+
Rural (all RMs)	116	10	32	27	34	13
Urban (Villages / Towns / Cities)	80	3	21	20	27	9
Total	196	13	53	47	61	22
% of Total	100	7%	27%	24%	31%	11%

2009 Municipal Taxes - Per Capita Change

(Excludes City of Winnipeg, LGD of Mystery Lake)



2009 municipal taxes increased by more than \$20 per resident in 134 or 68% of municipalities.

Of the 134 municipalities, 57 or 29% had increases in 2009 municipal taxes of more than \$50 per resident.

For information on the property taxes of a specific municipality, please contact the municipal office

TOTAL TAXABLE ASSESSMENT*

	2007	2008	INCREASE (DECREASE)	
				%
Rural Municipalities:				
Populations under 1,000	1,360,495,810	1,376,293,910	15,798,100	1.2
Populations 1,000 - 5,000	3,985,343,420	4,064,452,440	79,109,020	2.0
Populations over 5,000	3,205,969,750	3,284,919,850	78,950,100	2.5
Urban Municipalities:				
Populations under 1,000	399,884,450	403,219,570	3,335,120	0.8
Populations 1,000 - 5,000	1,095,476,690	1,116,743,070	21,266,380	1.9
Populations over 5,000	2,936,499,130	3,026,718,790	90,219,660	3.1
Total Rural and Urban Municipalities	12,983,669,250	13,272,347,630	288,678,380	2.2
City of Winnipeg	15,475,150,864	15,713,709,719	238,558,855	1.5
TOTAL	28,458,820,114	28,986,057,349	527,237,235	1.9

* Excludes Business Assessment

TOTAL MUNICIPAL TAXES LEVIED (EXCLUDING EDUCATION)

	2007	2008	INCREASE (DECREASE)	
			\$	%
Rural Municipalities:				
Populations under 1,000	33,533,538	35,821,790	2,288,252	6.8
Populations 1,000 - 5,000	74,776,413	80,552,358	5,775,945	7.7
Populations over 5,000	49,226,715	52,315,310	3,088,595	6.3
Urban Municipalities:				
Populations under 1,000	20,383,471	21,251,593	868,122	4.3
Populations 1,000 - 5,000	34,951,933	37,415,009	2,463,076	7.0
Populations over 5,000	87,370,157	93,690,207	6,320,050	7.2
Total Rural and Urban Municipalities	300,242,227	321,046,267	20,804,040	6.9
City of Winnipeg	431,393,000	441,801,000	10,408,000	2.4
TOTAL	731,635,227	762,847,267	31,212,040	4.3

POPULATION AND ASSESSMENTS FOR THE YEAR 2008

#	Rural Municipalities	Type	Population 2006 Census ¹	Area ¹ (Square Kilometres)	Assessment						
					Land	Building	Personal Property	Subject to Grant	Total Taxable and Grant	Business	Exempt
Populations under 1,000											
1	Albert	RM	339	769.55	11,745,190	3,684,430	1,329,310	190,540	16,949,470	--	159,840
2	Archie	RM	577	677.68	8,000,260	20,791,270	--	826,860	29,822,890	--	303,370
3	Arthur	RM	440	765.77	19,539,610	9,298,340	3,312,740	319,210	32,469,900	--	103,650
4	Birtle	RM	666	849.13	14,755,690	8,163,800	330,470	338,940	23,588,900	--	321,860
5	Blanshard	RM	586	578.98	12,159,510	24,639,630	54,800	62,860	36,916,800	--	1,103,800
6	Brenda	RM	549	766.00	27,007,770	6,245,470	8,821,300	120,240	42,194,780	--	209,350
7	Cameron	RM	433	759.15	19,307,670	6,165,010	811,800	780,450	27,064,930	--	288,750
8	Clanwilliam	RM	494	354.01	6,659,450	9,441,230	--	356,860	16,457,540	--	196,560
9	Daly	RM	868	562.44	11,943,660	14,199,530	115,570	264,680	26,523,440	--	395,340
10	Edward	RM	621	769.14	14,624,170	5,769,660	7,376,470	178,860	27,949,160	--	1,170,060
11	Ellice	RM	423	572.74	5,744,770	5,991,640	106,600	3,073,520	14,916,530	--	94,990
12	Eriksdale	RM	911	784.76	4,469,350	9,744,190	--	795,380	15,008,920	--	2,188,550
13	Ethelbert	RM	383	1,134.50	4,930,330	3,950,840	--	1,328,090	10,209,260	--	3,566,870
14	Gilbert Plains	RM	834	1,048.14	20,198,570	11,092,480	137,610	1,363,360	32,792,020	--	155,000
15	Glenella	RM	517	497.14	7,334,090	4,986,150	--	263,410	12,583,650	--	901,850
16	Glenwood	RM	640	577.58	17,738,010	30,970,370	412,040	622,780	49,743,200	--	566,790
17	Grandview	RM	736	1,152.50	16,464,010	7,951,660	6,830	1,756,200	26,178,700	--	2,230,620
18	Hamiota	RM	437	572.38	13,066,610	26,660,740	379,410	53,320	40,160,080	560,800	57,710
19	Harrison	RM	812	476.73	10,580,660	13,734,040	--	266,610	24,581,310	--	808,070
20	Hillsburg	RM	484	656.76	5,753,160	5,623,100	--	561,270	11,937,530	--	776,990
21	Lakeview	RM	342	567.87	5,689,480	2,547,290	--	603,930	8,840,700	--	1,348,400
22	Langford	RM	787	561.95	14,018,030	13,470,680	77,480	744,460	28,310,650	--	664,940
23	Lansdowne	RM	750	766.29	13,767,880	7,915,380	--	237,290	21,920,550	--	630,970
24	Lawrence	RM	501	761.64	7,017,570	5,896,710	--	1,143,810	14,058,090	--	1,148,580
25	Louise	RM	819	932.67	32,886,430	11,066,780	--	213,910	44,167,120	--	886,860
26	McCreary	RM	476	522.69	8,763,050	5,595,340	--	446,140	14,804,530	--	249,710
27	Miniota	RM	904	832.75	15,652,970	38,191,260	219,770	519,050	54,583,050	--	1,631,790
28	Minto	RM	667	363.65	7,760,780	9,740,280	4,160	143,480	17,646,700	--	293,680
29	Morton	RM	718	1,089.88	27,501,360	16,298,660	2,076,720	1,869,230	47,745,970	1,339,000	840,480
30	Mossey River	RM	614	1,123.06	7,109,940	5,324,580	--	1,955,900	14,390,420	--	806,130
31	Mystery Lake	LGD	--	3,464.06	1,579,840	4,420,950	--	1,791,250	7,792,040	677,000	3,323,350
32	Ochre River	RM	929	535.59	10,386,210	15,172,580	--	799,340	26,358,130	--	1,181,070
33	Odanah	RM	540	380.25	7,255,760	14,127,310	57,720	471,760	21,912,550	--	220,770
34	Riverside	RM	809	577.34	15,783,510	11,001,700	--	258,970	27,044,180	--	978,980
35	Roblin	RM	964	716.15	12,455,840	10,071,310	--	134,630	22,661,780	--	603,920
36	Rosburn	RM	514	679.29	11,345,610	5,710,980	--	522,860	17,579,450	--	1,077,430
37	Russell	RM	487	567.83	11,304,370	16,068,070	761,550	786,550	28,920,540	1,857,300	454,510
38	St. Rose	RM	791	626.03	8,678,470	10,623,500	--	555,370	19,857,340	--	1,135,350
39	Saskatchewan	RM	593	563.73	11,517,040	23,688,760	--	107,560	35,313,360	--	239,330
40	Shellmouth-Boutton	RM	920	1,095.07	19,673,100	13,423,470	177,970	2,706,860	35,981,400	327,660	1,357,920
41	Shoal Lake	RM	555	568.18	10,391,900	11,652,420	432,580	336,980	22,813,880	1,071,100	996,420
42	Sifton	RM	796	768.11	13,578,650	22,440,860	3,036,460	1,512,900	40,568,870	--	441,740
43	Silver Creek	RM	483	525.46	10,266,730	6,688,800	--	88,900	17,044,430	--	363,550
44	South Cypress	RM	834	1,095.08	16,593,290	24,539,140	11,050	13,859,970	55,003,450	--	2,552,520
45	Strathclair	RM	840	539.96	10,694,490	11,030,460	128,640	366,590	22,220,180	--	2,125,980
46	Strathcona	RM	727	485.56	12,096,610	11,812,470	--	189,540	24,098,620	--	625,240
47	Victoria Beach	RM	388	20.28	34,230,000	37,604,040	--	171,550	72,005,590	--	3,143,410
48	Whitewater	RM	648	584.25	20,451,460	9,601,730	--	465,580	30,518,770	--	764,580
49	Winchester	RM	594	725.58	23,563,610	9,933,850	537,780	318,100	34,353,340	127,700	449,820
50	Woodthorpe	RM	890	817.84	17,506,550	10,224,330	1,833,500	362,940	29,927,220	--	772,050
Populations 1,000 - 5,000											
51	Alexander	RM	2,978	1,568.66	43,947,600	106,284,640	--	12,087,630	162,319,870	--	9,147,960
52	Alonsa	RM	1,446	2,977.50	9,055,350	9,631,070	78,650	11,472,540	20,237,610	--	2,495,470
53	Argyle	RM	1,073	770.44	19,757,980	16,713,970	--	65,170	36,537,120	--	1,653,670
54	Armstrong	RM	1,919	1,864.96	9,347,380	24,736,980	--	3,550,470	37,634,830	--	2,201,170
55	Bifrost	RM	2,972	1,642.58	30,626,090	47,252,500	287,560	1,774,530	79,940,680	--	4,954,370
56	Brokenhead	RM	3,940	750.54	25,200,470	76,442,650	796,970	1,455,280	103,895,370	--	4,346,170
57	Cartier	RM	3,162	553.42	40,443,740	76,061,730	412,690	1,018,780	117,936,940	--	6,926,470
58	Coldwell	RM	1,339	901.84	8,717,680	17,684,820	--	1,922,950	28,325,450	--	2,623,040
59	Cornwallis	RM	4,058	500.82	20,590,900	51,458,440	811,150	21,533,410	94,393,900	--	4,540,420
60	Dauphin	RM	2,328	1,516.10	30,544,870	37,530,800	71,830	2,539,250	70,686,750	--	2,421,560
61	De Salaberry	RM	3,349	670.29	30,904,050	67,356,790	736,140	501,440	99,498,420	--	9,824,520
62	Dufferin	RM	2,298	915.72	54,573,910	40,289,830	281,330	1,136,570	96,281,640	--	3,239,530
63	Elton	RM	1,285	571.85	20,058,470	38,294,800	575,900	3,799,030	62,728,200	--	3,285,060
64	Fisher	RM	1,944	1,481.35	15,411,950	26,045,200	--	3,055,260	44,512,410	--	3,959,790
65	Franklin	RM	1,768	953.34	28,007,500	36,894,360	225,680	852,510	65,980,050	--	4,212,030
66	Grahamdale	RM	1,416	2,384.62	9,453,170	14,371,340	3,634,670	5,146,390	32,605,570	--	4,814,150
67	Grey	RM	2,004	958.49	36,264,560	32,347,660	488,240	1,238,380	70,338,840	--	3,409,650
68	Headingley	RM	2,726	106.96	34,030,410	75,590,090	713,440	15,720,290	126,044,230	--	7,693,120
69	Kelsey	RM	2,453	867.64	11,280,690	28,465,400	50,510	4,634,670	44,431,720	613,300	4,020,910
70	Killamey-Turtle Mountain	M	3,299	925.13	38,830,910	66,345,080	989,960	1,484,400	107,650,350	--	10,259,860
71	La Broquerie	RM	3,659	578.20	17,013,280	74,882,390	2,212,030	1,078,530	95,186,230	--	5,284,910
72	Lac du Bonnet	RM	2,812	1,100.17	46,366,410	84,166,660	--	12,546,150	143,079,220	--	7,402,020
73	Lorne	RM	2,003	906.82	49,410,540	49,790,410	--	485,150	99,686,100	--	4,953,480
74	Minitonas	RM	1,109	1,197.67	22,782,820	25,761,640	216,060	844,670	57,605,190	--	1,648,830
75	Montcalm	RM	1,317	469.41	29,834,670	26,115,780	602,440	817,090	57,365,980	1,671,300	5,167,100
76	Morris	RM	2,662	1,041.15	52,279,030	55,968,100	578,440	290,590	109,116,160	--	5,390,950
77	Mountain	RM	1,336	2,607.69	11,796,240	9,427,840	--	3,636,570	24,860,650	213,700	6,499,190
78	North Cypress	RM	1,902	1,199.92	53,957,120	73,280,330	640,450	68,546,860	196,424,760	2,084,500	3,080,130
79	North Norfolk	RM	2,742	1,158.76	34,342,250	69,111,410	828,430	686,710	104,968,800	--	5,228,990
80	Oakland	RM	1,033	575.21	17,847,240	29,273,960	324,610	497,480	47,943,290	763,300	393,570
81	Park	RM	1,003	500.85	12,816,110	36,791,710	--	770,390	50,378,210	--	1,516,250
82	Pembina	RM	1,712	1,114.76	44,724,350	39,565,200	--	331,560	84,621,110	--	817,360
83	Piney	RM	1,755	2,433.77	7,583,530	30,159,860	16,900	1,955,62			

POPULATION AND ASSESSMENTS FOR THE YEAR 2008

#	Urban Municipalities	Type	Population 2006 Census ¹	Area ¹ (Square Kilometres)	Assessment						
					Land	Building	Personal Property	Subject to Grant	Total Taxable and Grant	Business	Exempt
Populations under 1,000											
118	Benito	V	370	0.92	158,060	3,704,780	57,270	279,320	4,199,430	--	1,776,350
119	Binscarth	V	395	1.52	537,650	4,593,480	121,290	214,910	5,467,330	--	902,530
120	Birtle	T	662	14.25	517,470	7,091,920	--	710,660	8,320,050	330,790	4,904,920
121	Bowsman	V	315	2.63	179,210	2,588,760	--	411,550	3,179,520	55,800	744,730
122	Cartwright	V	282	1.86	142,960	3,033,340	--	91,270	3,267,570	--	1,163,520
123	Churchill	T	923	53.96	1,626,720	12,958,500	202,290	8,299,550	23,087,060	--	11,887,000
124	Crystal City	V	400	2.84	298,580	4,924,830	--	122,200	5,345,610	--	2,785,950
125	Deloraine	T	977	2.25	2,094,710	11,740,260	225,160	422,860	14,482,990	--	5,412,840
126	Dunnottar	V	692	2.79	9,678,430	24,945,380	316,290	36,700	34,976,800	--	595,410
127	Elkhorn	V	461	2.73	308,800	3,568,370	129,030	358,930	4,365,130	--	2,430,030
128	Emerson	T	689	22.28	2,136,110	8,909,400	214,440	5,356,000	16,615,950	--	1,903,800
129	Erickson	T	456	1.30	471,000	5,228,110	--	388,390	6,087,500	244,600	2,737,870
130	Ethelbert	V	312	2.47	120,680	2,122,590	--	190,650	2,433,920	--	1,366,360
131	Gilbert Plains	T	760	2.66	687,450	9,591,200	234,070	266,610	10,779,330	--	2,976,720
132	Gladstone	T	802	2.43	1,734,840	9,307,040	149,960	394,130	11,585,970	--	4,761,080
133	Glenboro	V	633	2.68	1,205,510	7,458,380	--	222,830	8,886,720	--	2,828,150
134	Grand Rapids	T	336	85.95	138,490	1,626,660	--	7,595,620	9,360,770	139,100	254,637,100
135	Grandview	T	839	2.87	883,760	9,783,540	276,380	813,090	11,756,770	--	4,765,130
136	Gretna	T	574	2.79	535,430	4,969,080	103,290	408,670	6,016,470	--	6,414,220
137	Hamiota	T	823	3.38	630,200	11,231,710	294,450	319,610	12,475,970	--	3,804,030
138	Hartney	T	400	2.45	198,860	5,248,100	135,980	121,490	5,704,430	--	2,437,880
139	Leaf Rapids	T	539	1,272.87	255,260	1,508,290	--	777,930	2,541,480	--	2,275,610
140	Lynn Lake	T	714	910.23	187,190	1,721,710	--	336,980	2,245,880	--	2,292,690
141	MacGregor	T	921	2.13	1,559,050	11,410,990	211,970	335,670	13,517,680	--	4,412,000
142	Manitou	T	718	2.94	961,580	10,771,340	--	354,180	12,087,100	--	3,800,870
143	McCreary	V	487	1.70	563,470	5,590,010	--	464,960	6,618,440	--	2,862,360
144	Minitonas	T	497	2.01	334,130	4,962,410	39,720	292,060	5,628,320	--	1,666,670
145	Notre Dame de Lourdes	V	589	2.58	1,108,560	8,677,750	--	361,060	10,147,370	--	4,387,620
146	Oak Lake	T	363	2.73	346,760	3,385,320	--	351,320	4,083,400	--	1,039,840
147	Pilot Mound	T	630	2.70	350,310	7,038,210	--	272,390	7,660,910	--	1,868,560
148	Plum Coulee	T	770	2.48	1,872,760	8,388,680	171,340	213,300	10,647,080	--	2,605,930
149	Rapid City	T	416	5.38	267,780	3,920,550	--	131,630	4,319,960	--	799,270
150	Riverton	V	537	1.11	776,900	5,728,280	101,790	867,980	7,474,950	--	2,229,250
151	Rosburn	T	546	3.43	333,810	5,421,700	--	393,550	6,149,060	--	1,903,620
152	St. Claude	V	588	1.80	876,090	7,339,740	168,160	209,340	8,593,330	--	2,991,530
153	St. Lazare	V	265	2.91	240,600	2,968,300	81,710	337,450	3,628,060	--	1,274,640
154	St. Pierre-Jolys	V	839	2.60	1,775,690	14,243,700	194,090	809,640	17,023,120	--	7,722,830
155	Ste. Rose du Lac	T	995	2.53	2,031,300	14,273,890	--	1,126,000	17,431,190	--	4,821,360
156	Shoal Lake	T	680	2.58	1,377,340	10,572,540	74,880	500,220	12,524,980	--	3,945,840
157	Snow Lake	T	837	1,211.89	815,490	8,797,280	20,280	804,900	10,437,950	--	4,199,280
158	Somerses	V	432	2.45	684,290	5,518,330	--	126,850	6,329,470	--	2,314,300
159	Treherne	V	646	1.96	1,308,620	8,348,690	--	151,580	9,808,890	--	3,061,920
160	Waskada	V	199	0.77	68,890	1,890,080	29,580	49,290	2,037,840	--	863,250
161	Wawanesa	V	535	2.26	856,210	6,991,130	--	134,430	7,981,770	--	2,564,380
162	Winnipegosis	V	628	2.50	231,700	4,767,550	--	906,800	5,906,050	--	3,457,490
Populations 1,000 - 5,000											
163	Altona	T	3,709	9.39	14,017,990	72,586,620	1,004,330	1,526,990	89,135,930	3,619,900	17,750,250
164	Arborg	T	1,021	2.26	3,753,680	19,296,940	158,990	2,047,990	25,259,600	--	6,412,100
165	Beausejour	T	2,823	5.35	12,473,740	52,094,330	693,940	4,331,410	69,593,420	--	17,558,130
166	Boissevain	T	1,497	2.77	2,948,320	18,244,680	265,140	868,880	22,327,020	848,100	6,942,830
167	Carberry	T	1,502	4.79	3,598,430	21,960,710	421,920	800,710	26,781,770	--	5,820,710
168	Carman	T	2,781	4.12	9,754,700	51,806,260	750,490	1,879,220	64,190,670	--	12,911,070
169	Gillam	T	1,209	1,996.35	1,002,400	2,716,120	55,710	1,227,390	5,001,620	--	67,963,540
170	Lac du Bonnet	T	1,009	2.25	5,939,710	20,873,220	--	2,507,030	29,319,960	--	5,827,320
171	Melita	T	1,051	2.96	2,350,230	12,663,960	239,010	291,820	15,545,020	--	3,517,630
172	Minnedosa	T	2,474	15.26	6,085,430	41,478,550	854,890	1,782,930	50,201,800	--	10,403,830
173	Morris	T	1,643	6.10	4,652,700	30,965,530	882,640	1,371,950	37,872,820	--	9,160,790
174	Neepawa	T	3,298	17.57	13,142,010	56,265,500	927,940	1,801,970	72,137,420	--	12,505,450
175	Niverville	T	2,464	8.79	10,877,640	47,471,460	552,890	625,730	59,527,720	--	7,811,330
176	Pinawa	LGD	1,450	128.47	5,010,780	23,615,400	--	238,380	28,864,560	--	8,155,890
177	Powerview/Pine Falls	T	1,294	5.05	3,456,510	36,979,460	198,710	1,245,810	41,880,490	--	10,107,870
178	Rivers	T	1,193	7.97	1,947,860	14,692,710	315,580	643,550	17,599,700	--	3,416,590
179	Roblin	T	1,672	3.79	4,177,330	25,584,390	422,310	1,206,720	31,390,750	--	7,640,080
180	Russell	T	1,611	3.15	3,707,470	26,770,510	419,900	1,302,840	32,200,720	1,499,200	7,555,000
181	St. Anne	T	1,534	4.19	3,311,880	28,366,830	427,310	646,020	32,752,040	--	8,924,010
182	Souris	T	1,772	3.64	4,420,380	24,758,280	421,010	1,225,000	30,824,670	--	8,542,800
183	Stonewall	T	4,376	6.02	26,316,360	86,885,840	882,380	1,080,980	115,165,560	--	17,508,990
184	Swan River	T	3,859	6.78	16,267,340	73,218,260	518,120	4,946,360	94,950,080	4,567,900	29,976,760
185	Teulon	T	1,124	3.20	3,752,410	19,874,960	184,600	374,970	24,186,940	--	5,961,520
186	Virten	T	3,010	8.56	11,125,280	47,766,680	968,660	2,587,630	62,448,250	--	14,825,760
187	Winnipeg Beach	T	1,017	3.88	9,421,400	27,370,750	426,010	366,380	37,584,540	--	4,756,250
Populations over 5,000											
188	Brandon	C	41,511	76.89	240,740,220	820,740,050	11,035,280	68,713,170	1,141,228,720	--	150,703,450
189	Dauphin	C	7,906	12.65	27,625,240	115,249,850	2,031,910	10,609,110	155,516,110	--	34,114,870
190	Flin Flon	C	5,594	13.88	11,150,700	71,665,920	48,560	2,519,740	85,384,920	3,636,000	16,997,280
191	Morden	T	6,571	16.39	27,233,480	133,609,560	1,607,840	7,070,610	169,521,490	--	18,828,630
192	Portage la Prairie	C	12,728	24.67	46,849,060	199,736,030	3,361,160	22,354,880	272,301,130	--	35,998,440
193	Selkirk	C	9,515	24.87	42,111,780	157,278,500	2,392,920	26,688,990	228,472,190	10,121,900	41,978,170
194	Steinbach	C	11,066	25.57	78,822,930	283,272,670	2,697,890	4,935,000	369,728,490	21,751,000	60,159,850
195	The Pas	C	5,589	47.83	18,881,330	84,566,850	695,050	17,430,900	121,574,130	6,080,200	22,855,880
196	Thompson	C	13,446	17.18	21,799,180	183,095,770	1,073,420	7,949,300	213,917,670	7,554,600	39,769,480
197	Winkler	C	9,106	17.01	50,495,160	213,827,220	1,929,140	2,822,420	269,073,940	13,595,840	41,476,660
Total Urban Municipalities			199,897	6,203.15	792,689,760	3,466,215,270	42,419,070	245,357,330	4,546,681,430	74,044,930	1,165,428,940
198	Winnipeg	C	633,451	464.01	n/a ²	n/a ²	n/a ²	594,054,794	15,713,709,719	727,447,955	1,950,952,470

¹ 2006 Census of Canada - Statistics Canada

² Land/Building information is not available

Summary											
Rural Municipalities:											
Populations under 1,000			31,383	37,083.17	671,543,070	624,991,970	32,550,330	47,208,540	1,376,293,910	5,960,560	46,909,200
Populations 1,000 - 5,000			115,724	58,001.24	1,438,598,720	2,334,200,650	60,053,880	231,599,190	4,064,452,440	14,621,800	299,615,150
Populations over 5,000			101,095	9,755.18	907,525,970	2,283,096,420	27,380,320	66,917,140	3,284,919,850	20,521,650	247,804,800
Total Rural Municipalities			248,202	104,839.59	3,017,667,760	5,242,289,040	119,984,530	345,724,870	8,725,666,200	41,104,010	594,329,150
Urban Municipalities:											
Populations under 1,000			26,472	3,663.55	43,468,700	318,862,900	3,553,420	37,334,550	403,219,570	770,290	390,596,730
Populations 1,000 - 5,000			50,393	2,262.66							

TAX ASSETS AND TAX COLLECTIONS FOR THE YEAR 2008

#	Rural Municipalities	Type	Tax Assets					Tax Collections					
			Taxes On Roll	Tax Sale Certificates	Tax Titles	Agreements of Sale	Total Tax Assets Dec. 31/08	Current	Arrears	Total Tax Collections	Tax Sale Certificates	Land Sales	Total Collections
Populations under 1,000													
1	Albert	RM	160,567	--	3,163	--	163,730	907,077	88,254	995,331	--	--	995,331
2	Archie	RM	65,546	--	2,417	--	67,963	1,453,710	44,684	1,498,394	--	--	1,498,394
3	Arthur	RM	112,294	--	--	--	112,294	1,378,483	75,227	1,453,710	--	--	1,453,710
4	Birtle	RM	152,561	--	12,518	--	165,079	1,215,859	98,056	1,313,915	--	3,125	1,317,040
5	Blanshard	RM	80,219	--	10,568	--	90,787	1,951,778	84,012	2,035,790	--	--	2,035,790
6	Brenda	RM	66,233	--	17,936	--	84,169	1,913,182	26,871	1,940,053	--	--	1,940,053
7	Cameron	RM	161,148	417	2,328	--	163,893	1,127,397	117,571	1,244,968	--	--	1,244,968
8	Clanwilliam	RM	118,671	--	721	--	119,392	774,025	72,268	846,293	--	--	846,293
9	Daly	RM	298,421	--	235	--	298,656	1,153,747	110,763	1,264,510	--	--	1,264,510
10	Edward	RM	160,802	13	--	--	160,815	1,424,344	171,083	1,595,427	--	--	1,595,427
11	Ellice	RM	43,409	--	82	--	43,491	534,304	23,357	557,661	--	--	557,661
12	Eriksdale	RM	115,232	--	--	--	115,232	831,413	91,945	923,358	--	--	923,358
13	Ethelbert	RM	157,919	--	10,730	--	168,649	468,896	135,641	604,537	--	--	604,537
14	Gilbert Plains	RM	330,854	--	4,920	--	335,774	2,082,124	242,473	2,324,597	--	--	2,324,597
15	Glenella	RM	234,743	--	4,510	47	239,300	554,980	107,308	662,288	--	150	662,438
16	Glenwood	RM	79,393	--	1,272	--	80,665	2,115,575	59,984	2,175,559	--	--	2,175,559
17	Grandview	RM	201,755	--	2,422	--	204,177	1,628,159	186,236	1,814,395	--	--	1,814,395
18	Hamiota	RM	98,159	--	6,337	--	104,496	1,937,548	120,619	2,058,167	--	--	2,058,167
19	Harrison	RM	165,267	--	4,527	--	169,794	1,377,825	154,410	1,532,235	--	--	1,532,235
20	Hillsburg	RM	168,839	--	9,157	--	177,996	579,018	85,251	664,269	--	--	664,269
21	Lakeview	RM	160,393	--	38,066	--	198,459	461,675	95,656	557,331	--	--	557,331
22	Langford	RM	98,096	--	1,768	--	99,864	1,067,174	96,405	1,163,579	--	--	1,163,579
23	Lansdowne	RM	126,033	--	--	--	126,033	1,079,935	72,148	1,152,083	--	--	1,152,083
24	Lawrence	RM	120,080	--	21,561	--	141,641	822,247	86,161	908,408	--	--	908,408
25	Louise	RM	132,853	--	5,764	--	138,617	2,072,981	66,640	2,139,621	--	--	2,139,621
26	McCreary	RM	71,905	--	5,498	--	77,403	719,417	55,262	774,679	--	--	774,679
27	Mirniota	RM	155,434	--	4,349	--	159,783	2,355,475	104,458	2,459,933	--	--	2,459,933
28	Minto	RM	98,976	--	2,014	--	100,990	776,980	84,056	861,036	--	--	861,036
29	Morton	RM	61,675	--	504	--	62,179	2,107,622	135,977	2,243,599	--	--	2,243,599
30	Mossey River	RM	104,125	--	9,728	--	113,853	692,728	90,028	782,756	--	325	783,081
31	Mystery Lake	LDG	2,640	--	--	--	2,640	97,704	10,223	107,927	--	--	107,927
32	Ochre River	RM	94,289	--	8,411	--	102,700	1,294,630	85,981	1,380,611	--	--	1,380,611
33	Odanah	RM	46,405	--	934	--	47,339	1,000,742	47,648	1,048,390	--	--	1,048,390
34	Riverside	RM	53,012	--	3,217	--	56,229	1,212,584	42,278	1,254,862	--	--	1,254,862
35	Roblin	RM	91,251	--	6,499	--	97,750	1,159,512	76,732	1,236,244	--	142	1,236,386
36	Rosburn	RM	268,987	--	692	--	269,679	893,813	185,946	1,079,759	--	--	1,079,759
37	Russell	RM	225,333	--	1,842	--	227,175	1,368,756	70,529	1,439,285	--	--	1,439,285
38	St. Rose	RM	110,863	--	3,948	--	114,811	1,087,038	112,186	1,199,224	--	--	1,199,224
39	Saskatchewan	RM	70,355	93	5,084	--	75,532	1,578,360	57,727	1,636,087	--	--	1,636,087
40	Shellmouth-Boulton	RM	192,288	--	5,881	--	198,169	1,523,782	165,939	1,689,721	--	42	1,689,763
41	Shoal Lake	RM	187,611	--	21,747	--	209,358	1,245,353	146,091	1,391,444	--	1,052	1,392,496
42	Sifton	RM	152,099	--	9,372	--	161,471	1,858,134	112,829	1,970,963	--	9,000	1,979,963
43	Silver Creek	RM	93,900	--	12,211	--	106,111	875,553	104,552	980,105	--	--	980,105
44	South Cypress	RM	56,133	--	185	--	56,318	1,642,836	56,526	1,699,362	--	--	1,699,362
45	Strathclair	RM	189,197	--	11,578	--	200,775	1,184,087	118,088	1,302,175	--	--	1,302,175
46	Strathcona	RM	120,708	--	4,548	--	125,256	1,191,637	117,744	1,309,381	--	299	1,309,680
47	Victoria Beach	RM	160,025	--	1,989	--	162,014	2,731,108	159,956	2,891,064	--	--	2,891,064
48	Whitewater	RM	52,221	--	16,141	1,201	69,563	1,325,656	31,682	1,357,338	--	--	1,357,338
49	Winchester	RM	75,924	--	2,882	--	78,806	1,635,286	109,449	1,744,735	--	--	1,744,735
50	Woodworth	RM	147,755	--	4,120	--	151,875	1,292,268	130,637	1,422,905	--	6,000	1,428,905
Populations 1,000 - 5,000													
51	Alexander	RM	658,512	13,135	84,215	--	755,862	5,478,356	549,611	6,027,967	--	--	6,027,967
52	Alonsa	RM	209,138	--	83,684	--	292,822	860,049	160,314	1,020,363	--	--	1,020,363
53	Argyle	RM	137,313	--	11,007	--	148,320	1,878,545	173,940	2,052,485	--	--	2,052,485
54	Armstrong	RM	202,973	--	65,523	--	268,496	1,263,975	159,819	1,423,794	--	89,495	1,513,289
55	Bifrost	RM	198,940	--	25	--	198,965	3,102,901	142,407	3,245,308	--	--	3,245,308
56	Brokenhead	RM	604,449	--	7,271	--	611,720	4,895,933	382,562	5,278,495	--	--	5,278,495
57	Cartier	RM	307,432	5	2,350	--	309,787	4,650,635	171,168	4,821,803	--	--	4,821,803
58	Coldwell	RM	195,647	--	16,238	--	211,885	1,412,705	219,639	1,632,344	--	--	1,632,344
59	Cornwallis	RM	267,825	--	6,279	--	274,104	2,227,672	252,774	2,480,446	--	--	2,480,446
60	Dauphin	RM	386,151	--	13,868	--	400,019	3,762,325	278,278	4,040,603	--	--	4,040,603
61	De Salaberry	RM	219,387	--	12,518	--	231,905	4,330,078	212,102	4,542,180	--	--	4,542,180
62	Dufferin	RM	346,502	--	480	--	346,982	4,194,329	184,041	4,378,370	--	--	4,378,370
63	Elton	RM	58,633	--	693	--	59,326	2,155,341	70,113	2,225,454	--	--	2,225,454
64	Fisher	RM	303,502	--	56,033	8,899	368,434	1,835,986	243,240	2,079,226	--	9,900	2,089,126
65	Franklin	RM	260,456	--	27,493	300	288,249	3,370,750	213,329	3,584,079	--	--	3,584,079
66	Grahamdale	RM	136,141	--	72,209	--	208,350	1,355,040	106,927	1,461,967	--	28,795	1,490,762
67	Grey	RM	365,595	--	11,451	--	377,046	3,145,113	290,057	3,435,170	--	--	3,435,170
68	Headingley	RM	446,660	--	78	--	446,738	4,917,494	197,471	5,114,965	--	--	5,114,965
69	Kelsey	RM	529,381	--	11,538	--	540,919	1,999,077	331,257	2,330,334	--	--	2,330,334
70	Killamey-Turtle Mountain	M	253,644	--	39,215	--	292,859	5,053,745	316,881	5,370,626	--	29,695	5,400,321
71	La Broquerie	RM	453,241	--	--	--	453,241	4,244,651	502,239	4,746,890	--	--	4,746,890
72	Lac du Bonnet	RM	541,300	--	64	(4,250)	537,114	5,466,839	289,278	5,756,117	--	--	5,756,117
73	Lorne	RM	165,314	--	--	--	165,314	4,206,613	78,307	4,284,920	--	--	4,284,920
74	Miltonas	RM	226,463	--	3,413	--	229,876	2,309,832	209,210	2,519,042	--	--	2,519,042
75	Montcalm	RM	86,398	308	750	--	87,456	2,867,559	36,277	2,841,199	--	--	2,841,199
76	Morris	RM	298,847	--	14,644	--	313,491	5,023,192	328,772	5,351,964	--	--	5,351,964
77	Mountain	RM	285,662	--	130,283	11,590	427,536	1,054,132	173,230	1,227,362	--	22,063	1,249,425
78	North Cypress	RM	288,822	94	9,071	--	297,987	4,085,587	330,920	4,416,507	--	--	4,416,507
79	North Norfolk	RM	190,284	--	3,613	(23,609)	170,288	4,334,397	164,409	4,498,806	--	--	4,498,806
80	Oakland	RM	43,062	--	3,714	--	46,776	1,751,791	54,938	1,806,729	--	--	1,806,729
81	Park	RM	231,546	--	6,517	--	238,063	2,029,499	243,457	2,272,956	--	--	2,272,956
82	Pembina	RM											

TAX ASSETS AND TAX COLLECTIONS FOR THE YEAR 2008

#	Urban Municipalities	Type	Tax Assets					Tax Collections					
			Taxes On Roll	Tax Sale Certificates	Tax Titles	Agreements of Sale	Total Tax Assets Dec. 31/08	Current	Arrears	Total Tax Collections	Tax Sale Certificates	Land Sales	Total Collections
Populations under 1,000													
118	Benito	V	38,169	--	9,187	--	47,356	270,096	17,963	288,059	--	--	288,059
119	Binscarth	V	27,602	--	9,324	--	36,926	305,458	14,276	319,734	--	--	319,734
120	Birtle	T	161,182	--	89,256	--	250,438	708,359	67,642	776,001	--	--	776,001
121	Bowsman	V	38,214	--	23,621	--	61,835	175,641	25,129	200,770	--	--	200,770
122	Cartwright	V	14,518	--	5,090	--	19,608	315,293	11,625	326,918	--	--	326,918
123	Churchill	T	381,440	--	11,510	--	392,950	1,478,414	273,646	1,752,060	--	5,000	1,757,060
124	Crystal City	V	28,051	--	2,087	--	30,138	431,102	66,147	497,249	--	4,814	502,063
125	Deloraine	T	176,053	--	11,796	--	187,849	1,052,610	133,354	1,185,964	--	--	1,185,964
126	Dunnottar	V	62,674	2,730	2,837	--	68,241	1,596,806	76,031	1,672,837	--	--	1,672,837
127	Elkhorn	V	60,084	--	1,116	--	61,200	342,269	14,127	356,396	--	--	356,396
128	Emerson	T	98,704	--	15,146	--	113,850	752,183	60,846	813,029	--	3,500	816,529
129	Erickson	T	31,922	--	493	--	32,415	405,185	24,009	429,194	--	--	429,194
130	Ethelbert	V	47,015	--	19,017	--	66,032	157,845	31,420	189,265	--	--	189,265
131	Gilbert Plains	T	54,408	--	17,581	--	71,989	742,862	59,337	802,199	--	--	802,199
132	Gladstone	T	128,061	--	18,123	--	146,184	922,999	107,010	1,030,009	--	--	1,030,009
133	Glenboro	V	47,311	6,593	32,624	--	86,528	594,188	3,917	598,105	--	--	598,105
134	Grand Rapids	T	33,347	3,421	3,410	4,364	44,542	143,635	69,309	212,944	--	--	212,944
135	Grandview	T	73,292	--	18,918	--	92,210	791,346	48,836	840,182	--	--	840,182
136	Gretna	T	53,898	--	--	--	53,898	433,300	19,207	452,507	--	--	452,507
137	Hamiota	T	100,477	--	588	--	101,065	785,636	82,883	868,519	--	--	868,519
138	Hartney	T	64,230	547	13,261	--	78,038	349,293	22,436	371,729	--	--	371,729
139	Leaf Rapids	T	372,155	--	44,189	--	416,344	379,409	122,101	501,510	--	--	501,510
140	Lynn Lake	T	499,676	--	257,488	--	757,164	372,517	157,435	529,952	--	50,588	580,540
141	MacGregor	T	40,964	--	4,811	--	45,775	707,871	43,848	751,719	--	--	751,719
142	Manitou	T	77,692	--	1,479	--	79,171	809,131	20,143	829,274	--	--	829,274
143	McCreary	V	32,204	--	4,461	--	36,665	363,757	43,412	407,169	--	--	407,169
144	Minitonas	T	38,041	--	11,220	--	49,261	322,492	27,281	349,773	--	--	349,773
145	Notre Dame de Lourdes	V	13,199	--	381	--	13,580	608,519	21,769	630,288	--	--	630,288
146	Oak Lake	T	29,105	--	7,235	--	36,340	215,048	19,189	234,237	--	--	234,237
147	Pilot Mound	T	60,301	--	13,529	--	73,830	576,264	25,037	601,301	--	--	601,301
148	Plum Coulee	T	102,027	--	--	--	102,027	661,229	9,707	670,936	--	--	670,936
149	Rapid City	T	51,220	--	9,958	--	61,178	239,938	35,937	275,875	--	--	275,875
150	Riverton	V	73,876	--	7,550	--	81,426	385,872	106,270	492,142	--	--	492,142
151	Rosburn	T	68,197	--	4,266	--	72,463	462,546	36,616	499,162	--	--	499,162
152	St. Claude	V	30,980	--	13,441	--	44,421	554,533	35,992	590,525	--	--	590,525
153	St. Lazare	V	28,812	--	--	--	28,812	197,740	24,118	221,858	--	--	221,858
154	St. Pierre-Jolys	V	12,716	--	14,345	--	27,061	974,496	14,442	988,938	--	--	988,938
155	Ste. Rose du Lac	T	94,840	--	161	--	95,001	902,819	80,533	983,352	--	--	983,352
156	Shoal Lake	T	87,432	--	2,068	--	89,500	766,184	79,847	846,031	--	--	846,031
157	Snow Lake	T	142,313	--	40,692	--	183,005	903,338	217,256	1,120,594	--	--	1,120,594
158	Somerset	V	24,412	--	608	--	25,020	387,543	23,686	411,229	--	--	411,229
159	Treherne	T	10,324	--	--	--	10,324	607,880	37,091	644,971	--	--	644,971
160	Waskada	V	6,274	--	14,406	(400)	20,280	127,484	9,414	136,898	--	--	136,898
161	Wawanesa	V	8,658	--	7,469	--	16,127	348,453	10,326	358,779	--	--	358,779
162	Winnipegosis	V	93,100	--	18,520	--	111,620	431,598	54,522	486,120	--	--	486,120
Populations 1,000 - 5,000													
163	Altona	T	147,659	--	342	--	148,001	5,472,617	131,816	5,604,433	--	--	5,604,433
164	Arborg	T	81,792	--	6,260	--	88,052	1,143,704	155,590	1,299,294	--	--	1,299,294
165	Beausejour	T	171,439	--	2,271	--	173,710	3,476,134	167,331	3,643,465	--	6,002	3,649,467
166	Boissevain	T	95,787	--	--	--	95,787	1,466,607	62,318	1,528,925	--	--	1,528,925
167	Carberry	T	48,895	--	206	--	49,101	1,400,931	65,791	1,466,722	--	--	1,466,722
168	Carman	T	2,202	--	1,129	--	3,331	3,172,632	57,660	3,230,292	--	--	3,230,292
169	Gillam	T	41,866	23,313	4,739	--	69,918	266,493	76,183	342,676	--	--	342,676
170	Lac du Bonnet	T	48,647	--	--	--	48,647	1,524,274	51,310	1,575,584	--	--	1,575,584
171	Melita	T	167,772	711	31,290	--	199,773	1,098,427	103,807	1,202,234	--	--	1,202,234
172	Minnedosa	T	106,422	--	25,308	--	131,730	3,607,485	61,638	3,669,123	--	--	3,669,123
173	Morris	T	251,895	3,731	15,074	--	270,700	2,376,020	179,867	2,555,887	--	--	2,555,887
174	Neepawa	T	242,750	--	86,276	--	329,026	3,867,892	204,258	4,072,150	--	--	4,072,150
175	Niverville	T	387,864	--	2	--	387,866	3,129,487	263,872	3,393,359	--	--	3,393,359
176	Pinawa	LGD	15,787	--	--	--	15,787	2,040,958	9,636	2,050,594	--	--	2,050,594
177	Powerview/Pine Falls	T	103,485	--	--	--	103,485	2,343,805	115,272	2,459,077	--	--	2,459,077
178	Rivers	T	82,122	--	6,143	--	88,265	1,067,102	76,115	1,143,217	--	--	1,143,217
179	Roblin	T	237,305	--	--	--	237,305	2,014,480	176,367	2,190,847	--	--	2,190,847
180	Russell	T	87,729	--	10,931	--	98,660	1,853,687	119,656	1,973,343	--	2,342	1,975,685
181	Ste. Anne	T	84,990	--	11,619	--	96,609	1,768,559	114,787	1,883,346	--	--	1,883,346
182	Souris	T	125,027	--	25,668	--	150,695	1,707,483	160,836	1,868,319	--	--	1,868,319
183	Stonewall	T	303,437	--	2,209	--	305,646	4,216,357	204,192	4,420,549	--	--	4,420,549
184	Swan River	T	418,132	1,208	62,807	--	482,147	5,093,809	321,438	5,415,247	--	--	5,415,247
185	Teulon	T	180,840	--	--	--	180,840	1,168,323	180,248	1,318,571	--	--	1,318,571
186	Virdee	T	219,795	--	32,939	--	252,734	3,477,168	142,421	3,619,589	--	--	3,619,589
187	Winnipeg Beach	T	182,128	--	--	--	182,128	1,717,414	149,290	1,866,704	--	--	1,866,704
Populations over 5,000													
188	Brandon	C	2,139,632	--	--	--	2,139,632	52,946,072	1,979,888	54,925,960	--	--	54,925,960
189	Dauphin	C	336,714	--	77,869	--	414,583	9,659,170	311,004	9,970,174	--	--	9,970,174
190	Flin Flon	C	1,067,593	--	--	--	1,067,593	4,841,306	734,848	5,576,154	--	--	5,576,154
191	Morden	C	187,430	46	--	--	187,476	9,074,795	229,244	9,304,039	--	--	9,304,039
192	Portage la Prairie	C	480,907	--	158,732	--	639,639	13,466,593	924,873	14,391,466	--	--	14,391,466
193	Selkirk	C	738,040	--	52,105	(866)	789,279	11,445,488	540,319	11,985,807	--	45,123	12,030,930
194	Steinbach	C	486,144	--	--	--	486,144	17,338,907	310,834	17,649,741	--	--	17,649,741
195	The Pas	C	632,597	--	31,697	--	664,294	7,145,867	688,822	7,834,689	--	--	7,834,689
196	Thompson	C	679,622	--	10,818	--	690,440	15,254,327	409,141	15,663,468	--	--	15,663,468
197	Winkler	C	140,872	--	251	--	141,123	13,778,328	367,763	14,146,091	--	--	14,146,091
Total Urban Municipalities			14,444,488	42,300	1,439,947	3,098	15,929,833	240,483,882	12,303,557	252,787,439	--	117,369	252,904,808
198	Winnipeg	C	29,893,000	--	--	--	29,893,000	912,264,100	26,283,300	938,547,400</			

GENERAL OPERATING FUND BALANCE SHEET AS AT DECEMBER 31, 2008

#	Rural Municipalities	Type	Assets							Total
			Cash	Investments	Tax Assets	Due From		Accounts Receivable Net	Other Assets	
						Other Governments	Other Funds			
Populations under 1,000										
1	Albert	RM	539,353	--	163,730	14,876	--	601	33,149	751,709
2	Archie	RM	804,403	--	67,963	55,734	5,607	8,396	9,306	951,409
3	Arthur	RM	759,501	--	112,268	20,688	1,535	1,450	17,354	912,822
4	Bitlle	RM	1,025,789	--	165,078	--	--	7,259	37,963	1,235,779
5	Blanshard	RM	510,472	--	90,787	132,961	64,844	7,712	77,228	854,004
6	Brenda	RM	282,177	--	84,169	30,296	3,097	11,026	7,036	417,801
7	Cameron	RM	496,729	--	163,893	47,899	--	6,138	4,663	719,322
8	Cianwilliam	RM	409,241	3,187	119,392	36,074	--	9,614	9,049	586,557
9	Daly	RM	428,856	--	298,656	22,234	--	873	44,555	795,174
10	Edward	RM	255,684	464,138	160,815	19,861	13,253	4,275	12,144	930,170
11	Ellice	RM	750,181	1	43,491	26,318	--	2,470	2,263	824,724
12	Eriksdale	RM	511,548	--	115,232	67,708	--	1,487	20,466	716,441
13	Ethelbert	RM	730,370	--	168,649	11,493	--	21,096	81,477	1,013,085
14	Gilbert Plains	RM	1,269,473	--	335,774	25,991	21,079	--	160,759	1,813,076
15	Glenella	RM	74,256	--	239,300	21,431	1,263	14,583	18,089	368,922
16	Glenwood	RM	1,125,543	13,816	80,665	12,270	--	10,678	85,753	1,328,753
17	Grandview	RM	813,979	4,720	204,177	19,394	--	14,657	56,011	1,112,938
18	Hamiota	RM	581,434	20,097	104,496	88,293	--	80,849	177,731	1,052,900
19	Harrison	RM	1,030,558	274,330	169,794	31,665	83,815	9,006	25,257	1,624,425
20	Hillsburg	RM	464,988	--	177,996	35,331	--	15,425	13,797	707,537
21	Lakeview	RM	394,359	--	198,459	10,769	--	12,953	5,126	621,666
22	Langford	RM	978,942	37,488	99,864	25,214	19,792	11,316	6,051	1,178,667
23	Lansdowne	RM	755,443	--	126,033	19,219	--	19,983	67,803	988,481
24	Lawrence	RM	606,704	--	141,641	19,957	--	1,927	31,811	802,040
25	Louise	RM	1,229,754	--	138,617	34,572	--	10,623	32,073	1,445,639
26	McCreary	RM	533,165	--	77,403	10,097	--	32,624	8,642	662,131
27	Miniota	RM	1,299,156	--	159,783	34,612	--	28,767	94,628	1,616,946
28	Minto	RM	711,356	8,799	100,990	14,030	--	265	16,062	851,502
29	Morton	RM	455,144	--	62,179	69,928	--	68,626	137,827	793,704
30	Mossey River	RM	1,203,077	--	113,853	26,825	--	933	--	1,344,688
31	Mystery Lake	LGD	2,067,117	--	2,640	6,446	--	305,930	--	2,382,133
32	Ochre River	RM	573,813	--	102,700	15,131	--	37,367	25,388	754,399
33	Odanah	RM	839,105	--	47,339	15,547	--	7,809	24,685	934,485
34	Riverside	RM	880,142	7,936	56,229	11,559	37,646	3,807	111,961	1,109,280
35	Roblin	RM	565,954	--	97,750	25,252	--	5,655	3,960	698,571
36	Rosburn	RM	1,051,103	--	269,679	13,675	--	11,087	31,871	1,377,415
37	Russell	RM	619,949	66,038	227,175	21,324	--	15,815	47,703	998,004
38	Ste. Rose	RM	754,772	--	114,811	7,409	18,649	7,010	20,095	922,746
39	Saskatchewan	RM	889,402	--	75,532	26,899	--	128	26,462	1,018,423
40	Shellmouth-Boulton	RM	1,132,640	--	198,169	92,350	45,891	4,764	20,850	1,494,664
41	Shoal Lake	RM	754,985	25,120	209,358	62,278	1,768	59,150	18,296	1,130,955
42	Sifton	RM	1,403,574	--	161,471	20,107	--	59,894	15,302	1,660,348
43	Silver Creek	RM	374,072	--	106,111	40,668	124,457	--	38,334	683,642
44	South Cypress	RM	403,859	--	56,318	105,718	--	18,983	38,255	623,133
45	Strathclair	RM	1,069,140	65,743	200,775	9,653	--	143,690	45,922	1,534,923
46	Strathcona	RM	264,869	122,767	125,256	22,997	50,211	25,242	82,618	693,960
47	Victoria Beach	RM	696,842	--	162,014	42,555	--	2,752	163	904,326
48	Whitewater	RM	173,641	99,536	69,563	5,183	106,879	20,361	52,063	527,226
49	Winchester	RM	874,208	--	78,806	33,922	--	12,227	21,804	1,020,967
50	Woodworth	RM	1,033,788	10	151,875	14,268	--	158,162	79,160	1,437,263
Populations 1,000 - 5,000										
51	Alexander	RM	726,228	--	755,862	331,717	--	584,442	--	2,398,249
52	Alonsa	RM	886,915	--	292,822	74,990	--	51,701	33,138	1,339,566
53	Argyle	RM	609,199	198,746	148,320	28,858	--	7,714	49,407	1,042,044
54	Armstrong	RM	2,742,848	--	268,496	102,968	--	3,003	44,203	3,161,518
55	Bifrost	RM	784,775	29,397	198,965	211,481	--	30	144,504	1,389,152
56	Brokenhead	RM	861,007	--	611,720	49,208	223,566	4,504	305,935	2,055,940
57	Cartier	RM	1,411,422	--	309,787	56,597	314,209	46,650	17,303	2,155,968
58	Coldwell	RM	1,102,473	--	211,885	26,971	--	371	132,376	1,474,076
59	Cornwallis	RM	3,305,723	--	274,104	--	--	134,576	11,553	3,725,956
60	Dauphin	RM	2,373,762	--	400,019	172,376	--	14,464	87,568	3,048,189
61	De Salaberry	RM	1,166,311	38,879	231,905	85,223	632,453	89,461	11,000	2,255,232
62	Dufferin	RM	(759,818)	--	346,982	53,623	1,896,073	20,182	37,507	1,594,549
63	Elton	RM	583,631	20	59,326	24,433	339	20,629	43,254	731,632
64	Fisher	RM	1,340,931	16,488	368,434	182,908	7,044	25,311	33,372	1,974,488
65	Franklin	RM	172,263	--	288,249	55,736	343,595	16,063	72,441	948,347
66	Grahamdale	RM	1,402,301	--	208,350	93,666	--	756	--	1,705,073
67	Grey	RM	627,416	671,039	377,046	106,241	83,136	7,552	47,613	1,920,043
68	Headingley	RM	4,534,925	--	446,738	46,693	--	339,454	30,871	5,398,681
69	Kelsey	RM	2,266,941	24,515	540,919	136,685	--	18,801	8,912	2,996,773
70	Killamey-Turtle Mountain	M	1,818,318	--	292,859	112,274	11,189	568,784	133,739	2,937,163
71	La Broquerie	RM	746,834	--	453,241	38,497	--	68,451	63,803	1,370,826
72	Lac du Bonnet	RM	1,848,791	--	537,114	84,182	57,065	87,234	13,488	2,627,874
73	Lorne	RM	1,669,148	95,120	165,314	41,651	14,760	31,348	14,193	2,031,534
74	Minotons	RM	822,117	--	229,876	47,697	--	1,898	99,793	1,201,381
75	Montcalm	RM	627,747	76,286	67,456	124,504	72,932	379,917	19,332	1,388,174
76	Morris	RM	703,584	--	313,691	613,916	1,167,598	365,740	44,814	3,206,133
77	Mountain	RM	1,173,983	--	427,535	113,224	15,023	22,884	21,412	1,774,061
78	North Cypress	RM	2,330,766	--	297,987	121,099	--	64,693	--	2,814,545
79	North Norfolk	RM	2,341,796	--	170,288	70,542	--	191,238	20,349	2,794,213
80	Oakland	RM	614,956	351,000	46,776	43,898	--	12,964	94,256	1,163,850
81	Park	RM	1,338,672	--	238,063	142,220	5,859	33,628	24,413	1,782,855
82	Pembina	RM	1,555,002	--	321,325	56,422	336,725	4,689	41,426	2,315,589
83	Piney	RM	2,101,940	--	142,376	23,784	--	843	--	2,268,943
84	Pipestone	RM	2,343,697	3,602,586	310,073	24,970	1,212	474,743	192,101	6,949,382
85	Reynolds	RM	2,611,674	--	109,671	25,363	--	36,777	--	2,783,485
86	Rhineland	RM	3,205,229	75,170	172,093	50,202	--	10,687	84,694	3,598,075
87	Roland	RM	927,418	--	62,038	58,736	204,599	28,742	36,312	1,317,845
88	Rosedale	RM	1,378,662	--	392,797	20,418	--	4,238	86,244	1,882,599
89	Rosser	RM	2,597,769	--	164,663	57,916	450,087	132,830	32,203	3,435,368
90	St. Anne	RM	1,668,649	--	346,755	38,070	--	2,570	--	2,056,044
91	St. Francois Xavier	RM	884,857	228,520	66,199	23,529	--	17,456	10,670	1,231,231
92	St. Laurent	RM	431,077	--	194,040	41,057	--	4,810	37,870	708,854
93	Shell River	RM	548,417	--	280,859	45,338	--	82,250	35,511	992,375
94	Siglunes	RM	857,897	--	242,304	28,149	22,858	1,489	36,838	1,189,535
95	South Norfolk	RM	1,242,043	--	90,036	24,309	--	2,620	51,512	1,410,520
96	Stuartburn	RM	2,247,583	--	133,110	29,747	--	63,168	22,629	2,496,237
97	Swan River	RM	721,256	--	380,850	42,752	--	1,236	169,963	1,316,057
98	Thompson	RM	446,586	20,000	136,357	22,305	--	111,361	14,487	751,096
99	Victoria	RM	970,368	--	106,130	11,738	--	55,0		

GENERAL OPERATING FUND BALANCE SHEET AS AT DECEMBER 31, 2008

Bank Loan	Schools	Liabilities										Total	#
		Accounts Payable	Debt & Deferred Liability Levies	Due To		Other Liabilities	Total Current Liabilities	Allowance For Tax Assets	Funded Reserves	Nominal Surplus	Total		
				Other Governments	Other Funds								
--	58,748	24,861	--	4,168	--	--	87,777	48,611	311,746	303,575	751,709	1	
--	52,850	41,170	--	--	43,208	--	137,228	24,069	323,874	323,874	951,409	2	
--	61,258	18,831	--	6,468	--	--	86,557	44,279	319,300	462,686	912,822	3	
--	3,772	82,823	--	24	--	--	86,619	2,786	603,777	560,594	1,253,776	4	
--	66,178	66,243	--	31,479	--	2,886	166,786	89,434	261,927	365,857	884,004	5	
--	--	32,554	--	285	--	--	32,839	7,274	116,875	260,813	417,801	6	
--	52,191	16,997	--	12,920	--	--	82,108	286	196,304	440,624	719,322	7	
--	688	14,897	--	3,492	--	--	19,077	23,372	286,980	257,128	586,557	8	
59,441	(2,693)	13,643	--	--	8,180	--	78,571	8,596	506,393	201,614	795,174	9	
--	87,732	85,402	--	--	--	50	173,184	2,556	507,770	246,660	930,170	10	
--	8,008	34,867	--	2,304	--	--	45,179	11,425	352,482	415,638	824,724	11	
--	91,661	63,395	--	2,457	10,974	--	168,487	30,136	253,947	263,871	716,441	12	
--	62,207	30,902	--	--	--	--	93,109	14,277	599,658	306,041	1,013,085	13	
--	--	207,737	--	21,937	--	--	229,674	14,192	889,520	679,690	1,813,076	14	
--	84,129	9,051	--	--	--	--	93,180	14,543	47,964	213,235	368,922	15	
--	56,259	94,006	--	--	--	--	150,265	3,251	695,954	479,255	1,328,725	16	
--	2,842	60,714	--	28,851	--	--	92,407	18,866	617,914	383,751	1,112,938	17	
--	46,890	405	--	--	7,690	--	54,985	74,000	594,845	329,070	1,052,900	18	
--	105,297	57,675	--	--	21,868	39,748	224,588	6,330	569,582	823,925	1,624,425	19	
--	249,591	101,947	--	--	--	--	351,538	17,255	58,495	280,249	707,537	20	
--	60,000	3,629	--	270	11,697	--	75,596	65,985	217,185	262,900	621,666	21	
--	48,003	25,565	--	7,438	3,085	8,000	92,091	9,271	559,998	517,307	1,178,667	22	
--	--	47,543	--	252	3,670	--	75,336	63,279	355,940	493,926	988,481	23	
--	22,053	35,280	--	2,628	--	16,193	76,154	93,349	247,862	384,675	802,040	24	
--	58,366	24,993	--	10,331	--	37,327	131,017	47,294	688,948	578,380	1,445,639	25	
--	61,183	66,950	--	--	--	--	128,133	44,204	273,167	216,627	662,131	26	
--	106,169	64,113	--	990	--	--	258,289	53,530	881,926	423,201	1,616,946	27	
--	49,429	8,695	--	--	--	--	58,124	19,840	481,629	291,909	851,502	28	
--	--	15,322	--	46,142	--	13,533	74,997	40,303	366,256	312,148	793,704	29	
--	--	19,015	--	13,871	--	383	33,269	77,375	580,712	653,332	1,344,688	30	
--	--	394,396	--	--	96,832	33,758	524,986	--	472,828	1,384,319	2,382,133	31	
--	33,538	45,070	--	7,948	46,968	--	133,524	4,185	356,045	260,645	754,399	32	
--	25,560	8,747	--	--	3,767	--	38,074	21,963	416,392	458,056	934,485	33	
--	--	42,883	--	3,828	30,074	97,303	174,088	31,581	578,647	324,964	1,109,280	34	
--	68,456	5,668	--	710	--	20,266	95,100	3,328	394,248	205,895	698,571	35	
--	--	17,220	--	15,622	--	--	32,842	75,179	668,827	600,567	1,377,415	36	
--	74,279	39,426	--	--	--	--	113,705	7,604	230,026	646,669	998,004	37	
--	63,681	32,893	--	--	--	--	96,574	110,704	446,844	268,624	922,746	38	
--	48,342	39,873	--	4,857	--	--	93,072	23,631	560,795	340,925	1,018,423	39	
--	125,058	86,627	--	--	28,314	8,600	248,599	9,129	720,044	516,892	1,494,664	40	
--	--	63,478	--	29,228	23,180	66,582	182,468	96,970	488,394	363,123	1,130,955	41	
--	70,927	26,937	--	3,376	--	6,357	107,597	119,824	535,302	897,625	1,660,348	42	
--	8,786	5,177	--	14,481	--	--	28,444	28,341	240,398	386,459	683,642	43	
--	94,530	19,589	--	--	--	--	114,119	69,720	109,875	329,419	623,133	44	
--	59,127	52,218	--	--	39,662	--	151,007	27,142	770,226	586,548	1,534,923	45	
--	62,091	29,244	--	8,352	1,135	--	100,822	58,811	426,173	108,154	693,960	46	
--	66,034	42,920	--	27,286	176,277	--	312,517	47,644	313,376	230,789	904,326	47	
--	24,386	24,246	--	--	25,535	325	74,491	16,383	344,608	91,744	527,226	48	
--	43,188	21,655	--	45,344	4,318	477	114,982	42,597	547,229	316,159	1,020,967	49	
--	--	117,247	--	--	193,758	--	311,005	2,887	594,312	529,059	1,437,263	50	
230,233	--	187,360	--	94,962	43,402	--	555,957	42,961	961,146	838,185	2,398,249	51	
--	136,304	43,774	--	--	--	24,533	204,611	321,854	461,927	351,174	1,339,566	52	
--	86,225	63,753	--	17,671	8,557	41,756	217,962	33,393	352,633	438,056	1,042,044	53	
--	70,626	123,914	--	11,487	--	--	206,027	269,606	1,370,321	1,315,564	3,161,518	54	
--	87,731	12,709	--	85,826	151,916	--	338,182	44,582	709,214	277,174	1,369,152	55	
--	--	96,655	--	--	154,516	182,196	433,367	--	1,347,230	275,343	2,059,940	56	
--	122,391	47,056	--	84,397	--	96,805	350,649	149,494	1,126,137	529,688	2,155,968	57	
--	82,411	59,607	--	4,622	51,865	111,823	310,328	62,268	451,494	649,986	1,474,076	58	
--	76,953	554,163	--	7,903	--	--	639,019	34,626	1,081,159	1,971,152	3,725,956	59	
--	--	123,385	--	10,405	--	6,025	133,790	--	1,953,183	961,216	3,048,189	60	
65,771	139,100	229,014	--	52,586	6,025	--	492,496	6,150	1,094,789	661,797	2,255,232	61	
--	156,921	9,204	--	7,737	242,246	--	416,108	76,373	509,745	592,323	1,594,549	62	
--	37,295	19,787	--	15,459	22,996	27,624	123,161	8,593	189,138	410,740	731,632	63	
--	129,948	85,264	--	--	29,715	162,950	407,877	102,532	672,074	792,005	1,974,488	64	
--	131,903	105,891	--	--	35,569	--	273,363	(2,884)	291,450	386,418	948,347	65	
--	--	76,277	--	--	--	13,629	89,906	133,971	674,580	806,616	1,705,073	66	
--	142,654	93,941	--	--	3,718	37,384	277,697	30,338	992,588	619,420	1,920,403	67	
--	110,047	594,305	--	697,621	168,500	--	1,570,473	41,300	3,000,551	786,357	5,398,681	68	
50,651	113,596	24,076	--	87,806	17,017	8,721	301,867	29,231	2,294,356	371,319	2,996,773	69	
--	181,788	296,366	--	120,998	--	18,968	618,120	225,282	1,202,198	891,563	2,937,163	70	
--	99,746	226,908	--	83,484	12,254	11,623	434,015	21,640	695,635	219,536	1,370,826	71	
--	31,733	175,605	16,458	18,733	10,188	--	252,717	148,157	1,394,791	832,209	2,627,874	72	
--	101,879	53,407	--	--	38,398	66,070	253,754	35,647	1,053,786	682,347	2,031,534	73	
--	128,786	34,050	--	31,322	--	--	194,156	103,818	601,924	301,483	1,201,381	74	
--	55,378	326,428	--	29,478	93,628	--	504,912	15,692	482,869	384,701	1,388,174	75	
732,460	274,766	154,433	--	--	104,107	--	1,265,766	108,036	812,202	1,020,129	3,206,133	76	
--	132,677	22,776	--	--	275,626	2,740	433,819	9,304	517,786	813,152	1,774,061	77	
--	--	47,568	--	19,746	--	--	67,314	81,251	1,562,492	1,103,488	2,814,545	78	
--	304,440	173,007	--	--	339,383	--	816,830	36,220	1,277,515	663,648	2,794,213	79	
--	106,838	54,251	--	4,250	--	--	165,339	3,255	171,601	823,655	1,163,850	80	
--	71,925	257,236	--	68,689	--	42,100	439,950	131,397	709,163	502,345	1,782,855	81	
--	115,412	36,849	--	--	--	35,472	187,733	136,962	1,288,534	702,360	2,315,589	82	
47,327	77,199	55,219	--	28,912	--	--	208,657	30,510	483,775	1,546,001	2,268,943	83	
--	147,542	229,914	--	8,992	--	65,707	452,155	229,444	5,120,776	1,147,007	6,949,382	84	
--	68,306	35,297	--	--	--	--	103,603	113,831	907,052	1,658,999	2,783,485	85	
--	135,280	158,664	--	143,962	573,553	19,919	1,031,378	119,440	1,673,041	774,216	3,598,075	86	
--	6,954	123,205	--	5,455	1,172	--	136,786	25,965	445,890	709,204	1,317,845	87	
--	79,785	31,437	--	3,635	22,979	2,839	140,675	95,420	852,654	793,610	1,882,359	88	
--	--	129,316	--	20,131	--	--	149,447	89,881	2,144,142	1,051,898	3,435,368	89	
--	168,706	153,834	--	--	--	--	322,540	72,619	1,027,463	633,422	2,056,044	90	
--	31,183	311,380	--	3,153	--	36,994	382,710	31,411	420,358	396,752	1,231,231	91	
--	109,720	44,467	--	--	--	--	154,187	43,418	288,119	243,130	708,854	92	
--	115,667	238,909	--	--	--	--	354,576	54,672	277,052	306,075	992,375	93	
--	94,950	15,252	--	--	--	83,311	193,513	40,805	621,116	334,101	1,189,535	94	
--	--	3,484	--	18	22,418	6,022	31,94						

GENERAL OPERATING FUND BALANCE SHEET AS AT DECEMBER 31, 2008

#	Urban Municipalities	Type	Assets							Total
			Cash	Investments	Tax Assets	Due From		Accounts Receivable Net	Other Assets	
						Other Governments	Other Funds			
Populations under 1,000										
118	Benito	V	272,464	176,233	47,356	38,629	--	3,563	33,329	571,574
119	Binscarth	V	438,827	--	36,926	3,939	--	--	6,233	485,925
120	Birtle	T	253,670	--	250,438	63,669	6,168	8,068	--	582,013
121	Bowsman	V	178,735	--	61,835	11,963	--	10,227	3,623	266,383
122	Cartwright	V	244,548	--	19,608	88,235	--	2,083	2,040	356,514
123	Churchill	T	2,166,466	5,533,000	392,950	813,588	--	266,300	19,513	9,191,817
124	Crystal City	V	253,415	--	30,138	18,177	--	5,257	2,755	309,742
125	Deloraine	T	533,502	--	187,849	76,010	100,841	16,934	9,260	924,396
126	Dunnottar	V	514,346	--	68,241	59,913	--	3,059	--	645,559
127	Elkhorn	V	282,483	--	61,200	22,624	26,750	--	2,366	395,423
128	Emerson	T	928,315	--	113,850	22,433	--	10,295	11,787	1,086,680
129	Erickson	T	351,521	--	32,415	2,051	17,043	52,034	2,685	457,749
130	Ethelbert	V	94,137	--	66,032	5,728	--	4,670	3,877	174,444
131	Gilbert Plains	T	252,214	--	71,989	57,379	37,949	3,559	5,898	428,988
132	Gladstone	T	685,303	--	146,184	32,527	206,000	37,486	4,835	1,112,335
133	Glenboro	V	96,941	--	86,528	11,723	46,763	40,445	2,680	285,080
134	Grand Rapids	T	818,917	--	44,542	193,861	305,421	104,409	8,468	1,475,618
135	Grandview	T	822,028	195,843	92,210	38,184	--	8,181	15,591	1,172,037
136	Gretna	T	274,026	13,072	53,898	20,094	--	41	2,332	363,463
137	Hamiota	T	930,901	12,159	101,065	79,912	--	19,406	126,780	1,270,223
138	Hartney	T	151,349	--	78,038	39,025	70,691	29,711	--	368,814
139	Leaf Rapids	T	398,011	--	416,344	22,532	52,755	52,488	294,159	1,236,289
140	Lynn Lake	T	273,076	736,275	757,164	9,194	648,407	387,216	40,480	2,851,812
141	MacGregor	T	581,814	--	45,775	20,673	25,961	40	6,730	680,993
142	Manitou	T	313,136	--	79,171	21,536	16,000	19,051	13,188	462,082
143	McCreary	V	463,265	--	36,665	21,955	--	2,086	6,158	530,129
144	Minitonas	T	157,209	--	49,261	26,794	3,739	3,020	5,631	245,654
145	Notre Dame de Lourdes	V	114,807	--	13,580	12,677	24,922	362	3,739	170,087
146	Oak Lake	T	353,093	5	36,340	3,958	1,140	432	3,062	398,030
147	Pilot Mound	T	594,882	--	73,830	6,731	--	85,199	--	760,642
148	Plum Coulee	T	382,776	888	102,027	59,715	9,467	132,809	10,514	698,196
149	Rapid City	T	567,865	30,831	61,178	5,966	2,400	1,777	4,776	674,793
150	Riverton	V	262,314	--	81,426	13,182	--	4,087	12,425	373,434
151	Rosburn	T	416,768	--	72,463	6,008	71,566	28,060	14,756	609,621
152	St. Claude	V	603,203	--	44,421	44,327	--	4,055	3,571	699,577
153	St. Lazare	V	178,936	1	28,812	4,688	54,801	1,603	2,067	270,908
154	St. Pierre-Jolys	V	376,980	--	27,061	22,070	75,179	610	7,555	509,455
155	Ste. Rose du Lac	T	654,921	--	95,001	16,585	--	47,864	16,218	830,589
156	Shoal Lake	T	1,084,483	--	89,500	25,779	780	5,508	1,206,050	
157	Snow Lake	T	722,645	237,491	183,005	173	173,899	169,129	23,042	1,509,384
158	Somerset	V	245,428	--	25,020	7,431	6,956	887	9,158	294,880
159	Treherne	T	859,550	50,245	10,324	36,095	2,677	5,075	11,481	975,447
160	Waskada	V	156,549	--	20,280	5,808	--	--	3,634	186,271
161	Wawanesa	V	289,729	--	16,127	14,173	--	--	3,321	323,350
162	Winnipegosis	V	1,462,067	--	111,620	52,691	--	1,319,514	5,767	2,951,659
Populations 1,000 - 5,000										
163	Altona	T	1,526,209	24,247	148,001	432,672	1,435,214	93,299	37,491	3,697,133
164	Arborg	T	416,150	--	88,052	63,675	215,313	23,796	33,166	840,152
165	Beausejour	T	2,432,373	23,673	173,710	98,158	51,318	174,202	38,510	2,991,944
166	Boissevain	T	216,693	--	95,787	81,469	369,619	49,537	32,685	845,790
167	Carberry	T	1,033,433	--	49,101	19,936	--	2,584	8,883	1,113,937
168	Carman	T	415,617	--	3,331	69,238	502,690	6,877	38,195	1,035,948
169	Gillam	T	693,015	--	69,918	1,138,888	32,699	58,034	52,539	2,045,093
170	Lac du Bonnet	T	914,601	6,000	48,647	48,294	--	11,772	--	1,029,314
171	Melita	T	925,246	211,702	199,773	13,935	--	48,999	4,820	1,404,475
172	Minnedosa	T	1,402,672	--	131,730	82,634	642,715	45,185	--	2,304,936
173	Morris	T	838,009	--	270,700	309,406	95,782	77,391	51,562	1,642,850
174	Neepawa	T	4,702,151	195,977	329,026	97,321	276,086	190,087	18,135	5,808,783
175	Niverville	T	1,806,899	--	387,866	62,369	31,716	186,408	16,268	2,491,526
176	Pinawa	LGD	1,097,673	--	15,787	54,899	--	394,469	30,209	1,593,037
177	Powerview/Pine Falls	T	555,253	--	103,485	109,668	289,756	15,762	725	1,074,649
178	Rivers	T	792,857	50,000	88,265	49,786	--	4,906	1,670	987,484
179	Roblin	T	1,640,729	--	237,305	21,091	96,286	153,766	26,162	2,175,339
180	Russell	T	719,763	179,642	98,660	141,747	50,108	119,287	134,096	1,443,303
181	Ste. Anne	T	364,522	2,645	96,609	57,875	60,418	108,782	6,190	697,041
182	Souris	T	1,213,500	--	150,895	77,208	4,755	67,660	16,475	1,530,293
183	Stonewall	T	4,354,580	--	305,646	36,370	276,793	231,257	20,831	5,225,477
184	Swan River	T	4,963,459	18,205	482,147	56,090	--	93,067	140,067	5,753,035
185	Teulon	T	776,214	--	180,840	41,394	--	12,197	5,139	1,015,784
186	Virdee	T	3,037,048	1,642,075	252,734	118,103	3,289,009	572,996	31,161	8,943,126
187	Winnipeg Beach	T	852,423	--	182,128	30,800	--	11,434	22,315	1,099,100
Populations over 5,000										
188	Brandon	C	5,185,597	23,708,015	2,139,632	1,559,575	3,255,517	2,624,600	2,042,127	40,515,063
189	Dauphin	C	4,286,132	23,619	414,583	282,627	2,872,117	117,948	142,571	8,139,597
190	Flin Flon	C	2,652,183	--	1,067,593	--	1,133,363	1,257,606	661,374	6,772,119
191	Morden	T	266,576	--	187,476	179,180	4,601,081	311,437	25,761	5,571,511
192	Portage la Prairie	C	7,862,961	449,400	639,639	1,803,504	4,023,796	777,224	165,786	15,722,310
193	Selkirk	C	11,772,357	--	789,279	148,182	314,667	302,596	58,932	13,386,013
194	Steinbach	C	7,573,470	746,171	486,144	202,186	70,845	425,185	69,460	9,573,461
195	The Pas	T	3,625,771	--	664,294	301,924	1,991,866	349,742	307,669	7,241,266
196	Thompson	C	8,480,020	783,636	690,440	2,100,183	--	1,431,048	569,958	14,055,285
197	Winkler	C	2,263,555	81,114	141,123	132,146	6,193,073	232,897	1,725,690	10,769,598
Total Urban Municipalities			113,717,326	35,132,164	15,929,833	12,182,938	34,164,877	13,475,129	7,307,614	231,909,881
198	Winnipeg	C	617,144,000	457,084,000	29,893,000	16,130,000	20,165,000	62,052,000	50,044,000	1,252,512,000

Summary

Rural Municipalities:										
	Populations under 1,000		37,454,610	1,213,726	6,798,745	1,596,467	599,786	1,315,445	1,999,065	50,977,844
	Populations 1,000 - 5,000		76,874,419	5,546,364	15,290,572	4,465,636	8,382,620	4,310,458	2,971,713	117,841,782
	Populations over 5,000		45,976,721	3,033,220	8,634,760	3,406,235	10,111,333	4,301,141	2,103,499	77,566,909
	Total Rural Municipalities		160,305,750	9,793,310	30,724,077	9,468,338	19,093,739	9,927,044	7,074,277	246,386,535
Urban Municipalities:										
	Populations under 1,000		22,057,615	6,986,043	4,519,687	2,160,405	1,988,275	2,891,092	770,992	41,374,109
	Populations 1,000 - 5,000		37,691,089	2,354,166	4,189,943	3,313,026	7,720,277	2,753,754	767,294	58,789,549
	Populations over 5,000		53,968,622	25,791,955	7,220,203	6,709,507	24,456,325	7,830,283	5,769,328	131,746,223
	Total Urban Municipalities		113,717,326	35,132,164	15,929,833	12,182,938	34,164,877	13,475,129	7,307,614	231,909,881
	Sub-total		274,023,076	44,925,474	46,653,910	21,651,276	53,258,616	23,402,173	14,381,891	478,296,416
	City of Winnipeg		617,144,000	457,084,000	29,893,000	16,130,				

GENERAL OPERATING FUND BALANCE SHEET AS AT DECEMBER 31, 2008

Bank Loan	Schools	Accounts Payable	Debtenture & Deferred Liability Levies	Due to		Other Liabilities	Total Current Liabilities	Allowance For Tax Assets	Funded Reserves	Nominal Surplus	Total	#
				Other Governments	Other Funds							
--	21,162	17,658	--	4,092	84,811	--	127,723	1,092	313,892	128,867	571,574	118
--	13,213	--	--	--	5,289	--	18,502	4,468	234,394	228,561	485,925	119
124,775	9,725	109,579	--	11,859	1,400	--	257,338	8,874	208,742	107,059	582,013	120
--	--	4,353	--	215	6,743	50	11,361	22,568	115,299	117,155	266,383	121
--	10,051	101,992	--	16,179	387	--	128,609	1,808	147,397	78,700	356,514	122
--	783,430	279,097	--	2,650	15,907	33,319	1,114,403	381,440	5,700,772	1,995,202	9,191,817	123
--	3,462	83,667	--	3,664	1,375	--	92,168	3,769	127,944	86,311	309,742	124
--	--	112,548	--	17,743	--	--	130,291	45,998	434,617	313,490	924,396	125
--	--	32,662	--	3,914	--	27,827	64,403	2,692	175,568	402,896	645,559	126
--	10,597	6,881	--	4,202	11,166	4,785	37,631	14,098	113,621	230,073	396,423	127
--	54,645	35,227	--	--	74,643	--	164,515	145,755	480,237	296,173	1,086,680	128
--	1,585	41,535	--	13,492	--	--	56,612	--	229,745	171,392	457,749	129
--	--	3,626	--	692	545	--	4,863	3,533	39,186	126,862	174,444	130
--	--	17,100	--	--	--	--	17,100	16,282	206,000	189,606	428,988	131
--	--	130,021	2,000	--	21,208	--	153,229	19,388	583,286	356,432	1,112,335	132
52,234	19,221	32,189	--	--	287	--	103,931	(325)	96,941	84,533	285,080	133
--	332,154	230,291	--	--	82,819	382,643	1,027,907	32,947	46,582	368,182	1,475,618	134
--	20,535	23,514	--	44,649	74,885	--	163,583	3,613	811,321	193,520	1,172,037	135
--	5,936	22,402	--	16,512	28,983	--	73,833	21,021	45,129	223,480	363,463	136
--	16,036	64,077	--	8,471	348,218	--	436,802	39,828	654,024	139,569	1,270,223	137
--	3,073	8,318	--	16,471	11,356	--	39,218	70	156,117	173,409	368,814	138
375,547	13,795	105,472	--	13,274	36,651	--	544,739	--	363,709	327,841	1,236,289	139
--	--	40,889	--	--	76,905	5,000	122,794	12,887	1,064,872	1,651,259	2,851,812	140
--	38,060	18,509	--	--	50,787	--	107,356	69	400,168	173,400	680,993	141
--	--	10,348	--	--	6,561	--	16,909	1,925	257,290	185,958	462,082	142
--	12,697	37,975	--	2,790	171	--	53,633	40,078	269,897	166,521	530,129	143
--	5,453	18,527	--	10,803	--	--	34,783	245	120,794	89,832	245,654	144
--	30,051	63,466	--	--	6,500	270	100,287	12,189	68,855	(11,244)	170,087	145
--	4,066	11,502	--	9,944	--	--	25,512	29,867	98,322	244,329	398,030	146
--	--	40,252	--	4,916	20	--	45,188	6,460	495,608	213,386	760,642	147
--	2,305	146,227	--	5,704	191,596	--	345,832	21,989	121,936	208,439	698,196	148
--	--	8,112	--	--	10,605	--	18,717	47,204	448,328	160,544	674,793	149
--	--	6,005	--	--	77,327	--	83,332	25,172	140,166	124,764	373,434	150
--	11,933	32,680	--	7,206	--	--	51,819	4,375	362,365	191,062	609,621	151
--	25,720	30,562	--	--	56,045	--	112,327	22,462	278,820	285,968	699,572	152
--	4,977	12,326	--	15,313	--	--	32,616	884	80,031	157,377	270,908	153
--	25,348	4,999	--	--	31,194	--	61,541	13,594	217,551	216,769	509,455	154
--	82,287	17,000	--	335	79,616	--	179,238	14,339	391,316	245,696	830,589	155
--	17,862	29,094	406	46,615	23,311	--	117,288	63,054	480,083	545,625	1,206,050	156
--	186,490	222,885	--	--	--	--	409,375	29,713	496,807	573,489	1,509,384	157
--	--	1,850	--	--	--	--	1,850	30,110	162,743	100,177	294,880	158
--	--	6,926	--	--	49,190	--	56,116	26,020	463,050	430,261	975,447	159
--	--	39,853	--	--	18,886	--	58,739	846	72,594	54,092	186,271	160
--	2,135	5,901	--	--	18,035	7,200	33,271	8,541	54,642	226,896	323,350	161
--	3,627	32,272	--	--	57,287	--	93,186	5,459	2,511,390	341,624	2,951,659	162
--	231,791	486,851	--	8,980	1,487,041	79,030	2,293,693	77,055	1,256,326	70,059	3,697,133	163
--	10,929	115,744	--	77,491	67,041	--	271,205	25,372	424,691	118,884	840,152	164
--	--	170,960	--	16,311	613,192	--	800,463	31,003	1,602,786	557,692	2,991,944	165
360,758	--	13,739	--	38,392	--	--	412,889	24,013	182,282	226,606	845,790	166
--	--	39,592	--	22,924	268,218	--	330,734	37,314	413,200	332,689	1,113,937	167
--	3,650	105,376	--	92,329	--	--	201,355	20,299	546,538	267,756	1,035,948	168
--	--	949,245	--	--	255,114	413,028	1,617,387	1,187	180,160	246,359	2,045,093	169
--	--	115,050	--	49,898	278,509	--	443,457	1,365	356,882	227,610	1,029,314	170
--	19,113	26,768	--	6,147	194,554	--	246,582	6,493	841,033	310,367	1,404,475	171
--	152,601	25,604	--	87,275	--	--	265,480	116,304	1,353,052	570,100	2,304,936	172
35,386	--	190,093	--	38,870	60	--	264,409	50,932	921,156	406,353	1,642,850	173
--	63,327	166,028	--	114,974	1,905,618	2,250	2,252,197	121,920	2,047,353	1,387,313	5,808,783	174
--	84,018	165,211	--	164,135	74,280	--	487,644	77,124	1,447,347	479,411	2,491,526	175
226,255	--	369,997	--	--	--	--	596,252	4,522	817,434	174,829	1,593,037	176
--	13,201	129,808	--	45,139	125,723	--	313,871	302	569,723	190,753	1,074,649	177
--	7,399	720	--	1,425	--	--	9,544	50,236	707,668	220,036	987,484	178
--	67,063	106,750	--	7,141	--	--	180,954	8,627	1,099,262	886,496	2,175,339	179
--	42,767	63,081	--	--	225,493	28,578	359,919	27,968	371,856	683,560	1,443,303	180
--	45,409	104,329	--	66,374	89,102	--	305,214	26,565	173,320	191,942	697,041	181
--	23,278	75,313	--	9,735	23,595	--	131,921	2,580	984,083	411,709	1,530,293	182
--	115,145	144,433	--	12,079	223,436	411,467	906,560	83,700	2,433,119	1,802,098	5,225,477	183
--	--	586,402	--	--	1,185,786	14,175	1,786,363	44,067	2,975,345	947,260	5,753,035	184
--	54,198	48,923	--	53,642	46,209	51,487	254,459	34,031	535,229	192,065	1,015,784	185
--	37,902	318,889	--	55,406	--	--	412,197	109,783	2,863,467	5,557,679	8,943,126	186
--	--	62,090	--	--	78,051	--	140,141	51,651	635,465	271,843	1,099,100	187
--	970,143	10,956,034	165,615	--	1,206,086	287,925	13,585,803	500,916	25,072,015	1,356,329	40,515,063	188
2,249,842	112,903	651,846	--	358,964	--	28,678	3,402,233	69,022	4,208,861	459,481	8,139,597	189
--	3,857,212	(385,489)	42,155	(1,853)	292,378	--	3,804,403	23,743	1,465,290	1,478,683	6,772,119	190
--	--	404,196	--	22,196	1,250,247	--	1,676,639	260,133	2,618,338	1,016,401	5,571,511	191
--	766,809	2,423,045	--	906,797	3,080,627	6,500	7,183,778	92,783	6,780,560	1,665,189	15,722,310	192
--	622,399	971,791	--	968,667	7,141,022	1,000,015	15,284,890	1,034,413	25,738,777	16,731,469	58,789,549	193
--	2,892,300	8,634,527	21,929,059	246,206	3,024,011	15,870,929	1,710,523	54,307,555	2,120,334	62,336,916	121,746,223	194
4,067,255	11,377,949	28,810,424	248,612	4,274,383	24,572,660	3,171,632	76,522,915	4,341,148	108,417,394	42,628,424	231,909,881	195
6,768,539	23,560,357	46,049,948	792,489	9,722,214	36,192,520	6,088,162	129,174,229	11,728,856	219,632,874	117,760,457	478,296,416	196
201,737,000	18,027,000	92,888,000	--	--	193,735,000	54,756,000	561,143,000	3,657,000	673,683,000	14,029,000	1,252,512,000	198
4,067,255	11,377,949	28,810,424	248,612	4,274,383	24,572,660	3,171,632	76,522,915	4,341,148	108,417,394	42,628,424	231,909,881	195
201,737,000	18,027,000	92,888,000	--	--	193,735,000	54,756,000	561,143,000	3,657,000	673,683,000	14,029,000	1,252,512,000	198

59,441	2,360,794	2,484,738	--	349,391	741,172	509,644	6,505,180	1,767,591	22,125,883	20,579,190	50,977,844	
2,108,726	5,262,957	7,879,448	16,458	1,156,065	4,692,788	1,615,437	22,731,879	4,288,667	52,423,860	38,397,376	117,841,782	
533,117	4,558,657	6,875,338	527,419	3,942,375	6,185,900	791,449	23,414,255	1,331,450	36,665,737	16,155,467	77,566,909	
2,701,284	12,182,408	17,239,524	543,877	5,447,831	11,619,860	2,916,530	52,651,314	7,387,708	111,215,480	75,132,033	246,386,535	
552,556	1,771,631	2,300,369	2,406	281,705	1,560,709	461,094	6,930,470	1,186,401	20,341,701	12,915,537	41,374,109	
622,399	971,791	4,580,996	--	968,667	7,141,022	1,000,015	15,284,890	1,034,413	25,738,777	16,731,469	58,789,549	
2,892,300	8,634,527	21,929,059	246,206									

GENERAL CAPITAL AND LOAN FUND BALANCE SHEET AS AT DECEMBER 31, 2006

#	Rural Municipalities	Type	Assets							Total	
			Cash	Accounts Receivable	Due From Other Funds	Work in Progress	Fixed Assets	Capital Assets	Deferred Liability Levies		Other Assets
Populations under 1,000											
1	Albert	RM	--	--	--	--	880,298	--	--	--	880,298
2	Archie	RM	--	--	--	--	1,782,625	--	--	--	1,782,625
3	Arthur	RM	--	--	--	--	1,396,412	--	--	--	1,396,412
4	Birtle	RM	--	--	--	--	1,764,249	--	--	--	1,764,249
5	Blanshard	RM	--	--	--	--	1,570,807	160,000	--	--	1,730,807
6	Brenda	RM	--	--	--	--	1,543,635	--	--	--	1,543,635
7	Cameron	RM	--	--	--	--	1,108,770	91,250	--	--	1,200,020
8	Clanwilliam	RM	--	--	--	--	908,678	--	--	--	908,678
9	Daly	RM	--	--	--	--	1,167,459	--	--	--	1,167,459
10	Edward	RM	--	--	--	--	1,479,113	--	--	--	1,479,113
11	Ellice	RM	--	--	--	--	563,087	--	--	--	563,087
12	Eriksdale	RM	--	--	--	--	1,503,324	--	--	--	1,503,324
13	Ethelbert	RM	--	--	--	--	1,165,932	--	--	--	1,165,932
14	Gilbert Plains	RM	--	--	--	--	3,721,280	--	--	--	3,721,280
15	Glenella	RM	--	--	--	--	956,235	134,659	--	--	1,090,894
16	Glenwood	RM	--	--	--	--	1,187,704	119,553	--	--	1,307,257
17	Grandview	RM	--	--	--	--	2,148,080	--	--	--	2,148,080
18	Hamiota	RM	--	--	--	--	1,632,518	--	--	--	1,632,518
19	Harrison	RM	--	--	--	--	1,540,940	28,438	--	--	1,569,378
20	Hillsburg	RM	--	--	--	--	728,475	--	36,982	--	765,457
21	Lakeview	RM	--	--	--	--	1,060,681	--	--	--	1,060,681
22	Langford	RM	--	--	--	--	1,639,803	187,169	--	--	1,826,972
23	Lansdowne	RM	--	--	--	--	1,200,077	292,612	--	--	1,492,689
24	Lawrence	RM	--	--	--	--	1,527,300	75,719	--	--	1,603,019
25	Louise	RM	--	--	--	--	1,571,490	83,867	--	--	1,655,357
26	McCreary	RM	--	--	--	--	844,433	--	--	--	844,433
27	Miniota	RM	--	--	--	45,076	2,108,830	--	--	--	2,153,906
28	Minto	RM	--	--	--	--	1,043,588	8,799	--	--	1,052,387
29	Morton	RM	--	--	--	--	1,982,951	162,498	--	--	2,145,449
30	Mossey River	RM	--	--	--	--	1,447,636	--	--	--	1,447,636
31	Mystery Lake	LGD	169,202	--	96,832	--	510,167	--	--	--	776,201
32	Ochre River	RM	--	--	--	--	1,535,881	--	--	--	1,535,881
33	Odanah	RM	--	--	--	--	1,080,570	--	--	--	1,080,570
34	Riverside	RM	--	--	--	--	1,403,427	--	--	--	1,403,427
35	Roblin	RM	--	--	--	--	1,589,636	5,498	--	--	1,595,134
36	Rosburn	RM	--	--	--	--	1,982,990	--	--	--	1,982,990
37	Russell	RM	--	--	--	--	1,236,657	--	--	--	1,236,657
38	Ste. Rose	RM	--	--	--	--	2,424,019	--	--	--	2,424,019
39	Saskatchewan	RM	--	--	--	--	1,005,660	--	--	--	1,005,660
40	Shellmouth-Boulton	RM	--	--	--	--	1,705,622	--	--	--	1,705,622
41	Shoal Lake	RM	--	--	--	--	1,818,004	167,911	--	--	1,985,915
42	Sifton	RM	--	--	--	--	1,613,532	--	--	--	1,613,532
43	Silver Creek	RM	--	60,000	--	--	1,262,945	--	--	--	1,322,945
44	South Cypress	RM	--	--	--	--	1,500,825	--	--	--	1,500,825
45	Strathclair	RM	--	--	--	--	2,065,099	--	--	--	2,065,099
46	Strathcona	RM	--	--	--	--	1,945,617	--	--	--	1,945,617
47	Victoria Beach	RM	--	--	--	--	1,941,211	62,286	--	--	2,003,497
48	Whitewater	RM	--	--	--	--	1,738,036	--	--	--	1,738,036
49	Winchester	RM	--	--	--	--	2,195,404	55,368	--	--	2,250,772
50	Woodworth	RM	--	--	--	--	1,420,448	--	--	--	1,420,448
Populations 1,000 - 5,000											
51	Alexander	RM	--	--	--	--	5,172,032	44,416	--	--	5,216,448
52	Alonsa	RM	--	--	--	--	1,942,699	--	--	--	1,942,699
53	Argyle	RM	--	--	--	--	1,914,079	--	--	--	1,914,079
54	Armstrong	RM	--	--	--	--	891,956	--	--	--	891,956
55	Balfrost	RM	--	--	151,916	519,910	3,803,762	33,373	--	--	4,508,961
56	Brokenhead	RM	--	--	--	103,590	4,094,270	--	--	--	4,197,860
57	Cartier	RM	--	--	--	--	7,112,939	--	--	--	7,112,939
58	Coldwell	RM	--	--	--	--	1,349,960	--	--	--	1,349,960
59	Cornwallis	RM	--	--	--	--	1,551,515	--	--	--	1,551,515
60	Dauphin	RM	--	--	--	--	4,455,005	857,456	--	--	5,312,461
61	De Salaberry	RM	--	--	--	--	4,948,792	97,504	--	--	5,046,296
62	Dufferin	RM	--	--	--	188,655	4,710,029	90,827	--	--	4,989,511
63	Elton	RM	--	--	--	--	1,270,030	--	--	--	1,270,030
64	Fisher	RM	--	--	--	--	2,254,010	--	--	--	2,254,010
65	Franklin	RM	--	--	--	343,594	3,448,872	73,483	--	--	3,865,949
66	Grahamdale	RM	--	--	--	--	1,213,083	--	--	400,000	1,613,083
67	Grey	RM	--	--	1,319	(1,319)	3,944,886	24,879	29,312	--	3,999,077
68	Headingley	RM	--	--	--	--	5,070,428	--	--	--	5,070,428
69	Kelsey	RM	--	--	--	--	1,169,111	114,253	--	--	1,283,364
70	Killarney-Turtle Mountain	M	43,569	14,534	--	--	14,863,107	325,969	--	--	15,247,179
71	La Broquerie	RM	--	--	--	--	5,648,115	3,869,057	--	--	9,517,172
72	Lac du Bonnet	RM	--	--	--	399,737	6,064,817	--	--	--	6,464,554
73	Lorne	RM	--	--	--	--	3,023,821	62,152	--	--	3,085,973
74	Mintonas	RM	--	--	--	--	2,878,123	78,490	--	--	2,956,613
75	Montcalm	RM	--	--	--	--	2,294,508	268,526	--	--	2,563,034
76	Morris	RM	--	--	--	40,000	6,973,014	--	--	--	7,013,014
77	Mountain	RM	--	--	--	--	1,255,795	--	--	--	1,255,795
78	North Cypress	RM	--	--	--	--	3,040,747	--	--	--	3,040,747
79	North Norfolk	RM	--	--	--	--	5,250,264	314,700	--	--	5,564,964
80	Oakland	RM	--	--	--	--	1,197,432	--	--	--	1,197,432
81	Park	RM	--	--	--	5,859	940,046	450,000	--	--	1,395,905
82	Pembina	RM	--	--	--	336,725	2,797,240	--	--	--	3,133,965
83	Piney	RM	--	--	--	--	1,450,263	--	--	--	1,450,263
84	Pipestone	RM	--	--	--	--	4,569,869	56,054	--	--	4,625,923
85	Reynolds	RM	--	--	--	--	1,009,818	--	--	--	1,009,818
86	Rhineland	RM	--	--	--	--	3,884,634	--	--	--	3,884,634
87	Roland	RM	--	--	--	--	1,894,076	--	--	--	1,894,076
88	Rosedale	RM	--	--	--	--	1,412,022	282,163	--	--	1,694,185
89	Rosser	RM	--	--	--	--	3,248,600	--	--	--	3,248,600
90	St. Anne	RM	--	--	--	--	2,606,009	--	--	--	2,606,009
91	St. Francois Xavier	RM	--	--	--	--	2,277,707	483,775	--	--	2,761,482
92	St. Laurent	RM	--	--	--	--	1,516,721	--	--	--	1,516,721
93	Shell River	RM	--	--	--	--	2,650,490	--	--	--	2,650,490
94	Siglunes	RM	--	--	--	--	1,347,624	164,888	--	--	1,512,512
95	South Norfolk	RM	--	--	--	--	1,317,531	79,170	--	--	1,396,701
96	Stuartburn	RM	--	--	--	--	929,008	--	--	--	929,008
97	Swan River	RM	--	--	--	--	3,015,164	--	--	--	3,015,164
98	Thompson	RM	10,256	--	--	--	2,603,356	99,294	--	--	2,712,906
99	Victoria	RM	--	--	--	--	3,186,562	--	--	--	3,186,562
100	Wallace	RM	--	--	--	--	2,139,591	223,847	--	--	2,363,438
101	West. St. Paul	RM	--	--	--	--	8,008,873	--	--	--	8,008,873
102	Westbourne	RM	--	--	--	--	2,710,516	--	--	--	2,710,516
103	Whitehead	RM	--	--	--	--	1,340,400	--	--	--	1,340,400
104	Whitemouth	RM	--	--	--	--	1,581,967	30,709	--	--	1,612,676
105	Woodlands	RM	--	--	--	--	5,099,063	339,994	--	--	5,439,057
Populations over 5,000											
106	East St. Paul	RM	--	--	--	--	27,043,831	--	--	--	27,043,831
107	Gimli	RM	--	--	117,363	2,020,269	6,007,131	6,551,703	--	--	14,696,466
108	Hanover	RM	--	--	184,740	(184,740)	7,084,487	1,033,336	--	--	8,117,823
109	Macdonald	RM	--	--	--	--	5,516,944	352,074	--	--	5,869,018
110	Portage la Prairie	RM	--	--	--	1,563,572	8,491,887	661,966	--	--	10,717,425
111	Ritcho	RM	--	--	--	--	9,103,947	--	--	--	9,103,947
112	Rockwood	RM	--	--	--	--	5,864,468	--	--	--	5,864,468
113	St. Andrews	RM	--	--	--	--	12,221,228	--	--	--	12,221,228
114	St. Clements	RM	--	--	--	385,846	6,828,642	873,559	--	199,283	8,287,330
115	Springfield	RM	--	--	--	122,473	12,726,459	--	--	--	12,848,932
116	Stanley	RM	--	--	--	139,697	4,369,159	11,800	--	--	4,520,656
117	Tache	RM	--	--	--	573,190	8,852,843	--	--	--	9,426,033
Total Rural Municipalities			223,027	74,534	552,170	6,602,134	365,607,537	19,585,044	66,294	599,283	393,310,023

GENERAL CAPITAL AND LOAN FUND BALANCE SHEET AS AT DECEMBER 31, 2006

Bank Loan	Accounts Payable	Due to Other Funds	Other Liabilities	Liabilities			Total	#
				Debentures Unmatured	Deferred Liabilities	Capital Surplus		
--	--	--	--	--	--	880,298	880,298	1
--	--	--	--	--	--	1,782,625	1,782,625	2
--	--	--	--	--	--	1,396,412	1,396,412	3
--	--	--	--	--	--	1,764,249	1,764,249	4
--	--	--	--	160,000	--	1,570,807	1,730,807	5
--	--	--	--	--	--	1,543,635	1,543,635	6
--	--	--	--	91,250	--	1,108,770	1,200,020	7
--	--	--	--	--	--	908,678	908,678	8
--	--	--	--	--	--	1,167,459	1,167,459	9
--	--	--	--	--	--	1,479,113	1,479,113	10
--	--	--	--	--	--	563,087	563,087	11
--	--	--	--	--	--	1,503,324	1,503,324	12
205,981	--	--	--	--	--	959,951	1,165,932	13
--	--	--	--	--	--	3,721,280	3,721,280	14
--	--	--	--	134,659	--	956,235	1,090,894	15
--	--	--	--	119,553	--	1,187,704	1,307,257	16
--	--	--	--	--	--	2,148,080	2,148,080	17
--	--	--	--	--	--	1,632,518	1,632,518	18
--	--	--	--	28,438	--	1,540,940	1,569,378	19
--	--	--	--	--	36,982	728,475	765,457	20
--	--	--	--	--	--	1,060,681	1,060,681	21
--	--	--	--	187,169	--	1,639,803	1,826,972	22
--	--	--	--	292,612	--	1,200,077	1,492,689	23
75,719	--	--	--	--	--	1,527,300	1,603,019	24
--	--	--	--	83,867	--	1,571,490	1,655,357	25
--	--	--	--	--	--	844,433	844,433	26
--	--	--	--	--	--	2,153,906	2,153,906	27
--	--	--	--	8,799	--	1,043,588	1,052,387	28
--	--	--	--	162,498	--	1,982,951	2,145,449	29
--	--	--	--	--	--	1,447,636	1,447,636	30
--	--	--	--	--	--	776,201	776,201	31
--	--	--	--	237,577	--	1,298,304	1,535,881	32
--	--	--	--	--	--	1,080,570	1,080,570	33
--	--	--	--	--	--	1,403,427	1,403,427	34
--	--	--	--	5,498	--	1,589,636	1,595,134	35
--	--	--	--	--	--	1,982,990	1,982,990	36
--	--	--	--	--	--	1,236,657	1,236,657	37
--	--	--	--	--	--	2,424,019	2,424,019	38
--	--	--	--	--	--	1,005,660	1,005,660	39
--	--	--	--	--	--	1,705,622	1,705,622	40
--	--	--	--	167,911	--	1,818,004	1,985,915	41
--	--	--	--	--	--	1,613,532	1,613,532	42
--	--	60,000	--	--	--	1,262,945	1,322,945	43
--	--	--	9,513	--	--	1,491,312	1,500,825	44
--	--	--	--	--	--	2,065,099	2,065,099	45
--	--	--	35,426	--	--	1,910,191	1,945,617	46
--	--	--	--	62,286	--	1,941,211	2,003,497	47
--	--	--	--	--	--	1,738,036	1,738,036	48
--	--	--	--	55,368	--	2,195,404	2,250,772	49
--	--	--	--	--	--	1,420,448	1,420,448	50
--	--	--	--	44,416	7,524	5,164,508	5,216,448	51
--	--	--	--	--	--	1,942,699	1,942,699	52
--	--	--	--	--	--	1,914,079	1,914,079	53
--	--	--	--	--	--	891,956	891,956	54
519,910	--	--	--	425,464	--	3,563,587	4,508,961	55
--	--	103,590	--	379,738	348,206	3,366,326	4,197,860	56
--	--	--	--	962,990	--	6,149,949	7,112,939	57
--	--	--	--	30,000	--	1,319,960	1,349,960	58
--	--	--	--	--	--	1,551,515	1,551,515	59
--	--	--	--	857,456	--	4,455,005	5,312,461	60
--	--	--	--	97,504	--	4,948,792	5,046,296	61
--	--	1,531,465	--	90,827	--	3,367,219	4,989,511	62
--	--	--	--	--	--	1,270,030	1,270,030	63
--	--	343,595	--	--	--	2,254,010	2,254,010	64
--	--	--	--	73,483	--	3,448,871	3,865,949	65
--	--	--	400,000	--	--	1,213,083	1,613,083	66
29,312	--	--	--	24,879	--	3,944,886	3,999,077	67
--	--	--	--	--	--	5,070,428	5,070,428	68
--	43,569	--	--	114,253	--	1,169,111	1,283,364	69
--	--	--	--	6,588,783	--	8,614,827	15,247,179	70
--	--	--	--	3,869,057	--	5,648,115	9,517,172	71
--	--	--	--	399,737	--	6,064,817	6,464,554	72
--	--	--	--	62,152	--	3,023,821	3,085,973	73
78,490	--	--	--	--	--	2,878,123	2,956,613	74
--	--	--	--	268,526	--	2,294,508	2,563,034	75
--	--	689,830	--	1,532,175	--	4,791,009	7,013,014	76
--	--	--	--	--	--	1,255,795	1,255,795	77
--	--	--	--	--	--	3,040,747	3,040,747	78
--	--	--	--	314,700	--	5,250,264	5,564,964	79
--	--	--	--	--	--	1,197,432	1,197,432	80
--	--	5,859	--	450,000	--	940,046	1,395,905	81
--	--	336,725	--	--	--	2,797,240	3,133,965	82
--	--	--	--	56,054	--	1,450,263	1,450,263	83
--	--	--	--	--	--	4,569,869	4,625,923	84
--	--	--	--	41,130	74,663	1,009,818	1,009,818	85
--	--	--	--	--	--	3,768,841	3,884,634	86
--	--	--	--	--	--	1,894,076	1,894,076	87
--	--	--	--	282,163	--	1,412,022	1,694,185	88
--	--	--	--	--	--	3,248,600	3,248,600	89
--	--	--	--	--	--	2,606,009	2,606,009	90
--	--	--	--	483,775	--	2,277,707	2,761,482	91
--	--	--	--	--	--	1,516,721	1,516,721	92
--	--	--	--	--	--	2,650,490	2,650,490	93
--	--	--	--	164,888	--	1,347,624	1,512,512	94
--	--	--	--	79,170	--	1,317,531	1,396,701	95
--	--	--	--	--	--	929,008	929,008	96
--	--	--	108,802	--	--	2,906,362	3,015,164	97
--	10,256	--	--	99,294	--	2,603,356	2,712,906	98
--	--	--	--	--	--	3,186,562	3,186,562	99
--	--	--	--	223,847	--	2,139,591	2,363,438	100
--	--	--	--	--	--	8,008,873	8,008,873	101
128,594	--	--	--	--	--	2,581,922	2,710,516	102
277,586	--	--	--	--	--	1,062,814	1,340,400	103
286,069	--	--	--	30,709	--	1,581,967	1,612,676	104
--	--	--	--	339,994	--	4,812,994	5,439,057	105
--	--	--	--	--	--	27,043,831	27,043,831	106
--	2,137,631	--	--	6,551,704	--	6,007,131	14,696,466	107
--	--	--	51,204	1,033,336	--	7,033,283	8,117,823	108
--	--	--	--	352,074	--	5,516,944	5,869,018	109
--	--	--	--	661,966	--	10,055,459	10,717,425	110
--	--	--	--	1,259,956	--	7,843,991	9,103,947	111
--	--	--	--	--	--	5,864,468	5,864,468	112
--	--	--	--	--	--	12,221,228	12,221,228	113
--	--	585,129	--	873,569	--	6,828,642	8,287,330	114
--	--	122,473	--	--	--	12,726,459	12,848,932	115
--	--	139,697	--	11,800	--	4,369,159	4,520,656	116
--	--	350,835	--	939,501	--	8,135,697	9,426,033	117
1,601,661	2,191,456	4,269,198	604,945	31,868,545	467,375	352,306,843	393,310,023	

GENERAL CAPITAL AND LOAN FUND BALANCE SHEET AS AT DECEMBER 31, 2006

#	Urban Municipalities	Type	Assets								Total
			Cash	Accounts Receivable	Due From Other Funds	Work in Progress	Fixed Assets	Capital Assets	Deferred Liability Levies	Other Assets	
	Populations under 1,000										
118	Benito	V	--	--	--	--	482,583	89,888	--	--	572,471
119	Binscarth	V	--	--	--	--	373,790	--	--	--	373,790
120	Birtle	T	--	--	--	--	980,932	--	--	--	980,932
121	Bowsman	V	--	--	--	--	450,330	--	--	--	450,330
122	Cartwright	V	--	--	--	--	397,210	--	--	--	397,210
123	Churchill	T	--	--	--	--	3,244,956	--	--	--	3,244,956
124	Crystal City	V	--	--	--	--	249,807	--	--	--	249,807
125	Deloraine	T	--	--	--	--	1,656,465	339,987	--	--	1,996,452
126	Dunnottar	V	--	--	--	--	941,828	--	--	549,019	1,490,847
127	Elkhorn	V	--	--	--	--	173,600	30,270	--	--	203,870
128	Emerson	T	--	--	--	--	1,781,670	--	--	--	1,781,670
129	Erickson	T	--	--	--	--	608,330	--	--	--	608,330
130	Ethelbert	V	--	--	--	--	248,821	--	--	--	248,821
131	Gilbert Plains	T	--	--	--	--	1,493,548	--	--	--	1,493,548
132	Gladstone	T	--	--	--	--	2,004,797	--	--	--	2,004,797
133	Glenboro	V	--	--	--	--	201,209	--	--	--	201,209
134	Grand Rapids	T	--	305,421	82,578	--	5,795,267	--	--	--	6,183,266
135	Grandview	T	--	--	--	--	901,991	307,533	--	--	1,209,524
136	Gretna	T	--	--	--	--	808,745	123,722	--	--	932,467
137	Hamiota	T	--	--	--	--	1,009,060	409,867	--	--	1,418,927
138	Hartney	T	--	--	586	--	542,148	45,690	--	--	588,424
139	Leaf Rapids	T	--	--	--	--	4,934,357	--	--	--	4,934,357
140	Lynn Lake	T	--	--	--	--	1,635,057	--	--	--	1,635,057
141	MacGregor	T	--	--	--	--	1,429,433	57,377	--	--	1,486,810
142	Manitou	T	--	--	--	--	420,638	160,049	--	--	580,687
143	McCreary	V	--	--	--	--	846,713	--	--	--	846,713
144	Minionas	T	--	--	--	25,833	447,465	16,272	--	--	489,570
145	Notre Dame de Lourdes	V	--	--	6,500	--	772,250	493,517	--	--	1,272,267
146	Oak Lake	T	--	--	--	--	149,618	--	--	--	149,618
147	Pilot Mound	T	--	--	--	--	448,736	--	--	--	448,736
148	Plum Coulee	T	--	--	--	9,467	689,351	22,790	--	--	721,608
149	Rapid City	T	--	--	--	--	344,916	--	--	--	344,916
150	Riverton	V	--	--	--	130,612	675,833	--	--	--	806,445
151	Rosburn	T	--	--	--	--	1,223,284	70,874	--	--	1,294,158
152	St. Claude	V	--	--	--	--	1,040,635	--	--	--	1,040,635
153	St. Lazare	V	--	--	--	--	199,025	--	--	--	199,025
154	St. Pierre-Jolys	V	--	--	--	123,292	841,329	364,996	--	--	1,329,617
155	Ste. Rose du Lac	T	--	--	--	--	1,760,048	12,288	--	--	1,772,336
156	Shoal Lake	T	--	--	--	--	1,343,386	204,816	--	--	1,548,202
157	Snow Lake	T	--	--	--	--	4,888,378	--	--	--	4,888,378
158	Somerset	V	--	--	--	--	830,456	101,784	--	--	932,240
159	Treherne	T	--	--	--	2,677	1,203,219	38,245	--	--	1,244,141
160	Waskada	V	--	--	--	--	280,700	--	--	--	280,700
161	Wawanesa	V	--	--	17,935	142,065	280,730	--	--	--	440,730
162	Winnipegosis	V	--	--	--	--	1,344,605	--	--	--	1,344,605
	Populations 1,000 - 5,000										
163	Altona	T	--	26,436	--	1,435,214	15,826,016	--	--	42,000	17,329,666
164	Arborg	T	--	--	--	78,661	1,268,414	876,498	--	39,208	2,262,781
165	Beausejour	T	--	--	--	--	2,055,319	1,430,359	--	--	3,485,678
166	Boissevain	T	--	--	--	177,182	1,369,735	600,893	--	--	2,147,810
167	Carberry	T	--	--	--	--	1,328,362	--	--	--	1,328,362
168	Carman	T	--	--	--	--	4,987,626	--	--	--	4,987,626
169	Gillam	T	--	--	--	--	18,442,352	--	--	--	18,442,352
170	Lac du Bonnet	T	--	--	--	--	1,848,243	--	--	--	1,848,243
171	Melita	T	--	--	--	--	1,331,771	249,100	--	--	1,580,871
172	Minnedosa	T	--	--	--	--	4,167,993	146,611	--	--	4,314,604
173	Morris	T	--	--	--	--	7,669,698	--	--	--	7,669,698
174	Neepawa	T	--	--	--	--	5,441,786	1,103,644	--	--	6,545,430
175	Niverville	T	--	--	--	278,842	4,490,695	1,967,934	--	--	6,737,471
176	Pinawa	LGD	--	--	--	--	9,439,573	--	--	--	9,439,573
177	Powerview/Pine Falls	T	--	--	--	--	2,014,237	1,699,351	--	--	3,713,588
178	Rivers	T	--	--	--	--	1,820,150	32,028	--	--	1,852,178
179	Robin	T	--	74,078	--	--	4,461,612	47,997	--	--	4,583,687
180	Russell	T	--	--	--	--	2,751,149	469,191	--	--	3,220,340
181	Ste. Anne	T	--	--	--	60,418	4,694,638	--	--	--	4,755,056
182	Souris	T	--	--	--	416,798	4,424,004	286,930	--	--	5,127,732
183	Stonewall	T	1,405	--	--	--	6,585,814	--	2,124,939	--	8,712,158
184	Swan River	T	--	--	194,636	--	5,880,038	115,434	--	--	6,190,108
185	Teulon	T	--	--	--	--	1,867,165	68,716	--	57,375	1,993,256
186	Virten	T	924,232	--	--	787,203	4,783,013	527,473	--	--	7,021,921
187	Winnipeg Beach	T	--	--	--	--	1,555,614	61,470	--	--	1,617,084
	Populations over 5,000										
188	Brandon	C	--	300,508	--	2,668,342	65,582,127	88,166	--	--	68,639,143
189	Dauphin	C	--	--	--	1,954,873	15,244,188	--	1,646,817	--	18,845,878
190	Flin Flon	C	--	--	--	--	3,605,800	1,359,934	--	--	4,965,734
191	Morden	T	--	--	--	4,601,081	15,988,855	--	--	--	20,589,936
192	Portage la Prairie	C	--	--	--	2,739,090	28,236,007	1,318,125	--	1,725,715	34,018,937
193	Selkirk	C	--	--	11,558	--	15,832,000	1,803,997	--	--	17,647,555
194	Steinbach	C	--	33,907	--	--	33,235,453	2,309,676	--	--	35,579,036
195	The Pas	T	--	--	--	1,611,647	14,720,949	3,563,224	--	--	19,895,820
196	Thompson	C	--	--	3,932,508	--	24,683,825	--	--	--	28,616,333
197	Winkler	C	--	--	--	3,134,655	19,235,354	--	--	--	22,370,009
	Total Urban Municipalities		925,637	740,350	4,246,301	20,377,952	409,246,824	23,016,716	3,771,756	2,413,317	464,738,853
198	Winnipeg	C	--	27,573,000	--	--	--	2,312,744,000	--	--	2,340,317,000

Summary

Rural Municipalities:										
Populations under 1,000	169,202	60,000	96,832	45,076	75,152,160	1,635,627	36,982	--	--	77,195,879
Populations 1,000 - 5,000	53,825	14,534	153,235	1,936,751	176,344,351	8,464,979	29,312	400,000	--	187,396,987
Populations over 5,000	--	--	302,103	4,620,307	114,111,026	9,484,438	--	199,283	--	128,717,157
Total Rural Municipalities	223,027	74,534	552,170	6,602,134	365,607,537	19,585,044	66,294	599,283	400,000	393,310,023
Urban Municipalities:										
Populations under 1,000	--	305,421	107,599	433,946	52,377,249	2,889,965	--	549,019	--	56,663,199
Populations 1,000 - 5,000	925,637	100,514	194,636	3,234,318	120,505,017	9,683,629	2,124,939	138,583	--	136,907,273
Populations over 5,000	--	334,415	3,944,066	16,709,688	236,364,558	10,443,122	1,646,817	1,725,715	--	271,168,381
Total Urban Municipalities	925,637	740,350	4,246,301	20,377,952	409,246,824	23,016,716	3,771,756	2,413,317	549,019	464,738,853
Sub-total	1,148,664	814,884	4,798,471	26,980,086	774,854,361	42,601,760	3,838,050	3,012,600	549,019	858,048,876
City of Winnipeg	--	27,573,000	--	--	--	2,312,744,000	--	--	--	2,340,317,000
Total	1,148,664	28,387,884	4,798,471	26,980,086	774,854,361	2,355,345,760	3,838,050	3,012,600	549,019	3,198,365,876

GENERAL CAPITAL AND LOAN FUND BALANCE SHEET AS AT DECEMBER 31, 2006

Bank Loan	Accounts Payable	Due to Other Funds	Liabilities				Capital Surplus	Total	#
			Other Liabilities	Debentures Unmatured	Deferred Liabilities				
--	--	--	--	89,888	--	482,583	572,471	118	
--	--	--	--	--	--	373,790	373,790	119	
--	--	--	--	--	--	980,932	980,932	120	
--	--	--	--	--	--	450,330	450,330	121	
--	--	--	--	--	--	397,210	397,210	122	
--	--	--	--	--	--	3,244,956	3,244,956	123	
--	--	--	--	--	--	249,807	249,807	124	
--	--	--	--	339,987	--	1,656,465	1,996,452	125	
--	--	--	--	--	--	1,490,847	1,490,847	126	
--	--	--	--	30,270	--	173,600	203,870	127	
--	--	--	--	--	--	1,781,670	1,781,670	128	
--	15,000	--	--	--	--	593,330	608,330	129	
--	--	--	--	--	--	248,821	248,821	130	
--	--	--	--	--	--	1,493,548	1,493,548	131	
--	--	--	--	--	--	2,004,797	2,004,797	132	
--	--	--	--	11,164	--	190,045	201,209	133	
--	--	305,421	82,578	--	--	5,795,267	6,183,266	134	
--	--	--	--	307,533	--	901,991	1,209,524	135	
--	--	--	--	180,753	--	751,714	932,467	136	
--	--	--	--	409,867	--	1,009,060	1,418,927	137	
--	--	--	--	45,690	--	542,734	588,424	138	
--	--	--	--	--	--	4,934,357	4,934,357	139	
--	--	--	--	--	--	1,635,057	1,635,057	140	
--	--	--	--	57,377	--	1,429,433	1,486,810	141	
--	--	--	--	160,049	--	420,638	580,687	142	
--	--	--	--	--	--	846,713	846,713	143	
--	--	--	--	16,272	--	473,298	489,570	144	
26,056	--	--	--	493,517	--	752,694	1,272,267	145	
--	--	--	--	--	--	149,618	149,618	146	
--	--	--	--	--	--	448,736	448,736	147	
--	--	9,467	--	22,790	9,500	679,851	721,608	148	
--	--	--	--	--	--	344,916	344,916	149	
--	--	--	--	273,157	--	533,288	806,445	150	
--	--	--	--	70,874	--	1,223,284	1,294,158	151	
--	--	--	--	153,823	--	886,812	1,040,635	152	
--	--	--	--	--	--	199,025	199,025	153	
128,448	--	50,512	--	364,996	--	785,661	1,329,617	154	
--	--	--	--	12,288	--	1,760,048	1,772,336	155	
--	--	--	--	204,816	--	1,343,386	1,548,202	156	
--	--	--	964,503	--	--	3,923,875	4,888,378	157	
--	--	--	--	101,784	--	830,456	932,240	158	
--	--	2,677	--	38,245	--	1,203,219	1,244,141	159	
--	--	--	--	--	--	280,700	280,700	160	
--	--	--	--	160,000	--	280,730	440,730	161	
--	--	--	--	--	--	1,344,605	1,344,605	162	
--	--	1,435,214	--	3,145,639	100,127	12,648,686	17,329,666	163	
--	78,661	--	--	876,498	39,208	1,268,414	2,262,781	164	
--	--	--	--	911,086	519,273	2,055,319	3,485,678	165	
--	--	177,182	--	600,893	--	1,369,735	2,147,810	166	
--	--	--	--	--	--	1,328,362	1,328,362	167	
--	932,833	390,620	--	671,201	--	2,992,972	4,987,626	168	
--	--	--	--	--	--	18,442,352	18,442,352	169	
--	--	--	--	--	--	1,848,243	1,848,243	170	
--	--	--	--	249,100	--	1,331,771	1,580,871	171	
--	--	--	--	146,611	--	4,167,993	4,314,604	172	
--	--	--	--	1,059,232	--	6,610,466	7,669,698	173	
--	--	--	--	1,103,644	--	5,441,786	6,545,430	174	
278,842	--	--	--	1,967,934	--	4,490,695	6,737,471	175	
--	--	--	--	--	--	9,439,573	9,439,573	176	
--	--	156,621	--	1,699,351	121,037	1,736,579	3,713,588	177	
--	--	--	--	32,028	--	1,820,150	1,852,178	178	
--	--	74,078	--	47,997	--	4,461,612	4,583,687	179	
--	--	50,108	--	469,191	--	2,701,041	3,220,340	180	
12,618	--	60,418	--	1,042,526	--	3,639,494	4,755,056	181	
--	--	--	--	286,930	--	4,840,802	5,127,732	182	
--	--	1,405	--	--	2,124,939	6,585,814	8,712,158	183	
--	--	--	--	115,434	--	6,074,674	6,190,108	184	
--	--	--	--	68,716	--	1,924,540	1,993,256	185	
--	--	1,711,436	--	563,722	--	4,746,763	7,021,921	186	
--	--	--	--	61,470	--	1,555,614	1,617,084	187	
--	--	2,968,028	--	945,166	--	64,725,949	68,639,143	188	
--	--	1,954,873	--	1,646,817	--	15,244,188	18,845,878	189	
--	--	--	--	1,359,934	--	3,605,800	4,965,734	190	
--	--	4,601,081	--	--	--	15,988,855	20,589,936	191	
--	--	3,759,052	--	1,318,125	--	28,941,760	34,018,937	192	
--	--	--	11,558	1,803,997	--	15,832,000	17,647,555	193	
--	--	33,907	--	2,309,676	--	33,235,453	35,579,036	194	
--	--	1,611,647	--	3,563,224	--	14,720,949	19,895,820	195	
--	--	--	--	8,425,363	--	20,190,970	28,616,333	196	
--	--	3,134,655	--	3,214,813	--	16,020,541	22,370,009	197	
445,964	1,026,494	22,488,402	1,069,803	43,240,294	2,914,084	393,553,812	464,738,853		
--	1,920,000	20,165,000	12,211,000	616,956,000	691,000	1,688,374,000	2,340,317,000	198	

281,700	--	60,000	44,939	1,797,485	36,982	74,974,773	77,195,879	
1,319,961	53,825	3,011,064	508,802	18,387,164	430,393	163,685,778	187,396,987	
--	2,137,631	1,198,134	51,204	11,683,896	--	113,646,292	128,717,157	
1,601,661	2,191,456	4,269,198	604,945	31,868,545	467,375	352,306,843	393,310,023	
154,504	15,000	368,077	1,058,245	3,533,976	9,500	51,523,897	56,663,199	
291,460	1,011,494	4,057,082	--	15,119,203	2,904,584	113,523,450	136,907,273	
--	--	18,063,243	11,558	24,587,115	--	228,506,465	271,168,381	
445,964	1,026,494	22,488,402	1,069,803	43,240,294	2,914,084	393,553,812	464,738,853	
2,047,625	3,217,950	26,757,600	1,674,748	75,108,839	3,381,459	745,860,655	858,048,876	
--	1,920,000	20,165,000	12,211,000	616,956,000	691,000	1,688,374,000	2,340,317,000	
2,047,625	5,137,950	46,922,600	13,885,748	692,064,839	4,072,459	2,434,234,655	3,198,365,876	

TRUST FUND BALANCE SHEET AS AT DECEMBER 31, 2008

#	Rural Municipalities	Type	Assets					Liabilities				Total
			Cash	Investments	Due From Other Funds	Other	Total	Accounts Payable	Due To Other Funds	Cemetery Trust	Other Trust	
Populations under 1,000												
1	Albert	RM	--	--	--	--	--	--	--	--	--	--
2	Archie	RM	--	--	--	--	--	--	--	--	--	--
3	Arthur	RM	55,713	--	--	--	55,713	--	1,535	48,497	5,681	55,713
4	Birtle	RM	21,080	--	--	--	21,080	--	--	21,080	--	21,080
5	Blanshard	RM	577	60,292	--	--	60,869	--	--	60,869	--	60,869
6	Brenda	RM	1,046	--	--	--	1,046	--	--	1,046	--	1,046
7	Cameron	RM	3,033	--	--	--	3,033	--	--	3,033	--	3,033
8	Clanwilliam	RM	14,917	371	--	--	15,288	--	--	15,288	--	15,288
9	Daly	RM	--	--	--	--	--	--	--	--	--	--
10	Edward	RM	--	101,258	--	--	101,258	--	--	--	101,258	101,258
11	Ellice	RM	1,958	--	--	--	1,958	--	--	1,958	--	1,958
12	Eriksdale	RM	9,653	--	--	--	9,653	--	--	--	9,653	9,653
13	Ethelbert	RM	--	--	--	--	--	--	--	--	--	--
14	Gilbert Plains	RM	--	--	--	--	--	--	--	--	--	--
15	Glenella	RM	--	--	--	--	--	--	--	--	--	--
16	Glenwood	RM	73,968	--	--	--	73,968	--	--	68,960	5,008	73,968
17	Grandview	RM	1,021	--	--	--	1,021	--	--	1,021	--	1,021
18	Hamiota	RM	309,785	1,891	7,690	--	319,366	--	--	301,735	17,631	319,366
19	Harrison	RM	10,861	14,875	--	--	25,736	--	9,954	15,782	--	25,736
20	Hillsburg	RM	--	--	--	--	--	--	--	--	--	--
21	Lakeview	RM	--	--	--	--	--	--	--	--	--	--
22	Langford	RM	--	--	--	--	--	--	--	--	--	--
23	Lansdowne	RM	--	--	--	--	--	--	--	--	--	--
24	Lawrence	RM	--	--	--	--	--	--	--	--	--	--
25	Louise	RM	--	--	--	--	--	--	--	--	--	--
26	McCreary	RM	--	--	--	--	--	--	--	--	--	--
27	Miniota	RM	76,101	--	--	--	76,101	--	--	76,101	--	76,101
28	Minto	RM	--	--	--	--	--	--	--	--	--	--
29	Morton	RM	--	--	--	--	--	--	--	--	--	--
30	Mossey River	RM	--	--	--	--	--	--	--	--	--	--
31	Mystery Lake	LGD	--	--	--	--	--	--	--	--	--	--
32	Ochre River	RM	2,063	--	--	42	2,105	--	--	--	2,105	2,105
33	Odanah	RM	17,634	--	25	--	17,659	--	--	--	17,659	17,659
34	Riverside	RM	87,377	--	--	--	87,377	--	--	81,029	6,348	87,377
35	Roblin	RM	--	--	--	--	--	--	--	--	--	--
36	Rosburn	RM	48,055	--	--	--	48,055	--	--	45,781	2,274	48,055
37	Russell	RM	4,030	--	--	--	4,030	--	--	3,603	427	4,030
38	Ste. Rose	RM	--	--	--	--	--	--	--	--	--	--
39	Saskatchewan	RM	127,045	1,500	--	--	128,545	426	--	500	127,619	128,545
40	Shelldown-Boulton	RM	1,926	--	--	--	1,926	--	--	1,926	--	1,926
41	Shoal Lake	RM	6,347	100,100	--	--	106,447	--	1,768	104,679	--	106,447
42	Sifton	RM	--	--	--	--	--	--	--	--	--	--
43	Silver Creek	RM	--	--	--	--	--	--	--	--	--	--
44	South Cypress	RM	--	--	--	--	--	--	--	--	--	--
45	Strathclair	RM	58,204	--	--	--	58,204	--	--	19,606	38,598	58,204
46	Strathcona	RM	--	46,000	--	--	46,000	--	14,564	31,436	--	46,000
47	Victoria Beach	RM	15,698	--	--	7	15,705	--	--	--	15,705	15,705
48	Whitewater	RM	144,251	--	--	--	144,251	--	--	127,948	16,303	144,251
49	Winchester	RM	--	--	--	--	--	--	--	--	--	--
50	Woodworth	RM	83,936	--	--	152	84,088	--	--	84,088	--	84,088
Populations 1,000 - 5,000												
51	Alexander	RM	106,928	--	--	--	106,928	--	--	--	106,928	106,928
52	Alonsa	RM	--	--	--	--	--	--	--	--	--	--
53	Argyle	RM	64,808	128,430	--	--	193,238	--	--	--	193,238	193,238
54	Armstrong	RM	18,910	--	--	--	18,910	--	--	2,344	16,566	18,910
55	Bilrost	RM	--	--	--	--	--	--	--	--	--	--
56	Brokenhead	RM	--	--	4,888	--	4,888	--	--	4,116	772	4,888
57	Cartier	RM	--	--	--	--	--	--	--	--	--	--
58	Coldwell	RM	13,603	--	--	--	13,603	--	--	11,440	2,163	13,603
59	Cornwallis	RM	--	--	--	--	--	--	--	--	--	--
60	Dauphin	RM	--	--	--	--	--	--	--	--	--	--
61	De Salaberry	RM	128,005	--	6,025	--	134,030	--	--	--	134,030	134,030
62	Dufferin	RM	--	--	--	--	--	--	--	--	--	--
63	Elton	RM	21,046	8,415	--	--	29,461	--	339	27,722	1,400	29,461
64	Fisher	RM	--	--	--	--	--	--	--	--	--	--
65	Franklin	RM	--	--	--	--	--	--	--	--	--	--
66	Grahamdale	RM	--	--	--	--	--	--	--	--	--	--
67	Grey	RM	--	--	--	--	--	--	--	--	--	--
68	Headingley	RM	--	--	--	--	--	--	--	--	--	--
69	Kelsey	RM	--	--	--	--	--	--	--	--	--	--
70	Killamey-Turtle Mountain	M	33,975	--	--	--	33,975	--	--	33,975	--	33,975
71	La Broquerie	RM	--	--	--	--	--	--	--	--	--	--
72	Lac du Bonnet	RM	--	--	10,188	--	10,188	--	--	10,188	--	10,188
73	Lorne	RM	3,833	44,072	--	--	47,905	--	--	47,905	--	47,905
74	Miltonas	RM	--	--	--	--	--	--	--	--	--	--
75	Montcalm	RM	--	--	--	--	--	--	--	--	--	--
76	Morris	RM	120,447	--	--	--	120,447	--	--	--	120,447	120,447
77	Mountain	RM	1,790	--	--	--	1,790	--	--	--	1,790	1,790
78	North Cypress	RM	17,553	--	--	--	17,553	--	--	--	17,553	17,553
79	North Norfolk	RM	710	31,818	--	--	32,528	--	--	32,528	--	32,528
80	Oakland	RM	--	--	--	--	--	--	--	--	--	--
81	Park	RM	--	--	--	--	--	--	--	--	--	--
82	Pembina	RM	--	--	--	--	--	--	--	--	--	--
83	Piney	RM	--	--	--	--	--	--	--	--	--	--
84	Pipestone	RM	73,668	180,000	--	--	253,668	--	--	156,578	97,090	253,668
85	Reynolds	RM	--	--	--	--	--	--	--	--	--	--
86	Rhineland	RM	147,234	--	2,418	--	149,652	--	--	--	149,652	149,652
87	Roland	RM	--	--	1,172	--	1,172	--	--	--	1,172	1,172
88	Rosedale	RM	9,851	--	--	--	9,851	--	--	9,583	268	9,851
89	Rosser	RM	37,138	--	--	--	37,138	--	1,047	36,091	--	37,138
90	Ste. Anne	RM	--	--	--	--	--	--	--	--	--	--
91	St. Francois Xavier	RM	3,479	--	--	--	3,479	--	--	--	3,479	3,479
92	St. Laurent	RM	--	--	--	--	--	--	--	--	--	--
93	Shell River	RM	1,059	--	--	--	1,059	1,059	--	--	--	1,059
94	Siglunes	RM	--	--	--	--	--	--	--	--	--	--
95	South Norfolk	RM	43,150	--	--	--	43,150	--	--	43,150	--	43,150
96	Stuartburn	RM	--	--	--	--	--	--	--	--	--	--
97	Swan River	RM	--	--	--	--	--	--	--	--	--	--
98	Thompson	RM	125,000	--	--	--	125,000	--	--	--	125,000	125,000
99	Victoria	RM	58,692	--	--	--	58,692	--	--	58,692	--	58,692
100	Wallace	RM	--	--	--	--	--	--	--	--	--	--
101	West. St. Paul	RM	--	--	--	--	--	--	--	--	--	--
102	Westbourne	RM	--	--	--	--	--	--	--	--	--	--
103	Whitehead	RM	19,474	--	--	--	19,474	--	--	10,484	8,990	19,474
104	Whitemouth	RM	--	--	10,481	24,480	34,961	--	--	34,961	--	34,961
105	Woodlands	RM	49,600	--	--	--	49,600	--	--	49,600	--	49,600
Populations over 5,000												
106	East St. Paul	RM	48,628	--	--	--	48,628	48,628	--	--	--	48,628
107	Gimli	RM	76,421	75,000	--	--	151,421	3,363	54,863	--	93,195	151,421
108	Hanover	RM	--	--	--	--	--	--	--	--	--	--
109	Macdonald	RM	67,785	--	--	--	67,785	--	200	67,585	--	67,785
110	Portage la Prairie	RM	--	--	--	--	--	--	--	--	--	--
111	Ritcho	RM	146,135	--	--	--	146,135	--	--	--	146,135	146,135
112	Rockwood	RM	88,679	--	--	--	88,679	--	--	88,679	--	88,679
113	St. Andrews	RM	--	--	--	--	--	--	--	--	--	--
114	St. Clements	RM	--	--	--	--	--	--	--	--	--	--
115	Springfield	RM	237,468	--	45,082	--	282,550	--	--	244,541	38,009	282,550
116	Stanley	RM	--	--	8,013	--	8,013	--	--	--	8,013	8,013
117	Tache	RM	--	--	--	--	--	--	--	--	--	--
Total Rural Municipalities			2,941,348	794,022	95,982	24,681	3,856,033	53,476	84,270	2,086,128	1,632,159	3,856,033

TRUST FUND BALANCE SHEET AS AT DECEMBER 31, 2008

#	Urban Municipalities	Type	Assets					Liabilities				
			Cash	Investments	Due From Other Funds	Other	Total	Accounts Payable	Due To Other Funds	Cemetery Trust	Other Trust	Total
Populations under 1,000												
118	Benito	V	37,082	--	1,052	--	38,134	--	--	33,812	4,322	38,134
119	Binscarth	V	--	--	--	--	--	--	--	--	--	--
120	Birtle	T	36,132	--	1,400	--	37,532	--	--	37,532	--	37,532
121	Bowsman	V	--	--	--	--	--	--	--	--	--	--
122	Cartwright	V	--	--	--	--	--	--	--	--	--	--
123	Churchill	T	--	--	--	--	--	--	--	--	--	--
124	Crystal City	V	14,502	--	--	280	14,782	--	--	--	14,782	14,782
125	Deloraine	T	4,366	--	--	--	4,366	--	--	--	4,366	4,366
126	Dunnotar	V	--	--	--	--	--	--	--	--	--	--
127	Elkhorn	V	36,107	--	--	--	36,107	--	26,750	--	9,357	36,107
128	Emerson	T	92,207	--	4,730	--	96,937	--	--	6,610	90,327	96,937
129	Erickson	T	--	--	--	--	--	--	--	--	--	--
130	Ethelbert	V	--	--	--	--	--	--	--	--	--	--
131	Gilbert Plains	T	89,737	--	--	--	89,737	--	--	--	89,737	89,737
132	Gladstone	T	2,046	--	--	--	2,046	--	--	--	2,046	2,046
133	Glenboro	V	--	--	--	--	--	--	--	--	--	--
134	Grand Rapids	T	--	--	--	--	--	--	--	--	--	--
135	Grandview	T	--	--	--	--	--	--	--	--	--	--
136	Gretna	T	27,809	--	--	--	27,809	--	--	27,808	1	27,809
137	Hamiota	T	39,846	101	--	--	39,947	--	--	--	39,947	39,947
138	Hartney	T	112,616	--	640	--	113,256	--	20,524	53,552	39,180	113,256
139	Leaf Rapids	T	4,894	--	36,651	--	41,545	--	--	--	41,545	41,545
140	Lynn Lake	T	--	--	76,905	--	76,905	--	--	3,312	73,593	76,905
141	MacGregor	T	--	--	--	--	--	--	--	--	--	--
142	Manitou	T	--	--	--	--	--	--	--	--	--	--
143	McCreary	V	7,895	--	--	--	7,895	--	--	7,895	--	7,895
144	Minitonas	T	23,246	--	--	--	23,246	23,246	--	--	--	23,246
145	Notre Dame de Lourdes	V	--	--	--	--	--	--	--	--	--	--
146	Oak Lake	T	29,813	--	--	--	29,813	--	--	--	29,813	29,813
147	Pilot Mound	T	--	--	--	--	--	--	--	--	--	--
148	Plum Coulee	T	--	--	--	--	--	--	--	--	--	--
149	Rapid City	T	10,309	21,000	50	--	31,359	--	2,400	--	28,959	31,359
150	Riverton	V	--	--	6,963	--	6,963	6,963	--	--	--	6,963
151	Rosburn	T	--	--	--	--	--	--	--	--	--	--
152	St. Claude	V	--	--	--	--	--	--	--	--	--	--
153	St. Lazare	V	--	--	--	--	--	--	--	--	--	--
154	St. Pierre-Jolys	V	--	--	--	--	--	--	--	--	--	--
155	Ste. Rose du Lac	T	--	--	--	--	--	--	--	--	--	--
156	Shoal Lake	T	6,217	--	17,434	--	23,651	335	780	2,536	20,000	23,651
157	Snow Lake	T	--	--	--	--	--	--	--	--	--	--
158	Somerset	V	--	--	--	--	--	--	--	--	--	--
159	Treherne	T	187,810	--	--	2,704	190,514	--	--	--	190,514	190,514
160	Waskada	V	--	--	--	--	--	--	--	--	--	--
161	Wawanesa	V	--	--	--	--	--	--	--	--	--	--
162	Winnipegosis	V	10,449	--	--	--	10,449	--	--	10,449	--	10,449
Populations 1,000 - 5,000												
163	Altona	T	--	--	--	--	--	--	--	--	--	--
164	Arborg	T	--	--	--	--	--	--	--	--	--	--
165	Beausejour	T	22,949	--	63,842	--	86,791	--	--	86,791	--	86,791
166	Boissevain	T	--	--	--	--	--	--	--	--	--	--
167	Carberry	T	23,550	--	--	--	23,550	--	--	--	23,550	23,550
168	Carman	T	--	--	--	--	--	--	--	--	--	--
169	Gillam	T	236,866	--	--	--	236,866	--	--	--	236,866	236,866
170	Lac du Bonnet	T	--	--	--	--	--	--	--	--	--	--
171	Melita	T	--	--	--	--	--	--	--	--	--	--
172	Minnedosa	T	154,207	--	--	--	154,207	--	604	14,471	139,132	154,207
173	Morris	T	107,837	--	60	--	107,897	--	--	--	107,897	107,897
174	Neepawa	T	--	--	1,297,097	--	1,297,097	--	--	1,252,260	44,837	1,297,097
175	Niverville	T	47,816	--	4,350	--	52,166	--	--	--	52,166	52,166
176	Pinawa	LGD	88,489	--	--	--	88,489	--	--	--	88,489	88,489
177	Powerview/Pine Falls	T	--	--	--	--	--	--	--	--	--	--
178	Rivers	T	41,684	7,850	--	--	49,534	--	--	41,132	8,402	49,534
179	Roblin	T	1,380	--	--	--	1,380	--	--	--	1,380	1,380
180	Russell	T	100,368	--	--	--	100,368	--	--	10,146	90,222	100,368
181	Ste. Anne	T	22,587	--	--	7,500	30,087	--	--	--	30,087	30,087
182	Souris	T	38,262	--	23,595	--	61,857	--	--	--	61,857	61,857
183	Stonewall	T	48,584	--	18,148	9,067	75,799	20,839	29,426	18,680	6,854	75,799
184	Swan River	T	--	--	109,819	--	109,819	--	--	109,819	--	109,819
185	Teulon	T	--	--	--	--	--	--	--	--	--	--
186	Virden	T	97,132	--	--	--	97,132	--	55,386	12,624	29,122	97,132
187	Winnipeg Beach	T	5,447	--	--	--	5,447	--	--	5,447	--	5,447
Populations over 5,000												
188	Brandon	C	--	--	1,206,086	--	1,206,086	--	--	--	1,206,086	1,206,086
189	Dauphin	C	--	--	--	--	--	--	--	--	--	--
190	Fin Flon	C	--	--	292,378	--	292,378	--	--	292,378	--	292,378
191	Morden	T	--	--	119,494	--	119,494	--	--	112,682	6,812	119,494
192	Portage la Prairie	C	339,972	47,600	505,833	--	893,405	--	--	220,564	672,841	893,405
193	Selkirk	C	--	--	--	--	--	--	--	--	--	--
194	Steinbach	C	--	--	--	--	--	--	--	--	--	--
195	The Pas	T	--	--	17,383	--	17,383	--	--	--	17,383	17,383
196	Thompson	C	244,505	--	--	--	244,505	--	--	--	244,505	244,505
197	Winkler	C	--	--	--	--	--	--	--	--	--	--
Total Urban Municipalities			2,394,718	76,551	3,803,910	19,551	6,294,730	51,383	135,870	2,360,500	3,746,977	6,294,730
198	Winnipeg	C	35,952,925	372,625,613	591,000	5,153,703	414,323,241	409,266,316	--	--	5,056,925	414,323,241

Summary												
Rural Municipalities:												
Populations under 1,000		1,176,279	326,287	7,715	201	1,510,482	426	27,821	1,115,966	366,269	1,510,482	
Populations 1,000 - 5,000		1,099,953	392,735	35,172	24,480	1,552,340	1,059	569,357	980,538	1,552,340		
Populations over 5,000		665,116	75,000	53,095	--	793,211	51,991	55,063	400,805	285,352	793,211	
Total Rural Municipalities		2,941,348	794,022	95,982	24,681	3,856,033	53,476	84,270	2,086,128	1,632,159	3,856,033	
Urban Municipalities:												
Populations under 1,000		773,083	21,101	145,825	2,984	942,993	30,544	50,454	183,506	678,489	942,993	
Populations 1,000 - 5,000		1,037,158	7,850	1,516,911	16,567	2,578,486	20,839	85,416	1,551,370	920,861	2,578,486	
Populations over 5,000		584,477	47,600	2,141,174	--	2,773,251	--	--	625,624	2,147,627	2,773,251	
Total Urban Municipalities		2,394,718	76,551	3,803,910	19,551	6,294,730	51,383	135,870	2,360,500	3,746,977	6,294,730	
Sub-total		5,336,066	870,573	3,899,892	44,232	10,150,763	104,859	220,140	4,446,628	5,379,136	10,150,763	
City of Winnipeg		35,952,925	372,625,613	591,000	5,153,703	414,323,241	409,266,316	--	--	5,056,925	414,323,241	
Total		41,288,991	373,496,186	4,490,892	5,197,935	424,474,004	409,371,175	220,140	4,446,628	10,436,061	424,474,004	

GENERAL OPERATING FUND REVENUE FOR THE YEAR ENDED DECEMBER 31, 2008

#	Rural Municipalities	Type	Tax Levy						Total Municipal & Education Levy	Taxes Added	Business Tax	
			Municipal Taxes									
			Education Tax	Other Governments	Debt Charges	Special Area Levies	General	Grant-in-Lieu of Taxes (Municipal)				Total Municipal Taxes
Populations under 1,000												
1	Albert	RM	371,998	--	--	5,798	628,047	4,250	638,095	1,009,493	4,756	--
2	Archie	RM	882,805	--	--	--	653,544	16,802	670,346	1,553,151	471	--
3	Arthur	RM	796,403	--	--	40,532	622,258	7,298	670,088	1,466,491	4,348	--
4	Birtle	RM	504,597	--	--	--	813,966	10,992	824,958	1,329,555	1,578	--
5	Blanshard	RM	1,063,506	28,295	16,983	5,869	908,767	2,949	962,863	2,026,369	2,757	--
6	Brenda	RM	1,024,764	--	--	--	827,920	2,359	830,279	1,855,043	56,901	--
7	Cameron	RM	581,497	--	17,658	--	625,385	19,996	663,039	1,244,536	11,749	--
8	Clanwilliam	RM	355,049	--	--	--	482,809	6,833	489,642	844,691	6,357	--
9	Daly	RM	600,812	--	14,214	13,636	706,512	8,516	742,878	1,343,690	6,940	--
10	Edward	RM	707,515	72,411	--	1,950	707,367	3,099	784,827	1,492,342	87,900	--
11	Ellice	RM	344,859	--	--	--	291,238	75,438	366,676	711,535	3,382	--
12	Eriksdale	RM	381,922	--	--	16,527	541,536	21,845	579,900	961,830	13,488	--
13	Ethelbert	RM	266,797	--	44,457	--	301,870	34,762	381,089	647,886	3,711	--
14	Gilbert Plains	RM	864,291	--	93,113	--	1,288,085	55,442	1,436,640	2,300,931	67,920	--
15	Glenella	RM	319,028	20,560	20,452	--	385,528	4,425	430,965	749,993	1,782	--
16	Glenwood	RM	1,375,498	--	3,478	--	831,002	12,019	846,499	2,221,997	3,141	--
17	Grandview	RM	661,501	--	148,466	--	998,357	68,951	1,215,774	1,877,275	21,623	--
18	Hamiota	RM	1,161,367	--	--	--	840,505	6,797	847,302	2,008,669	372	11,216
19	Harrison	RM	523,603	104,240	67,036	5,334	790,801	10,445	977,856	1,501,459	11,665	197
20	Hillsburg	RM	308,647	--	--	--	364,045	13,315	377,360	686,007	--	--
21	Lakeview	RM	184,865	--	19,152	--	385,572	18,958	423,682	608,547	2,470	--
22	Langford	RM	634,026	--	42,542	10,085	497,681	15,184	565,492	1,199,518	7,926	--
23	Lansdowne	RM	454,223	13,525	77,224	--	609,636	3,687	704,072	1,158,295	153	--
24	Lawrence	RM	369,375	--	33,706	--	482,868	5,901	552,548	921,923	16,137	--
25	Louise	RM	988,003	22,831	--	20,914	1,153,915	6,994	1,204,654	2,172,657	10,666	--
26	McCraey	RM	383,487	--	--	50,023	359,533	6,626	416,182	789,669	1,513	--
27	Miniota	RM	1,585,336	44,312	20,983	--	845,086	9,911	920,292	2,505,628	2,312	--
28	Minto	RM	396,940	--	9,240	4,983	428,320	3,613	446,156	843,096	7,813	--
29	Morton	RM	1,116,187	--	27,516	20,352	1,005,932	45,285	1,099,985	2,215,272	6,697	40,170
30	Mossey River	RM	375,721	--	--	--	396,024	10,184	406,208	781,929	1,258	--
31	Mystery Lake	RGD	122,656	--	--	--	--	--	--	122,656	--	6,770
32	Ochre River	RM	683,152	13,924	5,545	--	680,720	14,951	715,140	1,398,292	21,355	--
33	Odanah	RM	617,110	--	--	--	412,614	10,217	422,831	1,039,941	24,968	--
34	Riverside	RM	560,803	75,054	--	16,808	604,427	6,841	703,130	1,263,933	7,406	--
35	Roblin	RM	497,961	9,199	3,883	--	684,559	3,543	701,184	1,199,145	8,496	--
36	Rosburn	RM	362,141	--	--	--	678,643	11,540	690,183	1,052,324	14,969	--
37	Russell	RM	781,880	--	--	--	688,331	24,675	713,006	1,494,886	2,996	13,930
38	St. Rose	RM	540,705	23,441	--	--	610,608	6,646	640,695	1,181,400	21,461	--
39	Saskatchewan	RM	1,035,813	--	--	1,564	603,834	1,736	607,134	1,642,947	1,115	--
40	Shellmouth-Bouton	RM	836,799	25,472	13,893	--	771,256	54,335	864,956	1,701,755	103,598	--
41	Shoal Lake	RM	565,622	--	32,535	8,974	762,545	20,826	824,880	1,390,502	345	8,033
42	Sifton	RM	1,092,928	520	--	--	855,148	28,477	884,145	1,977,073	83,943	--
43	Silver Creek	RM	358,687	12,120	8,193	--	543,707	4,098	568,118	926,805	8,719	--
44	South Cypress	RM	1,575,694	--	--	--	565,697	181,998	747,695	2,323,389	17,895	--
45	Strathclair	RM	498,393	20,534	12,553	379	757,163	15,886	806,515	1,304,908	7,898	--
46	Strathcona	RM	503,534	40,787	4,422	--	711,011	7,376	763,596	1,267,130	20,178	--
47	Victoria Beach	RM	1,572,666	--	222,281	--	1,013,790	2,749	1,238,820	2,811,486	34,708	--
48	Whitewater	RM	638,445	38,029	17,371	13,073	675,700	11,351	755,524	1,393,969	6,132	--
49	Winchester	RM	731,116	--	14,848	--	908,666	9,577	933,091	1,664,207	54,892	3,193
50	Woodworth	RM	648,169	37,425	--	13,130	706,482	6,655	765,692	1,413,861	13,215	--
Populations 1,000 - 5,000												
51	Alexander	RM	3,965,261	--	13,764	9,372	2,239,963	181,989	2,445,088	6,410,349	208,682	--
52	Alonsa	RM	753,323	15,669	17,076	49,888	420,701	144,499	647,833	1,401,156	30,816	--
53	Argyle	RM	855,082	52,544	12,322	27,178	1,036,455	2,030	1,130,529	1,985,611	13,676	--
54	Armstrong	RM	772,284	--	--	--	706,616	45,396	752,012	1,524,296	18,035	--
55	Bifrost	RM	1,427,871	--	5,978	--	1,801,084	38,730	1,845,974	3,273,663	54,028	--
56	Brokenhead	RM	2,639,750	196,964	325,527	--	2,100,071	50,665	2,673,227	5,312,977	173,004	--
57	Carlier	RM	2,752,909	102,593	279,440	10,094	1,669,364	23,801	2,085,292	4,838,201	41,144	410
58	Coldwell	RM	708,022	66,516	13,056	84,676	714,807	30,984	910,039	1,618,061	33,818	380
59	Cornwallis	RM	2,059,399	--	--	27,740	793,454	244,564	1,065,758	3,125,157	40,122	--
60	Dauphin	RM	1,898,406	--	95,425	--	2,029,367	76,158	2,200,590	4,099,356	79,325	--
61	De Salaberry	RM	2,440,689	183,803	118,191	104,908	1,627,829	22,929	2,057,660	4,498,349	71,880	--
62	Dufferin	RM	2,049,466	--	265,524	5,000	1,960,815	27,202	2,258,541	4,308,007	24,345	--
63	Elton	RM	1,711,041	--	13,542	1,683	612,156	42,033	669,414	2,380,455	10,619	--
64	Fisher	RM	1,126,694	77,023	26,227	70,308	791,031	47,156	1,011,745	2,138,439	19,992	--
65	Franklin	RM	1,905,384	--	30,404	34,125	1,623,547	28,630	1,716,706	3,622,090	18,585	--
66	Grahamdale	RM	910,068	--	--	--	615,884	72,878	688,762	1,598,830	22,571	--
67	Grey	RM	1,515,397	97,084	271,777	22,995	1,558,342	37,333	1,987,531	3,502,928	10,113	--
68	Headingley	RM	3,510,712	--	363,758	--	1,594,142	241,128	2,199,028	5,709,740	364,874	--
69	Kelsey	RM	1,280,076	114,828	21,497	101,214	819,226	95,775	1,152,540	2,432,616	20,836	--
70	Killamey-Turtle Mountain	M	2,423,944	12,031	476,472	6,542	2,348,309	58,199	2,901,553	5,325,397	56,813	--
71	La Broquerie	RM	2,356,505	124,910	499,255	151,837	1,490,426	80,821	2,347,249	4,703,754	161,194	--
72	Lac du Bonnet	RM	3,734,551	--	71,793	2,452	2,286,945	221,506	2,589,698	6,917,247	146,363	--
73	Lorne	RM	2,546,963	79,961	28,861	93,691	1,539,145	2,610	1,744,268	4,291,231	14,984	--
74	Minotons	RM	1,459,675	--	--	43,690	967,036	12,609	1,023,335	2,483,010	4,794	--
75	Montcalm	RM	1,545,287	71,698	90,655	117,962	1,018,580	24,813	1,323,708	2,868,995	19,000	19,387
76	Morris	RM	2,457,003	131,443	593,893	--	2,209,909	20,242	2,955,487	5,412,490	49,651	--
77	Mountain	RM	623,952	87,546	10,877	18,517	584,302	55,019	756,261	1,380,213	1,495	6,392
78	North Cypress	RM	5,620,754	--	--	215,818	857,370	464,560	1,537,748	7,158,502	22,099	41,690
79	North Norfolk	RM	2,805,628	52,181	140,033	52,684	1,417,363	21,501	1,683,762	4,489,390	44,256	--
80	Oakland	RM	1,231,916	--	--	--	539,229	5,557	544,786	1,776,702	11,017	22,899
81	Park	RM	1,165,337	--	--	44,204	976,780	14,753	1,035,737	2,201,072	23,796	--
82	Pembina	RM	2,128,938	81,350	--	127,419	1,496,956	6,950	1,712,675	3,841,613	14,200	--
83	Piney	RM	1,180,424	--	--	--	525,345	24,967	550,312	1,730,736	19,258	--
84	Pipestone	RM	2,524,492	194,871	--	35,795	1,570,573	12,735	1,813,974	4,338,466		

GENERAL OPERATING FUND REVENUE FOR THE YEAR ENDED DECEMBER 31, 2008

Unconditional Transfers	Conditional Transfers	Licences Permits & Parking Meters	Fines	Sales of Services	Sale of Goods	Rents	Returns on Investments	Tax Penalties	Miscellaneous	Transfer From Own Funds	Total Municipal Revenue	#
24,510	12,617	25	--	3,385	119	4,666	6,423	12,632	11,866	87,098	806,192	1
23,991	64,714	--	--	736	--	13,856	13,482	5,341	37,335	213,158	1,043,430	2
30,323	21,743	--	--	4,353	--	2,100	8,497	8,592	16,354	--	766,398	3
43,329	23,373	899	--	271,264	--	8,203	11,408	17,885	85,099	--	1,287,996	4
38,725	175,108	--	--	10,700	5,283	185	6,608	7,977	16,797	--	1,227,003	5
36,595	42,191	--	--	505	4,882	--	3,015	7,738	14,433	20,000	1,016,539	6
29,920	39,290	50	--	11,253	23,000	10,759	7,868	19,825	16,918	216,675	1,050,346	7
31,718	15,839	--	--	531	1,323	9,708	1,775	14,459	6,834	--	578,186	8
54,954	25,876	1,268	--	765	611	3,038	2,635	22,817	2,723	17,732	882,237	9
40,739	26,656	623	--	6,945	2,173	1,200	4,544	7,395	20,896	151,940	1,135,838	10
29,344	24,775	--	--	12,673	--	--	8,890	4,395	20,279	55,500	525,914	11
57,429	68,800	121	573	6,574	--	37,056	6,673	11,645	35,247	108,766	926,280	12
27,042	26,228	430	--	741	--	420	323	15,908	50,305	16,084	522,281	13
52,997	46,394	80	1,372	37,634	100	--	1,822	47,835	5,172	112,252	1,810,218	14
34,753	39,979	9,139	20,726	10,189	--	5,336	709	14,832	7,674	12,024	588,108	15
41,833	21,640	--	--	235,361	--	--	15,836	8,200	32,128	50,000	1,254,638	16
47,357	45,997	100	--	29,940	2,617	9,170	5,070	25,471	37,937	20,000	1,461,056	17
30,150	163,599	--	--	30,694	1,221	--	11,452	11,192	32,591	21,480	1,161,269	18
51,732	105,318	48	--	33,461	908	3,120	16,742	21,474	25,754	--	1,248,275	19
32,855	13,260	--	--	101,520	19,110	2,800	2,237	17,113	11,318	35,000	612,573	20
24,683	10,834	17,766	--	792	606	60,000	4,885	9,079	16,310	12,000	583,107	21
50,293	32,375	--	--	49,938	1,300	9,411	7,786	15,905	18,917	20,000	779,343	22
48,163	27,158	957	--	95,975	--	--	11,169	11,913	58,075	44,886	1,002,522	23
33,833	18,936	68	--	12,585	19,923	2,185	6,298	15,241	58,804	--	736,558	24
52,134	41,756	239	--	58,254	30,000	5,520	12,680	13,721	209,281	101,500	1,740,405	25
32,395	14,812	450	--	49,333	6,971	16,603	4,609	5,497	3,300	29,939	581,604	26
57,026	139,066	881	--	57,040	3,766	16,625	23,755	17,176	35,534	65,396	1,338,869	27
43,386	61,943	--	--	20,881	2,367	--	5,037	11,812	11,320	11,984	622,699	28
46,322	23,642	3,557	--	1,351	--	5,534	7,470	8,552	34,484	133,937	1,410,801	29
40,336	20,282	4	--	27,113	3,015	102,349	17,378	10,865	34,078	206,000	868,886	30
221	406,852	5,408	--	1,673,288	558,955	--	--	283	66,258	--	2,718,035	31
58,465	29,042	1,394	--	8,812	876	18,769	1,704	9,836	11,244	35,902	913,239	32
36,078	66,097	--	--	32,742	164	1,051	11,969	6,280	8,409	18,087	628,676	33
51,559	30,022	3,043	--	35,959	23,770	7,496	11,616	6,490	9,629	3,210	893,330	34
246,479	28,289	50	--	23,991	7,348	7,385	3,287	7,786	18,627	29,260	1,082,182	35
34,582	89,566	--	--	18,341	22,298	28,622	6,955	28,004	23,767	189,717	1,147,004	36
23,197	22,748	7,482	--	17,009	371	16,958	12,858	27,703	58,741	--	916,999	37
50,523	66,151	175	--	22,105	--	22,523	6,007	15,526	45,546	--	890,712	38
39,128	19,798	2	--	50,854	48,358	451	11,695	8,046	25,434	--	812,015	39
63,738	26,689	510	--	189,135	16,990	530	13,561	21,231	15,724	--	1,316,662	40
36,942	64,149	4,553	--	261,050	1,491	21,269	5,975	18,470	43,217	88,330	1,378,704	41
50,811	25,656	9,758	--	106,659	15,139	14,020	19,369	8,106	51,179	50,000	1,318,785	42
32,797	137,531	32	--	104,407	--	1,305	2,694	16,883	11,236	25,591	909,313	43
52,997	61,196	19,182	--	20,781	2,286	--	10,423	8,894	47,201	30,900	1,019,450	44
53,343	100,094	6,110	--	30,643	--	6,728	2,327	19,763	33,959	23,169	1,090,549	45
40,108	17,718	5,788	--	55,787	2,516	3,112	6,561	13,870	19,908	43,787	992,929	46
27,330	31,365	18,805	1,710	68,084	1,040	30,938	17,070	29,012	170,866	--	1,669,548	47
42,294	20,454	1,480	--	50,144	812	--	10,634	3,757	23,221	157,527	1,071,979	48
39,185	53,001	1,143	--	95,239	5,864	23,655	14,383	10,966	103,870	173,000	1,511,282	49
56,221	26,492	--	--	39,975	--	10,321	9,729	13,042	110,462	46,560	1,100,709	50
176,387	805,317	270	669	317,018	6,871	16,666	18,272	84,097	236,692	221,995	4,538,024	51
88,219	46,297	1,746	--	46,854	65,584	32,075	5,753	25,126	189,054	171,882	1,351,239	52
66,753	43,442	7,397	--	25,886	4,300	2,500	3,468	16,647	66,048	--	1,380,646	53
115,441	233,574	5,868	--	8,271	1,620	112,244	44,140	21,023	267,824	129,837	1,709,889	54
176,042	148,511	--	--	15,268	--	7,872	3,724	22,068	162,035	--	2,435,340	55
236,752	171,380	--	--	259,171	--	4,563	18,190	47,744	150,722	470,210	4,204,963	56
186,977	464,251	37,483	225	134,630	893	8,379	13,299	44,327	30,995	140,509	3,188,814	57
82,061	77,051	536	--	5,982	3,965	27,080	14,192	23,066	17,442	--	1,195,612	58
238,542	106,616	62,395	18,062	109,384	1,607,069	1,742	48,207	27,778	14,436	--	3,340,111	59
162,799	147,255	1,045	2,330	27,335	104,817	13,760	10,738	44,380	162,458	187,253	3,144,445	60
197,739	138,909	32,807	--	55,301	47,634	47,951	6,119	21,800	52,963	--	2,730,763	61
142,846	267,786	24,612	--	2,426	18,531	15,058	4,689	52,117	154,953	25,000	2,990,904	62
78,953	53,402	25	--	7,322	300	2,625	14,341	8,199	79,410	62,024	986,634	63
116,880	210,404	14,657	--	8,245	--	26,547	15,797	40,302	49,130	48,000	1,561,699	64
106,750	50,823	10,972	--	20,799	457,174	13,159	5,288	31,023	4,117	--	2,435,406	65
86,493	179,633	5,977	--	870	163,166	128,294	21,527	16,020	20,937	9,772	1,344,022	66
120,333	234,288	15,575	--	61,144	1,231	--	13,242	32,333	60,747	61,175	2,597,712	67
161,885	54,807	76,800	125	85,066	154	34,385	38,310	53,939	83,263	--	3,152,436	68
146,173	673,802	27,542	--	262,369	68,839	58,706	2,459	58,787	--	832,850	3,304,903	69
447,798	271,300	1,957	6,279	411,141	263	47,523	25,420	37,974	1,142,628	244,757	5,595,406	70
215,580	89,200	98,030	1,833	98,169	30,393	139,817	6,554	49,293	33,529	--	3,270,841	71
166,834	154,592	1,660	--	29,366	33,333	5,700	35,575	50,881	28,547	--	3,489,847	72
120,275	86,252	--	--	135,348	--	--	15,208	16,442	22,026	--	2,154,803	73
68,594	35,539	9,973	--	385,193	--	--	5,227	33,923	10,921	213,372	1,790,871	74
80,795	139,535	14,828	--	21,108	4,000	8,240	9,493	8,085	93,995	185,050	1,927,224	75
158,201	78,591	16,291	--	138,936	10,349	650	51,457	31,571	8,694	--	3,499,878	76
81,888	44,830	3,938	275	4,265	--	114,478	11,996	32,014	86,200	1,201	1,145,233	77
114,462	72,278	26	--	110,552	9,495	24,758	45,519	15,537	21,011	45,000	2,060,175	78
162,805	89,759	5,460	--	57,732	46,726	25,828	47,007	25,348	45,507	95,000	2,329,190	79
64,450	60,390	60	--	61,229	742	3,740	23,800	5,871	26,022	132,305	957,311	80
62,724	214,315	2,283	560	198,045	801	5,039	5,869	41,655	--	40,000	1,630,824	81
103,527	66,342	--	--	16,930	7,000	--	10,877	31,791	266,416	32,387	2,262,145	82
106,002	50,023	51	--	559	1,609	560	53,273	9,454	243,288	222,725	1,257,114	83
86,665	89,968	6,787	--	81,817	37,187	13,188	20,937	16,902	2,332,133	414,593	5,280,317	84
194,059	65,121	6	--	25,889	--	2,859	48,283	10,053	22,250	86,000	1,039,998	85
242,398	140,135	23,947	--	58,494	104,463	315	53,714	24,822	72,603	320,000	3,534,995	86
62,666	31,719	4,761	--	7,612	5,918	15,621	11,735	4,593	18,458	329,892	1,421,479	87
100,420	46,374	--	335	56,959	15,234	--	22,899	35,533	23,674	247,289	1,424,818	88
83,499	45,126	467	--	414,741	695	--	28,499	15,743	302,252	--	2,354,174	89
264,498	133,126	31,158	--	135,764	53,160	--	14,282	26,760	42,754	--	2,253,901	90
67,558	36,408	7,110	--	23,573	--	--	21,854	9,577	200,308	--	1,284,710	91
88,680	36,925	1,754	50	14,496								

GENERAL OPERATING FUND REVENUE FOR THE YEAR ENDED DECEMBER 31, 2008

#	Urban Municipalities	Type	Tax Levy								Taxes Added	Business Tax
			Education Tax	Municipal Taxes					Total Municipal Taxes	Total Tax Levy		
				Other Governments	Debt Charges	Special Area Levies	General	Grant-in-Lieu of Taxes (Municipal)				
Populations under 1,000												
118	Benito	V	92,896	--	23,177	--	186,710	14,455	224,342	317,238	33	--
119	Binscarth	V	115,902	--	22,038	--	197,661	13,591	233,290	349,192	--	--
120	Birtle	T	193,754	--	43,140	38,700	507,239	51,513	640,592	834,346	5,705	--
121	Bowsman	V	77,936	--	--	--	134,351	19,976	154,327	232,263	--	1,953
122	Cartwright	V	81,858	--	--	48,842	181,144	6,228	236,214	318,072	3,036	249
123	Churchill	T	829,858	--	--	--	1,075,739	619,268	1,695,007	2,524,865	2,400	1,196
124	Crystal City	V	134,792	--	2,200	16,415	289,538	7,089	315,242	450,034	4,128	369
125	Deloraine	T	313,247	--	80,071	--	740,614	36,279	856,964	1,170,211	32,668	--
126	Dunnottar	V	580,552	--	--	--	1,061,460	10,819	1,072,279	1,652,831	25,898	--
127	Elkhom	V	104,500	--	27,798	40,132	199,427	27,092	294,449	398,949	6,224	480
128	Emerson	T	525,429	--	19,661	66,339	407,138	246,638	739,776	1,265,205	10,681	--
129	Erickson	T	132,827	--	--	5,452	296,599	20,497	322,548	455,375	170	5,006
130	Elthelbert	V	66,506	--	--	--	117,629	9,532	127,161	193,667	6,303	--
131	Gilbert Plains	T	284,342	--	17,898	--	480,802	23,237	521,937	806,279	16,958	--
132	Gladstone	T	234,215	--	152,818	62,766	571,636	31,744	818,964	1,053,179	3,806	924
133	Glenboro	V	200,251	--	--	56,858	351,483	10,666	419,007	619,258	2,195	--
134	Grand Rapids	T	340,708	--	--	--	96,769	402,359	499,128	839,836	14,973	--
135	Grandview	T	321,991	--	73,766	--	489,136	53,926	616,828	938,819	4,629	934
136	Gretna	T	170,227	--	54,822	25,682	214,519	22,161	317,184	487,411	5,743	--
137	Hamiota	T	267,991	--	100,278	--	515,073	28,690	644,041	912,032	41	970
138	Hartney	T	99,352	--	21,054	--	267,276	13,126	301,456	400,808	2,717	--
139	Leaf Rapids	T	77,755	--	--	--	493,831	216,528	710,359	788,114	19,740	--
140	Lynn Lake	T	71,143	--	16,185	--	501,099	89,731	607,015	678,158	5,438	--
141	MacGregor	T	297,346	--	15,420	131,707	296,739	15,351	459,217	756,563	10,949	--
142	Manitou	T	264,345	--	41,643	59,529	483,134	17,200	601,506	865,851	1,279	--
143	McCreary	V	175,527	--	10,399	--	221,129	17,492	249,020	424,547	1,006	--
144	Minitonas	T	137,377	--	8,652	15,249	191,504	11,498	226,903	364,280	3,856	--
145	Notre Dame de Lourdes	V	227,100	--	101,297	--	279,547	12,116	392,960	620,060	19,405	--
146	Oak Lake	T	97,261	--	9,108	--	130,647	12,806	152,561	249,822	1,143	--
147	Pilot Mound	T	161,107	--	--	60,270	390,889	15,849	467,008	628,115	(3,083)	463
148	Plum Coulee	T	264,852	--	66,662	--	382,356	15,299	464,317	729,169	9,412	--
149	Rapid City	T	97,503	--	18,880	--	146,718	4,947	170,545	268,048	3,642	--
150	Riverton	V	152,856	--	42,024	--	256,889	42,817	341,730	494,586	6,924	--
151	Rosburn	T	129,071	--	34,466	--	344,336	25,305	404,107	533,178	532	--
152	St. Clare	V	199,639	--	72,149	--	322,040	16,268	410,647	610,286	2,878	--
153	St. Lazare	V	84,880	--	--	190	125,784	17,781	147,715	242,595	599	--
154	St. Pierre-Jolys	V	362,893	--	37,275	62,835	530,777	33,131	684,018	1,026,911	26,370	--
155	Ste. Rose du Lac	T	450,958	--	6,227	--	543,739	37,541	587,507	1,038,465	4,809	--
156	Shoal Lake	T	278,757	--	77,687	--	479,699	25,715	583,101	861,858	584	769
157	Snow Lake	T	477,276	--	37,272	--	746,597	389,102	1,172,971	1,650,247	--	--
158	Somerset	V	156,182	--	17,199	--	237,883	5,348	260,430	416,612	3,078	--
159	Treherne	T	214,141	--	30,542	--	378,285	6,448	415,275	629,416	667	--
160	Waskada	V	48,683	--	--	--	89,681	2,213	91,894	140,577	11	--
161	Wawanesa	V	158,792	--	9,455	--	181,692	3,212	194,359	353,151	8,771	437
162	Winnipegosis	V	154,154	--	26,434	15,600	320,608	63,050	425,692	579,846	2,997	--
Populations 1,000 - 5,000												
163	Altona	T	2,511,465	--	500,090	1,166,324	1,213,382	58,311	2,938,107	5,449,572	131,624	146,567
164	Arborg	T	527,982	--	230,526	--	517,997	65,873	814,396	1,342,378	45,039	550
165	Beausejour	T	1,850,332	--	355,485	248,115	1,248,139	127,836	1,979,575	3,829,907	95,023	--
166	Boissevain	T	523,870	--	97,631	310,939	547,249	43,308	999,127	1,522,997	24,489	35,754
167	Carberry	T	572,914	--	--	379,553	519,686	30,435	929,674	1,502,588	5,221	2,203
168	Carman	T	1,395,862	--	152,653	85,220	1,653,944	75,589	1,967,406	3,363,268	29,297	2,159
169	Gillam	T	182,669	--	--	--	128,931	43,672	172,603	355,272	--	--
170	Lac du Bonnet	T	797,024	--	--	91,393	724,884	74,709	890,986	1,688,010	47,751	--
171	Melita	T	355,283	--	112,754	--	714,396	27,152	854,302	1,209,585	13,350	1,432
172	Minnedosa	T	1,264,135	--	165,848	--	1,600,446	88,025	1,854,319	3,118,454	731,366	--
173	Morris	T	1,012,926	--	109,032	--	1,397,480	79,042	1,585,554	2,598,480	42,763	--
174	Neepawa	T	1,655,553	--	226,052	147,855	2,082,043	88,772	2,544,722	4,200,275	67,851	--
175	Niverville	T	1,446,061	--	--	1,002,674	745,162	25,959	1,773,795	3,219,856	242,272	--
176	Pinawa	T	1,930,396	--	92,264	297,301	870,582	945,324	2,205,471	4,135,867	50,143	50
177	Powerview/Pine Falls	LGD	1,396,467	--	150,628	--	923,127	28,347	1,102,102	2,498,569	339	--
178	Rivers	T	406,000	--	32,393	247,556	452,793	35,618	768,360	1,174,360	9,378	1,306
179	Robin	T	870,952	--	189,942	105,287	1,028,687	67,434	1,391,350	2,262,302	37,604	1,883
180	Russell	T	777,577	--	5,724	--	1,136,712	59,720	1,202,156	1,979,733	12,362	45,034
181	Ste. Anne	T	655,711	--	122,556	414,842	652,316	34,610	1,224,324	1,880,035	59,040	--
182	Souris	T	682,873	--	176,954	--	981,644	58,446	1,217,044	1,899,917	23,346	2,358
183	Stonewall	T	2,593,059	--	197,557	--	1,769,396	33,249	2,000,202	4,593,261	102,490	--
184	Swan River	T	2,747,916	--	191,556	336,884	2,131,093	138,646	2,798,179	5,546,095	103,133	73,086
185	Teulon	T	562,115	--	74,359	29,095	492,742	14,130	610,326	1,172,441	7,743	--
186	Virden	T	1,451,677	--	391,128	--	1,897,229	118,453	2,406,810	3,858,487	30,939	3,940
187	Winnipeg Beach	T	651,124	--	50,878	--	1,108,915	24,326	1,184,119	1,835,243	53,513	--
Populations over 5,000												
188	Brandon	C	28,426,869	--	2,194,695	--	24,713,576	2,024,224	28,932,495	57,359,364	1,817,823	67,280
189	Dauphin	C	4,549,644	--	542,635	--	5,240,679	495,466	6,278,780	10,828,424	50,012	10,273
190	Flin Flon	C	3,857,212	--	578,978	--	2,455,766	3,808,502	6,843,246	10,700,458	51,870	148,245
191	Morden	C	4,399,180	--	676,580	1,699,794	2,355,825	212,701	4,944,900	9,344,000	255,500	4,160
192	Portage la Prairie	C	6,822,830	--	543,321	--	7,031,115	776,795	8,351,231	15,174,061	87,588	--
193	Selkirk	C	5,997,373	--	661,649	--	5,886,670	956,706	7,505,025	13,502,398	89,490	238,897
194	Steinbach	C	9,859,282	--	1,131,947	2,064,592	3,686,281	123,306	7,006,126	16,865,408	1,168,101	117,956
195	The Pas	C	3,967,640	--	495,739	14,896	3,863,580	731,640	5,105,915	9,073,555	8,328	--
196	Thompson	C	9,720,578	--	1,098,243	--	6,251,371	4,810,961	12,160,575	21,881,153	339,906	344,122
197	Winkler	C	7,010,712	--	1,316,259	3,053,038	2,117,807	74,810	6,561,914	13,572,626	443,659	68,158
Total Urban Municipalities			123,351,995	--	14,183,813	12,406,074	106,599,191	19,167,731	152,356,809	275,708,804	6,557,668	1,329,163
198	Winnipeg	C	465,001,000	--	1,352,000	28,622,000	395,410,000	16,417,000	441,801,000	906,802,000	--	56,508,000

GENERAL OPERATING FUND REVENUE FOR THE YEAR ENDED DECEMBER 31, 2008

Unconditional Transfers ¹	Conditional Transfers	Licences Permits & Parking Meters	Fines	Sales of Services	Sale of Goods	Rents	Returns on Investments	Tax Penalties	Miscellaneous	Transfer From Own Funds	Total Municipal Revenue	#
26,294	14,594	1,145	--	32,174	200	300	8,576	4,334	14,341	43,665	369,998	118
27,732	24,555	733	--	2,295	6,376	--	4,888	2,370	200	12,868	315,307	119
42,403	57,473	180	234	43,269	--	15,537	1,485	19,048	3,867	178,334	1,008,127	120
23,129	10,037	693	--	8,980	--	40	2,164	3,336	2,961	2,000	209,620	121
29,029	11,572	50	--	28,534	202	2,760	5,456	2,225	5,267	--	324,594	122
162,372	1,169,094	5,477	--	773,691	11,517	18,818	67,369	57,443	21,160	--	3,985,544	123
28,020	149,558	1,302	--	75,794	351	2,134	1,145	7,195	16,981	6,500	608,719	124
171,384	51,486	1,325	3,247	19,304	5,760	10,230	5,134	23,334	52,789	38,220	1,271,845	125
44,826	79,971	12,129	--	19,453	554	--	11,135	12,210	11,288	15,147	1,304,890	126
31,531	27,645	3,071	20	15,179	800	27,658	4,535	1,772	14,514	65,596	493,474	127
44,653	27,498	4,459	--	50,819	1,521	6,898	8,700	12,933	3,858	15,860	927,656	128
31,243	13,523	1,050	--	2,262	474	15,998	2,317	3,658	240	--	366,089	129
22,956	20,162	40	--	--	--	25,317	858	5,453	973	--	209,223	130
134,429	36,915	2,485	8,106	8,294	--	8,195	4,689	11,150	14,520	--	767,768	131
142,890	69,859	1,200	2,937	41,179	17,285	18,277	9,166	17,913	27,599	--	1,171,999	132
41,430	30,702	--	60	33,071	6,488	5,011	283	4,411	--	--	542,658	133
23,984	90,868	514	--	156,893	997	7,404	158	2,322	17,690	17,217	832,148	134
147,882	47,887	3,130	732	73,847	348	10,516	--	8,786	28,740	--	944,259	135
38,035	15,883	60	--	4,365	3,196	--	3,578	4,874	5,960	--	398,788	136
145,158	24,207	8,328	1,591	14,457	21,738	2,886	18,537	11,209	20,373	21,480	935,016	137
28,020	31,398	195	--	330,344	1,138	3,441	3,333	5,875	13,434	17,531	738,882	138
36,020	128,408	1,354	2,428	75,595	384	14,952	116	44,641	191,502	196,704	1,422,203	139
46,092	96,102	409	--	37,150	5,385	8,874	11,778	54,715	103,269	26,000	1,002,227	140
161,847	59,356	1,660	1,549	13,955	16,864	14,872	9,632	13,452	1,000	10,000	774,353	141
65,239	19,924	1,496	--	--	4,502	690	5,614	15,586	15,772	34,055	765,663	142
33,027	14,727	1,602	50	9,183	--	3,000	3,222	3,654	2,495	21,400	342,386	143
33,603	31,820	691	215	39,524	--	2,700	1,062	4,664	14,362	25,177	384,577	144
51,418	46,624	429	--	17,216	--	60,288	1,911	1,123	8,293	--	599,667	145
25,891	17,528	2,079	--	3,030	6	9,608	6,494	3,851	11,337	--	233,528	146
41,257	44,084	306	--	10,427	--	59,122	4,015	5,648	24,798	20,000	674,045	147
114,443	100,115	9,238	1,228	72,744	--	844	7,700	9,711	15,900	39,000	843,752	148
28,942	29,035	335	--	25,696	12,210	766	3,863	4,982	12,769	14,000	306,785	149
35,905	60,199	526	--	11,577	--	6,940	1,891	11,739	14,338	--	491,769	150
36,423	26,787	1,965	--	14,446	--	21,916	3,586	6,687	15,829	24,832	556,910	151
38,840	54,704	1,736	--	37,505	32,800	--	5,560	3,755	54,712	165,032	788,169	152
29,252	10,710	197	--	809	--	5,700	2,280	3,672	7,769	--	199,703	153
147,882	35,277	9,474	1,819	45,241	--	100	4,232	923	8,269	51,534	995,139	154
196,101	38,039	2,390	1,169	85,094	750	48,375	11,106	12,182	59,455	100,229	1,147,206	155
44,130	167,529	1,976	580	68,072	--	8,769	14,677	9,971	18,617	48,000	966,775	156
147,541	174,640	16,987	957	93,340	27,500	54,728	20,076	21,742	61,359	190,995	1,982,836	157
29,862	15,350	5,375	--	--	--	19,333	2,718	2,916	8,232	20,504	367,798	158
42,178	70,281	580	100	53,498	--	1,800	12,901	1,932	14,569	--	613,781	159
16,453	22,405	--	--	--	2,302	3,512	1,296	862	95,075	--	233,810	160
35,790	43,153	138	--	24,520	30,080	--	3,782	835	12,367	--	354,232	161
41,142	54,393	480	255	15,228	--	4,849	5,078	10,582	233,016	--	793,712	162
665,085	117,286	32,017	6,631	1,451,329	31,226	30,802	45,257	18,397	--	389,168	6,003,496	163
178,877	56,779	2,281	5,537	39,853	--	26,650	13,569	14,339	19,465	29,090	1,246,425	164
485,759	231,883	1,976	12,679	650,230	--	25,259	67,861	24,177	--	187,278	3,761,700	165
259,940	79,987	2,597	5,918	1,211	--	5,106	2,254	11,863	14,771	13,456	1,456,473	166
260,792	56,048	12,747	3,931	42,139	1,875	15,513	16,471	9,949	20,745	55,000	1,432,308	167
462,163	234,551	109,852	--	104,470	33,204	6,352	9,446	8,998	5,686	--	2,973,584	168
239,411	3,320,380	9,087	2,625	191,247	--	113,859	805	9,023	13,536	--	4,072,576	169
182,716	55,417	70	8,539	55,713	24,077	8,470	--	8,483	3,060	--	1,285,282	170
183,986	51,607	3,376	6,888	58,514	16,829	19,665	8,828	19,052	12,418	222,632	1,472,879	171
426,324	125,229	3,232	9,075	50,439	53,678	24,786	7,498	12,404	20,624	308,844	3,627,818	172
284,803	93,412	6,376	19,040	140,401	--	13,380	6,700	30,871	122,825	168,000	2,514,125	173
566,652	343,223	2,954	21,853	164,225	2,508	118,622	97,275	23,583	15,865	5,000	3,973,433	174
424,621	159,075	58,332	1,928	165,423	101,218	--	19,678	37,219	228,573	--	3,212,134	175
251,936	45,413	30,829	1,164	134,423	--	--	16,398	5,063	156,261	107,256	3,004,407	176
219,924	87,240	8,291	3,396	7,554	75,200	29,000	21,339	14,719	35,062	1,091,886	2,696,052	177
208,169	92,789	9,987	2,511	72,471	22,636	4,535	6,162	8,883	29,528	--	1,236,715	178
289,743	123,217	12,714	5,738	37,477	5,300	67,993	26,002	34,415	43,157	304,050	2,380,643	179
309,749	137,161	6,756	10,853	138,247	10,675	8,061	22,595	14,333	5,855	113,281	2,037,118	180
266,241	96,004	20,772	16,017	104,721	--	2,090	7,701	13,443	46,848	--	1,857,201	181
306,772	110,902	4,854	4,928	131,310	21,566	51,130	13,982	15,964	103,945	97,000	2,105,101	182
750,235	193,023	30,789	16,049	752,346	537	35,705	50,733	36,022	1,088,124	528,440	5,584,695	183
678,933	129,574	15,722	26,032	293,353	1,486	6,074	29,474	59,571	12,503	--	4,227,120	184
210,018	67,272	932	3,812	7,042	--	127,356	4,220	32,244	51,152	--	1,122,117	185
517,605	132,237	31,604	20,661	2,390,903	327,800	65,507	88,812	18,671	129,828	361,077	6,526,394	186
178,195	41,867	9,224	307	60,515	--	13,970	21,911	25,218	22,101	--	1,610,940	187
7,655,771	6,887,019	2,188,901	443,306	7,769,152	--	452,583	30,899	290,235	1,293,056	1,995,912	59,824,432	188
1,409,414	626,193	68,865	54,634	672,226	27,785	142,713	23,599	52,492	474,199	257,238	10,148,423	189
1,080,006	297,994	30,031	39,853	760,609	--	289,927	53,809	70,641	326,650	--	9,992,881	190
1,177,460	634,417	11,086	26,355	1,136,188	5,063	135,903	88,157	35,187	94,532	76,800	8,625,708	191
2,282,747	1,072,590	47,393	247,877	1,528,487	380,772	196,331	78,683	86,472	195,313	620,813	15,176,297	192
1,694,789	406,866	32,971	63,591	1,079,887	47,361	24,162	169,675	91,866	367,135	24,657	11,836,372	193
1,967,958	329,518	267,316	50,382	2,909,823	13,601	292,427	154,977	40,174	71,379	30,000	14,419,738	194
1,022,154	163,493	21,410	30,288	1,595,263	8,000	--	9	99,998	28,285	579,041	8,662,181	195
2,454,507	1,313,254	153,950	144,498	1,995,005	20,122	461,110	82,451	87,703	1,786,535	2,552,686	23,896,424	196
1,582,551	247,356	31,561	77,300	657,056	290,300	22,376	373,346	28,426	256,294	--	10,640,027	197
33,993,684	21,526,353	3,388,944	1,421,203	29,837,306	1,734,547	3,370,175	1,968,672	1,861,771	8,348,300	11,548,254	279,242,849	
75,069,000	17,140,000	17,206,000	17,531,000	48,889,000	21,141,000	550,000	6,658,000	6,308,000	135,184,000	--	843,985,000	198

¹ Includes General Assistance Payments, General Support Grants, VLT Revenue

² Unconditional transfers less \$23,650,000 re: transfer of municipal social assistance program April 1, 1999 to the Province of Manitoba from the City of Winnipeg on a cost neutral basis.

³ Sale of Winnipeg Hydro to Manitoba Hydro. Province provides City with payment of \$25M per annum in 2002 - 2006, \$20M per annum in 2007 - 2010 and \$16M in 2011 and in perpetuity.

2,224,865	2,717,111	121,420	24,381	4,087,491	837,573	544,977	415,893	696,435	1,875,762	2,678,391	52,951,673	
7,328,849	7,849,383	609,385	88,213	5,150,234	3,006,375	1,179,460	1,179,229	1,614,064	7,901,092	5,939,857	125,611,265	
7,217,654	4,222,374	1,736,649	136,040	4,4								

GENERAL OPERATING FUND EXPENDITURE FOR THE YEAR ENDED DECEMBER 31, 2008

#	Rural Municipalities	Type	Fiscal					General Government				Protective
			Education	Other Governments	Transfer To Own Funds	Debt Charges	Total Fiscal	Legislative	Administration	Other	Total	Police
Populations under 1,000												
1	Albert	RM	371,398	--	128,147	5,065	133,212	19,200	112,291	51,844	183,335	--
2	Archie	RM	882,805	--	326,781	10,550	337,331	34,095	130,415	34,946	199,456	--
3	Arthur	RM	796,403	--	89,908	12,967	102,875	24,489	113,828	28,526	166,843	--
4	Birtle	RM	504,597	--	205,872	--	205,872	26,807	139,004	42,513	208,324	--
5	Blanshard	RM	1,063,506	--	222,701	1,228	223,929	55,589	124,571	62,689	243,119	101
6	Brenda	RM	1,024,764	--	90,702	3,513	94,215	21,299	127,388	45,724	194,411	--
7	Cameron	RM	581,497	--	322,108	23,032	345,140	27,444	94,079	12,644	134,167	--
8	Clanwilliam	RM	355,049	--	107,729	4,590	112,319	19,521	98,517	21,558	139,596	--
9	Daly	RM	600,812	--	210,084	8,075	218,159	33,702	133,414	67,958	235,074	--
10	Edward	RM	707,515	77,500	305,672	14,568	397,740	47,156	103,633	20,431	171,220	--
11	Ellice	RM	344,859	--	189,988	5,754	195,742	15,294	53,321	30,138	98,753	--
12	Eriksdale	RM	381,922	--	217,027	--	217,027	41,441	133,545	12,531	187,517	--
13	Ethelbert	RM	266,797	--	25,548	48,182	73,730	19,836	108,202	14,976	143,014	--
14	Gilbert Plains	RM	864,291	--	402,720	20,945	423,665	36,277	149,790	64,181	250,248	--
15	Glenella	RM	319,028	21,500	115,504	12,023	149,027	26,330	83,377	36,433	146,140	--
16	Glenwood	RM	1,375,498	--	114,015	37,654	151,669	35,995	129,079	48,561	213,635	--
17	Grandview	RM	661,501	--	368,526	12,536	381,062	40,999	192,540	42,255	275,794	--
18	Hamiota	RM	1,161,367	--	191,721	--	191,721	62,528	148,321	35,842	246,691	--
19	Harrison	RM	523,603	--	198,485	19,795	218,280	49,785	123,071	61,938	234,794	--
20	Hillsburg	RM	308,647	--	122,385	29,233	151,618	34,293	87,943	21,808	144,044	--
21	Lakeview	RM	184,865	--	92,705	576	93,281	21,902	103,933	56,393	182,228	5,427
22	Langford	RM	634,026	--	150,921	34,220	185,141	31,900	69,522	31,481	132,903	3,417
23	Lansdowne	RM	454,223	--	139,285	55,226	194,511	35,816	115,947	31,850	183,613	--
24	Lawrence	RM	369,375	--	64,635	36,557	101,192	26,795	112,742	24,870	164,407	--
25	Louise	RM	968,003	--	423,824	14,166	437,990	48,372	152,565	33,204	234,141	--
26	McCreary	RM	383,487	--	52,329	--	52,329	31,800	82,711	23,212	137,523	319
27	Miniota	RM	1,585,336	--	229,650	39,231	268,881	53,628	180,121	58,130	291,879	--
28	Minto	RM	396,940	--	80,550	9,239	89,789	38,945	80,120	28,756	147,821	--
29	Morton	RM	1,116,187	--	261,079	29,527	290,606	39,978	141,338	34,581	215,897	--
30	Mossey River	RM	375,721	--	312,868	3,777	316,645	36,187	83,114	53,021	172,322	100
31	Mystery Lake	LGD	122,656	--	308,372	--	308,372	--	96,158	3,089	99,247	--
32	Ochre River	RM	683,152	15,685	125,470	38,881	180,036	29,682	131,799	43,375	204,856	--
33	Odanah	RM	617,110	--	69,047	--	69,047	36,891	91,268	28,144	156,303	--
34	Riverside	RM	560,803	--	223,964	2,966	226,930	32,702	119,546	40,905	193,153	--
35	Roblin	RM	497,961	9,196	138,735	8,785	156,716	49,733	159,341	212,821	421,895	--
36	Rosburn	RM	362,141	--	242,645	881	243,526	36,955	152,710	48,818	238,483	--
37	Russell	RM	781,880	--	63,847	--	63,847	49,681	108,882	60,693	219,256	--
38	Ste. Rose	RM	540,705	25,300	78,629	5,813	109,742	31,601	173,046	35,958	240,605	--
39	Saskatchewan	RM	1,035,813	--	199,361	--	199,361	24,750	110,577	42,095	177,422	--
40	Shellmouth-Boutton	RM	836,799	27,011	249,308	--	276,319	50,110	179,755	40,962	270,827	--
41	Shoal Lake	RM	565,622	--	167,667	34,798	202,465	66,434	154,198	12,226	232,858	--
42	Sifton	RM	1,092,928	--	155,881	--	155,881	35,400	148,409	134,212	318,021	--
43	Silver Creek	RM	358,687	15,629	148,433	29,156	193,218	50,339	92,243	51,861	194,443	--
44	South Cypress	RM	1,575,694	--	106,589	6,512	113,101	66,937	154,481	77,257	298,675	--
45	Strathclair	RM	498,393	24,466	131,858	--	156,324	22,225	145,171	96,255	263,651	--
46	Strathcona	RM	503,534	--	262,389	13,867	276,256	15,881	125,944	104,238	246,063	--
47	Victoria Beach	RM	1,572,666	--	326,676	44,548	371,224	42,228	191,354	8,501	242,083	165,520
48	Whitewater	RM	638,445	38,438	375,941	--	414,379	29,841	122,981	28,336	181,158	--
49	Winchester	RM	731,116	--	333,434	22,941	356,375	26,784	179,780	79,441	286,005	--
50	Woodworth	RM	648,169	38,536	160,326	19,195	218,057	71,130	132,162	37,524	240,816	--
Populations 1,000 - 5,000												
51	Alexander	RM	3,965,261	--	1,719,743	21,373	1,741,116	190,145	483,745	119,977	793,867	54,304
52	Alonsa	RM	753,323	23,612	335,909	21,610	381,131	72,141	147,923	39,433	259,497	--
53	Argyle	RM	855,082	--	130,932	15,172	146,104	30,557	166,744	61,345	258,646	--
54	Armstrong	RM	772,284	--	426,864	--	426,864	41,947	163,937	82,293	288,177	--
55	Bifrost	RM	1,427,871	--	339,024	200,639	539,663	72,792	217,178	163,417	453,387	--
56	Brokenhead	RM	2,639,750	199,600	1,239,048	108,461	1,547,109	103,417	364,359	57,949	525,725	--
57	Cartier	RM	2,752,909	103,500	674,077	129,212	996,789	67,691	301,997	103,151	472,839	--
58	Coldwell	RM	708,022	73,490	164,942	10,000	248,432	58,287	133,679	25,403	217,369	--
59	Cornwallis	RM	2,059,399	--	637,689	4,432	642,121	64,969	257,676	82,190	404,835	38,447
60	Dauphin	RM	1,898,406	--	665,447	98,800	764,247	78,919	244,150	36,586	359,655	--
61	De Salaberry	RM	2,440,689	203,846	460,473	37,223	701,542	51,600	286,739	242,123	580,462	--
62	Dufferin	RM	2,049,466	--	611,668	82,192	693,860	89,202	227,712	67,734	384,648	--
63	Elton	RM	1,711,041	--	166,867	--	166,867	60,689	118,915	77,847	257,451	--
64	Fisher	RM	1,126,694	85,000	171,205	27,335	283,540	65,161	243,512	67,780	376,453	--
65	Franklin	RM	1,905,384	--	615,392	18,584	633,976	101,223	233,000	164,299	498,522	--
66	Grahamdale	RM	910,068	--	250,502	--	250,502	59,648	207,796	68,961	336,405	--
67	Grey	RM	1,515,397	98,940	527,442	95,783	722,165	73,758	286,418	854	361,030	--
68	Headingley	RM	3,510,712	--	898,652	1,939	900,591	52,914	451,198	5,401	509,513	--
69	Kelsey	RM	1,280,076	--	441,161	19,924	461,085	69,390	285,203	109,918	464,511	--
70	Killamey-Turtle Mountain	M	2,423,844	--	2,190,489	416,156	2,607,005	107,233	305,820	55,685	468,738	296,569
71	La Broquerie	RM	2,356,505	190,354	629,895	473,950	1,294,199	127,744	510,510	83,111	721,365	58
72	Lac du Bonnet	RM	3,734,551	--	845,318	132,446	977,764	76,143	385,525	70,378	532,046	--
73	Lorne	RM	2,546,963	--	362,239	35,256	397,495	56,250	187,443	128,969	372,662	--
74	Minitonas	RM	1,459,675	--	314,186	44,177	358,363	33,384	135,180	40,794	209,348	--
75	Montcalm	RM	1,545,287	77,000	439,051	8,529	536,580	59,720	187,043	64,197	310,963	--
76	Morris	RM	2,457,003	132,000	647,945	200,278	980,223	57,500	342,912	44,631	445,173	--
77	Mountain	RM	623,952	107,422	93,526	13,460	214,408	107,444	222,178	68,498	398,120	--
78	North Cypress	RM	5,620,754	--	209,691	36,032	245,723	44,775	197,814	82,068	324,657	--
79	North Norfolk	RM	2,805,628	53,195	527,715	51,369	632,279	98,085	257,595	35,053	390,733	--
80	Oakland	RM	1,231,916	--	160,323	--	160,323	41,615	156,024	51,389	249,028	--
81	Park	RM	1,165,335	--	89,630	--	89,630	52,374	320,059	35,756	408,189	--
82	Pembina	RM	2,128,938	81,650	655,737	--	737,387	60,954	235,623	23,837	320,414	--
83	Piney	RM	1,180,424	--	68,427	--	68,427	29,937	169,581	55,979	255,497	176
84	Pipestone</											

GENERAL OPERATING FUND EXPENDITURE FOR THE YEAR ENDED DECEMBER 31, 2008

Protective (continued)			Transportation	Environmental Health	Public Health and Social Welfare	Environmental Planning	Economic Development	Recreational & Cultural	Total Municipal Expense	Surplus or (Deficit)	Total	#
Fire	Other	Total										
35,515	5,478	40,993	384,074	11,431	906	3,960	24,814	19,995	802,720	3,472	806,192	1
23,643	10,478	34,121	409,942	13,037	1,533	30,030	24,673	10,548	1,060,671	(17,241)	1,043,430	2
29,800	4,434	34,234	345,235	7,443	1,505	771	53,943	38,277	764,186	2,212	766,398	3
38,886	4,046	42,932	679,705	17,494	10,088	2,589	36,695	44,047	1,247,949	(40,047)	1,207,902	4
25,151	2,764	28,016	455,873	38,740	7,967	9,995	122,639	35,304	1,165,582	61,421	1,227,003	5
41,485	5,722	47,207	509,278	59,859	17,075	440	38,789	49,265	1,010,539	6,000	1,016,539	6
17,338	10,284	27,622	322,926	17,917	4,042	5,970	65,921	32,993	956,698	93,648	1,050,346	7
20,066	2,932	22,998	186,726	33,765	3,140	7,591	8,295	27,239	541,669	36,517	578,186	8
20,517	3,240	23,757	260,084	24,710	4,513	11,639	57,770	28,951	864,657	17,580	882,237	9
47,338	9,939	57,277	327,099	28,032	7,313	5,553	39,130	51,508	1,084,872	50,966	1,135,838	10
15,227	--	15,227	171,196	8,879	1,153	5,212	13,236	7,294	516,692	9,222	525,914	11
33,222	31,574	64,796	273,096	71,156	13,833	12,074	46,756	33,047	919,302	6,978	926,280	12
22,896	3,958	26,854	222,864	12,013	1,831	2,571	34,404	5,000	522,281	--	522,281	13
30,943	17,982	48,925	660,523	10,173	3,505	5,043	67,895	87,484	1,557,461	252,757	1,810,218	14
23,817	19,396	43,213	210,960	24,763	2,042	1,831	24,598	19,965	622,539	(34,431)	588,108	15
31,241	1,856	33,097	539,786	50,194	31,231	224	1,914,225	52,949	1,164,210	90,428	1,254,638	16
26,494	46,571	73,065	429,489	25,735	53,472	4,000	34,479	83,204	1,360,300	100,756	1,461,056	17
26,715	4,319	31,034	523,617	18,164	15,204	7,000	58,845	51,797	1,144,073	17,196	1,161,269	18
47,307	4,676	51,983	496,655	76,485	370	21,318	52,089	15,178	1,167,152	81,123	1,248,275	19
14,022	3,861	17,883	270,671	7,808	1,166	2,827	10,491	24,832	631,340	(18,767)	612,573	20
9,179	968	10,147	222,931	27,446	--	4,718	24,099	6,196	576,473	6,634	583,107	21
35,746	1,566	37,312	40,729	275,293	41,748	9,054	20,839	18,157	726,980	52,363	779,343	22
21,810	7,603	29,413	407,923	30,527	8,332	3,013	40,819	88,269	986,420	16,102	1,002,522	23
24,182	3,028	27,210	344,611	10,122	23	3,894	39,829	15,968	707,256	29,302	736,558	24
47,253	12,819	60,072	597,348	148,193	14,338	4,694	92,910	45,891	1,635,577	104,828	1,740,405	25
15,649	6,357	22,006	225,043	17,793	2,193	2,500	57,352	41,407	558,465	23,139	581,604	26
51,506	4,188	55,694	527,508	77,433	11,761	8,000	60,091	37,612	1,338,869	--	1,338,869	27
18,009	3,978	21,987	275,324	11,451	1,106	3,068	22,202	24,729	597,477	25,222	622,699	28
30,979	4,177	35,156	546,006	22,379	7,947	3,196	131,279	158,335	1,410,801	--	1,410,801	29
20,521	2,809	23,330	230,895	19,986	1,007	2,575	27,657	6,233	800,750	68,136	868,886	30
--	--	--	1,216,134	581,468	--	--	--	--	2,205,221	512,814	2,718,035	31
39,588	6,904	46,492	226,917	30,038	380	10,275	77,716	37,464	814,174	99,065	913,239	32
16,145	3,639	19,784	280,009	11,996	4,357	2,484	28,585	19,834	592,399	36,277	628,676	33
26,509	8,267	34,776	280,027	44,570	522	7,018	65,254	24,364	876,614	16,716	893,330	34
19,362	4,518	23,880	342,680	29,770	5,589	500	46,237	52,888	1,080,155	2,027	1,082,182	35
39,681	2,904	42,585	371,559	23,757	5,184	3,618	69,725	60,590	1,059,027	87,977	1,147,004	36
69,608	4,497	74,105	342,596	19,044	6,152	1,218	30,957	31,739	788,914	128,085	916,999	37
28,000	6,093	34,093	277,127	24,126	3,833	3,000	69,979	67,161	829,666	61,046	890,712	38
23,920	120	24,040	344,276	19,361	712	7,000	18,880	15,410	806,462	5,553	812,015	39
43,587	2,718	46,305	603,329	9,207	350	2,300	56,155	--	1,264,792	51,870	1,316,662	40
25,416	6,764	32,180	507,034	20,608	5,713	(2,880)	44,146	323,579	1,365,703	13,001	1,378,704	41
87,705	57,639	145,344	437,256	85,390	394	1,175	83,698	24,096	1,251,255	67,530	1,318,785	42
30,063	1,401	31,464	376,329	15,843	--	1,208	29,443	14,293	856,241	53,072	909,313	43
32,950	2,419	35,369	379,461	31,845	10,951	9,240	78,410	41,501	998,553	20,897	1,019,450	44
36,340	8,172	44,512	422,000	65,159	7,234	15,450	14,426	57,058	1,045,814	44,735	1,090,549	45
34,228	5,748	39,976	373,706	52,187	625	4,729	14,389	29,686	1,037,617	(44,688)	992,929	46
129,508	82,713	377,741	277,929	134,102	6,145	113,675	--	146,649	1,669,548	--	1,669,548	47
34,166	6,409	40,575	374,875	32,291	2,540	17,573	32,095	35,356	1,130,842	(58,863)	1,071,979	48
32,688	5,564	38,252	407,853	32,709	30,210	--	117,560	188,797	1,457,761	53,521	1,511,282	49
36,077	3,407	39,484	422,501	61,577	5,594	10,957	35,003	35,622	1,069,611	31,098	1,100,709	50
193,880	71,404	319,588	1,205,148	311,539	35,683	44,291	25,000	59,900	4,536,132	1,892	4,538,024	51
75,118	21,951	97,069	347,842	83,104	14,162	4,338	126,909	5,129	1,319,181	32,058	1,351,239	52
41,419	21,975	63,394	586,497	62,911	706	30,788	28,465	28,545	1,206,056	174,590	1,380,646	53
85,516	13,162	98,678	751,503	65,640	10,940	8,842	63,593	500	1,714,737	(4,848)	1,709,889	54
100,005	89	100,094	1,121,003	52,735	3,656	--	81,678	73,512	2,425,728	9,612	2,435,340	55
115,775	52,179	167,954	1,770,512	240	9,286	65,332	21,810	96,745	4,204,713	250	4,204,963	56
122,397	56,164	178,561	1,250,087	54,602	57,834	12,274	82,507	76,468	3,181,961	6,853	3,188,814	57
42,575	28,024	70,599	319,334	113,562	7,697	46,455	25,876	52,985	1,102,309	93,303	1,195,612	58
168,846	24,381	231,674	809,459	156,403	16,317	35,532	12,570	8,552	2,317,463	1,022,648	3,340,111	59
145,311	47,954	193,265	1,135,388	94,489	1,375	13,045	199,048	364,794	3,125,306	19,139	3,144,445	60
68,663	80,922	149,585	870,317	130,596	4,079	1,365	142,312	103,192	2,683,450	47,313	2,730,763	61
56,847	24,114	80,961	1,340,114	32,134	17,764	--	115,007	236,122	2,900,610	90,294	2,990,904	62
58,823	2,863	61,686	427,082	50,640	1,653	37,575	23,176	584	1,026,714	(40,080)	986,634	63
46,278	14,644	60,922	535,129	89,355	15,963	26,385	131,691	16,466	1,535,904	25,795	1,561,699	64
79,699	27,907	107,606	919,996	190,007	952	5,480	44,891	15,000	2,416,430	18,976	2,435,406	65
47,060	9,857	56,917	517,358	75,281	15,197	--	21,318	15,129	1,288,107	55,915	1,344,022	66
66,948	25,679	92,627	1,094,182	77,222	2,814	--	76,149	62,000	2,488,189	109,523	2,597,712	67
175,035	14,800	189,835	893,489	97,514	77	109,043	134,669	272,295	3,106,926	45,510	3,152,436	68
82,096	136,673	218,769	1,645,139	102,807	62,096	2,937	85,582	171,675	3,214,601	90,302	3,304,903	69
99,847	16,097	412,513	767,526	300,923	23,759	45,658	130,671	681,602	5,438,395	157,011	5,595,406	70
116,933	109,008	225,999	781,072	86,591	912	6,806	(13,100)	128,660	3,232,504	38,337	3,270,841	71
85,376	37,554	122,930	1,434,367	161,154	13,900	17,737	55,481	149,468	3,464,847	25,000	3,489,847	72
84,825	6,435	91,260	892,476	98,502	1,303	19,954	85,908	83,859	2,043,419	111,384	2,154,803	73
25,093	8,000	33,093	1,048,030	26,946	--	14,938	25,188	47,714	1,790,871	--	1,790,871	74
68,159	21,255	89,414	758,831	85,740	3,748	4,057	45,172	103,056	1,925,570	1,654	1,927,224	75
112,965	81,149	194,114	1,496,750	78,336	6,053	80,223	68,323	137,352	3,475,547	21,331	3,496,878	76
60,220	14,569	74,789	288,311	81,630	17,911	2,670	108,497	31,537	1,217,873	(72,640)	1,145,233	77
46,219	8,553	54,772	935,213	101,741	10,349	14,730	55,091	308,437	2,050,713	9,462	2,060,175	78
88,225	22,318	110,543	840,442	64,292	9,792	8,845	129,079	91,632	2,277,637	51,553	2,329,190	79
21,835	11,415	33,250	379,212	33,559	951	1,309	18,367	3,500	879,499	77,812	957,311	80
37,147	9,603	46,750	667,714	178,312	14,530	87,596	19,263	54,300	1,566,284	64,540	1,630,824	81
61,391	19,006	80,397	895,163	3,366	9,334	--	61,655	20,335	2,128,051	134,094	2,262,145	82
38,068	9,215	47,283	584,352	56,237	14,9							

GENERAL OPERATING FUND EXPENDITURE FOR THE YEAR ENDED DECEMBER 31, 2008

#	Urban Municipalities	Type	Fiscal					General Government				Protective
			Education	Other Governments	Transfer To Own Funds	Debt Charges	Total Fiscal	Legislative	Administration	Other	Total	
Populations under 1,000												
118	Benito	V	92,896	--	75,869	24,013	99,882	19,477	49,047	37,359	105,883	378
119	Binscarth	V	115,902	--	73,486	1,379	74,865	25,204	65,247	24,975	115,426	600
120	Birtle	T	193,754	--	279,490	8,175	287,665	25,029	126,561	67,427	219,017	3,600
121	Bowsman	V	77,936	--	17,062	2,404	19,466	8,425	66,048	18,011	92,484	350
122	Cartwright	V	81,858	--	33,419	1,119	34,538	17,841	73,047	24,886	115,774	--
123	Churchill	T	829,858	--	483,432	246	483,678	37,965	404,062	1,672,620	2,114,647	--
124	Crystal City	V	134,792	--	49,028	2,089	51,117	12,121	83,783	20,447	116,351	--
125	Deloraine	T	313,247	--	233,221	76,892	310,113	38,727	145,147	151,553	335,427	129,416
126	Dunnottar	V	580,552	--	119,812	--	119,812	38,948	149,566	25,951	214,465	15,810
127	Elkhorn	V	104,500	--	81,580	13,846	95,426	8,850	88,676	78,763	176,289	--
128	Emerson	T	525,429	--	129,836	5,610	135,446	23,151	143,468	63,964	230,583	--
129	Erickson	T	132,827	--	57,104	1,118	58,222	18,052	99,219	12,351	129,622	--
130	Ethelbert	V	66,506	--	15,968	--	15,968	16,200	64,954	14,382	95,536	621
131	Gilbert Plains	T	284,342	--	79,307	629	79,936	23,249	93,367	24,978	141,594	129,416
132	Gladstone	T	234,215	--	329,807	--	329,807	24,400	198,623	86,840	309,863	127,958
133	Glenboro	V	200,251	--	37,548	15,274	52,822	26,565	94,817	33,354	154,736	1,000
134	Grand Rapids	T	340,708	--	120,158	--	120,158	26,595	264,607	30,269	321,471	--
135	Grandview	T	321,991	--	122,573	48,458	171,031	22,139	119,789	27,264	169,192	129,416
136	Gretna	T	170,227	--	71,438	30,095	101,533	20,141	56,615	29,658	106,414	--
137	Hamiota	T	267,991	--	101,980	102,998	204,978	41,403	115,019	36,623	193,045	127,207
138	Hartney	T	99,352	--	95,353	8,533	103,886	17,775	61,228	8,647	87,650	--
139	Leaf Rapids	T	77,755	--	216,806	4,491	221,297	17,820	305,185	29,098	352,103	26,146
140	Lynn Lake	T	71,143	--	90,342	5,640	95,982	11,167	164,831	41,044	217,042	--
141	MacGregor	T	297,346	--	77,666	19,952	97,618	30,316	140,686	20,156	191,158	129,416
142	Manitou	T	264,345	--	99,039	21,454	120,493	23,771	114,531	33,451	171,753	58,927
143	McCreary	V	175,527	--	44,627	11,133	55,760	19,258	65,361	16,838	101,457	--
144	Minitonas	T	137,377	--	89,158	9,068	98,226	11,621	48,416	13,227	73,264	--
145	Notre Dame de Lourdes	V	227,100	--	73,321	117,081	190,402	15,600	68,656	77,160	161,416	--
146	Oak Lake	T	97,261	--	33,928	--	33,928	6,300	69,818	20,346	96,464	--
147	Pilot Mound	T	161,107	--	60,919	--	60,919	20,076	100,173	95,198	215,447	--
148	Plum Coulee	T	264,852	--	235,580	18,520	254,100	24,200	104,211	84,579	212,990	64,130
149	Rapid City	T	97,503	--	66,884	--	66,884	13,743	56,854	35,398	105,995	--
150	Riverton	V	152,856	--	44,318	50,685	95,003	38,843	115,633	41,732	196,208	--
151	Rosburn	T	129,071	--	54,934	27,236	82,170	22,292	97,359	46,933	166,584	--
152	St. Claude	V	199,639	--	345,852	10,677	356,529	17,744	100,695	15,653	134,092	--
153	St. Lazare	V	94,880	--	20,551	2,626	23,177	9,110	36,887	27,379	73,376	--
154	St. Pierre-Jolys	V	362,893	--	148,242	62,798	211,040	36,591	133,397	65,913	235,901	129,416
155	Ste. Rose du Lac	T	450,958	--	210,456	25,787	236,243	30,110	174,891	66,561	271,562	129,416
156	Shoal Lake	T	278,757	--	291,947	32,057	324,004	32,151	94,850	26,495	153,496	500
157	Snow Lake	T	477,276	--	406,601	34,646	441,247	25,077	319,305	187,907	532,289	129,416
158	Somerset	V	156,182	--	52,570	21,615	74,185	13,800	65,638	44,274	123,712	--
159	Treherne	T	214,141	--	81,437	14,264	95,701	20,375	78,188	60,184	158,747	--
160	Waskada	V	48,683	--	20,150	6	20,156	7,200	41,342	12,858	61,400	--
161	Wawanesa	V	158,792	--	46,782	--	46,782	6,102	60,147	22,099	88,348	318
162	Winnipegosis	V	154,154	--	93,446	2,824	96,270	22,314	108,940	62,028	193,282	--
Populations 1,000 - 5,000												
163	Altona	T	2,511,465	--	2,081,759	490,285	2,572,044	105,453	341,492	363,469	810,414	608,149
164	Arborg	T	527,982	--	200,075	213,428	413,503	16,927	134,574	44,490	195,991	131,193
165	Beausejour	T	1,850,332	--	445,494	394,933	840,427	50,755	265,076	60,669	316,500	135,922
166	Boissevain	T	523,870	--	138,785	111,269	250,054	45,604	150,566	39,969	236,139	204,325
167	Carberry	T	572,914	--	267,446	6,855	274,301	30,825	113,605	72,515	216,445	178,245
168	Carman	T	1,395,862	--	587,599	67,618	655,217	56,025	273,814	141,029	470,868	305,102
169	Gillam	T	182,669	--	391,048	1,838	392,886	73,596	511,781	211,195	796,572	406,285
170	Lac du Bonnet	T	797,024	--	287,698	--	287,698	44,693	221,092	82,289	348,074	130,167
171	Melita	T	355,283	--	369,536	43,553	413,089	40,615	117,809	32,690	191,114	129,416
172	Minnedosa	T	1,264,135	--	1,488,758	39,111	1,527,869	81,514	268,095	113,159	462,768	376,826
173	Morris	T	1,012,926	--	545,436	119,574	665,010	51,276	210,085	200,057	461,418	172,889
174	Neepawa	T	1,655,553	--	557,431	158,105	715,536	78,158	339,291	170,086	587,535	461,232
175	Niverville	T	1,446,061	--	738,417	716,658	1,455,075	58,060	234,195	201,305	493,560	172,883
176	Pinawa	LGD	1,930,396	--	780,543	55,974	836,517	56,336	300,111	188,763	545,210	119,192
177	Powerview/Pine Falls	T	1,396,467	--	1,372,102	207,539	1,579,641	59,837	215,696	215,696	298,505	123,972
178	Rivers	T	406,000	--	307,885	57,915	365,800	34,247	176,222	78,602	289,071	218,246
179	Roblin	T	870,952	--	584,753	34,331	619,084	50,947	232,418	50,741	334,106	207,234
180	Russell	T	777,577	--	334,166	148,290	482,456	51,159	261,971	49,739	362,869	207,338
181	Ste. Anne	T	655,711	--	238,755	133,700	372,455	42,310	237,961	38,297	318,568	380,783
182	Souris	T	682,873	--	389,771	81,674	471,445	43,200	160,715	61,838	265,753	203,547
183	Stonewall	T	2,593,059	--	2,223,421	266,400	2,489,821	35,266	405,313	71,515	512,094	413,624
184	Swan River	T	2,747,916	--	828,774	80,897	909,671	60,771	439,930	112,090	612,791	699,183
185	Teulon	T	562,115	--	171,967	35,410	207,377	25,704	175,752	52,276	253,732	129,416
186	Virten	T	1,451,677	--	1,217,151	235,702	1,452,853	81,249	264,144	95,195	404,588	504,774
187	Winnipeg Beach	T	651,124	--	241,399	26,338	267,737	48,923	188,450	42,833	280,206	127,423
Populations over 5,000												
188	Brandon	C	28,426,869	--	14,105,316	463,043	14,568,359	414,563	4,925,690	932,212	6,272,465	10,488,051
189	Dauphin	C	4,549,644	--	1,806,454	981,447	2,787,901	102,530	716,522	341,968	1,161,200	1,462,451
190	Flin Flon	C	3,857,212	--	2,834,971	208,066	3,043,037	230,971	817,237	--	1,048,208	1,028,837
191	Morden	T	4,399,180	--	2,071,873	488,139	2,560,012	147,215	511,607	149,354	808,176	1,022,854
192	Portage la Prairie	C	6,822,830	--	2,963,435	222,486	3,185,921	178,956	1,484,904	163,253	1,827,113	2,687,161
193	Selkirk	C	5,997,373	--	1,947,664	518,441	2,466,105	101,908	764,661	545,791	1,412,360	2,082,965
194	Steinbach	C	9,859,282	--	3,925,297	897,437	4,822,734	154,797	1,433,591	748,155	2,336,543	1,054,569
195	The Pas	T	3,967,640	--	969,586	572,220	1,542,076	77,146	757,614	473,311	1,308,071	1,503,697
196	Thompson	C	9,720,578	--	6,466,613	895,367	7,361,980	208,720	1,671,750	154,541	2,035,011	4,554,269
197	Winkler	C	7,010,712	--	1,588,286	1,538,076	3,126,362	96,518	563,842	330,116	990,476	1,506,921
Total Urban Municipalities			123,351,995	--	60,982,961	11,347,557	72,330,518	4,00				

GENERAL OPERATING FUND EXPENDITURE FOR THE YEAR ENDED DECEMBER 31, 2008

Protective (continued)			Transportation	Environ-mental Health	Public Health and Social Welfare	Environmental Planning	Economic Development	Recreational & Cultural	Total Municipal Expense	Surplus or (Deficit)	Total	#
Fire	Other	Total										
18,088	4,892	23,358	71,442	38,317	22,291	1,344	4,199	10,756	377,472	(7,474)	369,998	118
13,667	1,778	16,045	42,903	17,766	3,163	7,267	8,738	3,160	289,333	25,974	315,307	119
45,431	3,697	52,728	232,005	36,939	14,044	15,465	52,322	81,078	991,263	16,864	1,008,127	120
7,793	3,374	11,517	40,764	15,807	2,282	1,960	1,308	20,238	205,826	3,794	209,620	121
17,362	4,541	21,903	68,661	50,690	3,471	13,925	5,111	21,799	335,872	(11,278)	324,594	122
63,078	13,503	76,581	862,158	200,546	18,414	--	57,853	139,633	3,953,510	32,034	3,985,544	123
18,901	13,089	31,990	81,129	254,534	6,929	12,854	24,201	22,319	601,424	7,295	608,719	124
32,688	15,864	177,968	189,057	79,087	10,482	4,820	34,982	99,709	1,241,645	30,200	1,271,845	125
16,000	58,104	89,914	259,987	563,993	2,048	841	2,800	21,542	1,275,402	29,488	1,304,890	126
10,717	11,543	22,260	61,595	62,899	6,263	11,473	21,089	32,108	489,402	4,072	493,474	127
34,523	30,494	65,017	275,699	48,886	4,706	12,677	3,459	97,281	873,754	53,902	927,656	128
21,633	10,708	32,341	89,088	30,871	2,598	18,306	1,446	24,206	386,700	11,389	398,089	129
8,076	3,202	11,899	62,696	9,307	9,198	6,357	593	6,340	217,894	(8,671)	209,223	130
25,778	15,143	170,337	161,579	63,640	264	3,929	11,708	88,584	721,571	46,107	767,678	131
30,750	9,913	168,621	175,728	83,873	2,610	7,900	2,990	85,337	1,166,729	5,270	1,171,999	132
29,800	6,764	37,564	174,108	37,786	9,086	32,894	12,972	36,820	548,788	(6,130)	542,658	133
50,238	103,748	153,986	177,943	42,570	6,150	--	3,245	10,913	836,436	(4,288)	832,148	134
47,273	4,679	181,368	218,197	43,203	44,300	13,891	21,923	77,397	940,832	3,427	944,259	135
8,081	5,141	13,222	74,560	910	10,319	4,888	23,112	19,239	354,197	44,681	398,878	136
19,206	3,456	149,869	167,489	44,366	12,867	36,014	38,422	54,636	901,686	33,330	935,016	137
20,838	4,949	25,787	149,188	22,452	8,057	12,023	3,919	320,499	733,461	5,421	738,882	138
46,651	13,566	86,363	461,381	19,405	1,028	2,110	172,512	106,004	1,422,203	--	1,422,203	139
88,391	9,917	98,308	268,147	16,597	1,145	52,692	45,034	112,458	907,405	94,822	1,002,227	140
52,834	11,535	193,785	185,061	18,879	4,582	16,982	13,413	47,681	769,159	5,194	774,353	141
25,490	5,449	89,866	269,301	47,000	--	8,965	10,359	47,926	656,663	--	656,663	142
16,209	5,647	21,856	97,345	11,469	1,956	4,131	4,558	40,858	339,930	2,996	342,926	143
24,617	4,089	28,706	119,430	13,666	2,949	6,932	1,353	43,665	388,191	(3,614)	384,577	144
6,636	25,700	32,336	135,134	29,291	6,443	14,175	26,059	40,098	635,354	(35,687)	599,667	145
4,285	8,202	12,487	46,401	16,567	423	1,926	2,966	18,835	229,997	3,531	233,528	146
34,501	24,293	58,794	172,961	82,754	10,458	3,335	26,038	18,758	649,464	24,581	674,045	147
71,425	16,019	151,574	151,190	17,373	8,487	3,304	32,143	44,395	875,556	(31,804)	843,752	148
19,090	331	19,421	57,434	28,815	6,031	5,090	1,022	14,153	304,845	1,940	306,785	149
36,105	5,297	41,402	94,217	36,694	4,159	425	11,559	10,707	490,374	1,395	491,769	150
26,982	8,942	35,924	91,310	22,462	3,383	10,868	32,356	105,611	550,668	6,242	556,910	151
29,659	36,212	65,871	94,790	41,871	4,233	250	24,854	39,141	761,631	26,538	788,169	152
6,019	2,885	8,904	47,378	14,208	3,163	572	5,696	13,514	189,988	9,715	199,703	153
24,060	15,955	169,431	172,438	59,320	26,174	11,816	37,613	61,496	985,229	9,910	995,139	154
28,000	14,204	171,620	209,637	57,105	6,814	22,649	17,343	75,574	1,068,547	78,659	1,147,206	155
61,664	8,018	70,182	146,735	118,804	4,386	3,172	36,588	102,130	959,497	7,278	966,775	156
57,929	--	187,345	385,402	64,712	3,374	26,751	75,038	202,550	1,918,708	64,128	1,982,836	157
14,469	--	14,469	63,235	39,950	756	4,918	13,306	33,226	367,757	41	367,798	158
13,071	16,096	29,167	111,606	31,429	13,521	8,008	43,054	107,799	599,032	14,749	613,781	159
19,800	1,972	21,772	69,153	12,613	1,387	4,213	1,861	15,773	208,328	25,482	233,810	160
14,768	3,052	18,138	56,524	47,557	802	32,583	1,708	22,335	314,777	39,455	354,232	161
38,961	12,703	51,664	189,897	22,305	3,441	4,988	5,919	203,492	771,258	22,454	793,712	162
148,888	78,407	835,444	516,059	290,072	109,102	7,585	127,075	885,653	6,153,448	(149,952)	6,003,496	163
70,220	6,467	207,880	145,409	103,308	33,475	5,756	29,415	108,145	1,242,882	3,543	1,246,425	164
207,821	23,581	547,324	653,898	280,235	15,376	26,985	10,429	855,124	3,606,298	155,402	3,761,700	165
23,752	9,657	237,734	313,987	67,036	9,462	47,883	107,501	183,901	1,453,697	2,776	1,456,473	166
57,454	11,165	246,864	268,382	148,129	22,041	16,324	23,002	214,346	1,430,334	1,974	1,432,308	167
112,086	26,604	443,792	777,290	248,059	11,579	29,748	70,406	263,023	2,969,982	3,602	2,973,584	168
67,731	22,239	496,255	1,122,626	22,599	9,401	25,447	--	1,195,289	4,061,075	11,501	4,072,576	169
57,212	33,472	220,851	244,325	61,479	2,478	6,501	35,660	78,216	1,285,282	--	1,285,282	170
43,387	17,632	190,435	273,277	42,139	18,443	11,516	25,866	226,746	1,392,625	80,254	1,472,879	171
92,876	33,334	503,036	562,281	197,231	31,365	21,484	149,543	171,637	3,627,214	604	3,627,818	172
63,618	38,197	274,704	434,846	134,323	32,944	40,434	45,637	295,765	2,385,081	129,044	2,514,125	173
192,854	68,976	723,062	690,513	284,220	206,192	21,508	118,691	324,434	3,671,691	301,742	3,973,433	174
64,997	49,881	287,761	484,340	166,252	658	87,068	12,110	206,404	3,193,228	18,906	3,212,134	175
44,603	40,121	203,916	553,433	118,679	7,765	3,265	166,690	558,248	2,993,723	10,684	3,004,407	176
21,868	21,017	166,857	442,601	82,609	1,361	22,157	17,520	78,185	2,689,436	6,616	2,696,052	177
20,500	14,208	252,954	141,985	76,194	19,349	12,447	15,935	55,189	1,228,924	7,791	1,236,715	178
53,753	27,704	288,691	448,726	178,926	8,721	25,126	73,338	255,910	2,232,628	148,015	2,380,643	179
91,633	17,854	316,825	423,797	136,092	41,304	13,120	138,472	122,183	2,037,118	--	2,037,118	180
104,957	45,304	531,044	345,944	91,208	2,195	3,836	117,226	59,023	1,841,499	15,702	1,857,201	181
81,616	27,006	312,169	512,362	194,222	14,943	15,907	44,423	242,096	2,072,913	32,188	2,105,101	182
90,294	32,423	536,341	311,519	174,464	67,390	65,009	--	1,158,594	5,315,320	269,375	5,584,695	183
153,175	98,364	950,722	577,276	491,454	144,127	37,913	67,521	386,566	4,178,041	49,079	4,227,120	184
40,885	51,415	190,574	26,389	2,990	11,582	9,596	120,642	1,044,598	77,519	1,122,117	185	
102,881	72,444	680,099	625,078	1,234,942	12,116	20,021	77,125	668,202	5,211,024	1,315,700	6,526,394	186
66,451	54,047	247,921	446,091	110,928	6,001	42,833	10,543	183,725	1,595,985	14,955	1,610,940	187
3,429,600	4,673,927	18,591,578	9,688,061	2,638,741	513,263	1,581,980	261,358	5,708,627	59,824,432	--	59,824,432	188
419,118	174,228	2,055,797	1,306,861	792,576	33,749	175,116	601,520	1,220,985	10,135,525	12,898	10,148,423	189
395,734	188,421	1,612,992	2,096,163	445,706	60,284	41,322	8,425	2,065,014	10,421,151	(428,270)	9,992,881	190
272,897	1,822	1,297,573	791,523	351,898	104,853	111,661	457,978	2,013,539	8,497,213	128,495	8,625,708	191
1,407,855	124,358	4,219,374	1,582,812	660,882	273,286	473,632	271,698	2,259,721	14,754,439	421,858	15,176,297	192
431,571	325,474	2,840,010	2,196,927	595,011	139,855	30,000	83,625	2,000,387	11,764,280	72,092	11,836,372	193
450,250	345,941	1,850,760	1,734,891	1,139,167	88,728	223,877	19,074	2,135,639	14,351,413	68,325	14,419,738	194
257,606	68,205	1,829,508	2,404,852	268,612	66,604	22,840	84,373	905,287	8,432,223	229,958	8,662,181	195
1,297,077	1,262,646	7,113,992	3,020,328	909,096	241,397	99,151	390,801	2,709,610	23,881,366	15,058	23,896,424	196
555,923	14,326	2,077,170	1,873,158	472,367	142,462	213,268	342,947	1,228,309	10,466,519	173,508	10,640,027	197
12,294,680	8,679,533	56,626,811	45,534,278	15								

WATER AND SEWER UTILITY OPERATING FUND BALANCE SHEET AS AT DECEMBER 31, 2008

#	Rural Municipalities	Type	Revenue Fund Assets					Capital Fund Assets					Total
			Cash	Investments	Accounts Receivable	Due From Other Funds	Other	Cash	Accounts Receivable	Due From Other Funds	Fixed and Capital Assets	Other	
Populations under 1,000													
1	Albert	RM	--	--	--	--	--	--	--	--	--	--	
2	Archie	RM	35,731	--	5,492	43,208	--	--	--	--	--	84,431	
3	Arthur	RM	--	--	--	--	--	--	--	--	--	--	
4	Birle	RM	68,486	--	--	--	--	--	--	--	--	68,486	
5	Blanshard	RM	116,394	--	15,508	--	--	--	--	479,566	--	611,468	
6	Brenda	RM	--	--	1,073	--	--	--	--	--	--	1,073	
7	Cameron	RM	--	--	--	--	--	--	--	--	--	--	
8	Clanwilliam	RM	--	--	--	--	--	--	--	--	--	--	
9	Daly	RM	11,948	--	2,782	8,180	--	--	--	32,304	--	55,214	
10	Edward	RM	13,888	7,912	11,948	--	4,417	--	--	345,193	--	383,358	
11	Elice	RM	--	--	--	--	--	--	--	--	--	--	
12	Eriksdale	RM	20,926	--	--	10,974	--	--	--	347,200	--	379,100	
13	Ethelbert	RM	--	--	--	--	--	--	--	--	--	--	
14	Gilbert Plains	RM	5	--	22,410	65,400	4,105	--	--	1,338,612	--	1,430,532	
15	Glenella	RM	14,518	--	335	--	3,108	--	--	1,683	320,603	340,247	
16	Glenwood	RM	--	--	--	--	--	--	--	--	--	--	
17	Grandview	RM	395,901	--	17,599	--	--	--	--	2,807,280	--	3,220,780	
18	Hamiota	RM	--	--	--	--	--	--	--	--	--	--	
19	Harrison	RM	8,416	40,000	34,406	21,868	--	--	--	517,611	--	622,301	
20	Hillsburg	RM	--	--	--	--	--	--	--	--	--	--	
21	Lakeview	RM	91,131	--	8,394	11,697	--	--	--	483,280	6,851	601,353	
22	Langford	RM	244,849	--	10,944	3,085	--	--	--	29,403	--	288,281	
23	Lansdowne	RM	--	--	3,225	670	--	933,960	3,000	484,086	522,384	1,947,325	
24	Lawrence	RM	--	--	--	--	--	--	--	--	--	--	
25	Louise	RM	--	--	--	--	--	--	--	--	--	--	
26	McCreary	RM	--	--	--	--	--	--	--	--	--	--	
27	Miriota	RM	37,712	--	--	--	--	--	--	539,962	--	577,674	
28	Minto	RM	--	--	--	--	--	--	--	--	--	--	
29	Morton	RM	--	--	--	--	--	--	--	--	--	--	
30	Mossey River	RM	--	--	--	--	--	--	--	--	--	--	
31	Mystery Lake	LGD	--	--	--	--	--	--	--	--	--	--	
32	Ochre River	RM	7,810	--	4,579	7,948	--	--	--	412,937	--	433,274	
33	Odanah	RM	290,207	--	12,715	3,742	--	--	--	--	--	306,664	
34	Riverside	RM	53,786	--	59	30,074	--	--	--	2	32,646	116,567	
35	Roblin	RM	--	--	--	--	--	--	--	--	--	--	
36	Rosburn	RM	--	--	--	--	--	--	--	--	--	--	
37	Russell	RM	--	--	--	--	--	--	--	--	--	--	
38	Ste. Rose	RM	22,885	--	7,694	--	105	--	--	515,804	--	546,488	
39	Saskatchewan	RM	--	--	--	--	--	--	--	--	--	--	
40	Shellmouth-Boulton	RM	4,000	--	--	28,314	3,552	--	--	459,751	--	495,617	
41	Shoal Lake	RM	9,723	--	1,447	23,180	--	--	--	90,206	--	124,556	
42	Sifton	RM	--	--	--	--	--	--	--	--	--	--	
43	Silver Creek	RM	89,295	--	9,407	--	800	--	--	599,340	--	698,842	
44	South Cypress	RM	--	--	--	--	--	--	--	--	--	--	
45	Strathclair	RM	31,819	--	35,283	39,662	--	--	--	446,058	233,755	786,577	
46	Strathcona	RM	--	77,233	6,802	1,135	--	--	--	33,616	35,647	154,433	
47	Victoria Beach	RM	20,648	--	12,435	148,050	29	--	28,227	4,714,787	--	4,924,176	
48	Whitewater	RM	3,921	--	3,326	25,535	9,522	--	--	465,382	23,549	531,235	
49	Winchester	RM	--	--	--	4,318	--	--	--	--	--	4,318	
50	Woodworth	RM	--	--	8,328	193,758	--	--	--	89,727	--	291,813	
Populations 1,000 - 5,000													
51	Alexander	RM	54,636	--	10,560	43,402	--	--	--	19,791	--	128,389	
52	Alonsa	RM	--	--	--	--	--	--	--	--	--	--	
53	Argyle	RM	16,100	--	28,322	8,557	926	41	--	334,825	--	388,771	
54	Armstrong	RM	--	--	--	--	--	--	--	--	--	--	
55	Bifrost	RM	--	--	--	--	--	--	--	--	--	--	
56	Brokenhead	RM	21,412	--	37,522	149,628	66,124	--	--	2,841,457	--	3,116,143	
57	Cartier	RM	243,359	--	507,685	95,777	--	--	--	5,193,860	--	6,040,681	
58	Coldwell	RM	16,164	--	--	51,865	--	--	--	483,040	--	551,069	
59	Cornwallis	RM	--	--	--	--	--	--	--	--	--	--	
60	Dauphin	RM	--	--	--	--	--	--	--	--	--	--	
61	De Salaberry	RM	60,853	--	36,232	11,867	--	--	--	2,955,285	--	3,064,237	
62	Dufferin	RM	695	47,404	311,510	242,246	13,405	--	--	6,640,037	--	7,255,297	
63	Elton	RM	--	--	3,861	22,996	--	--	--	406,027	--	432,884	
64	Fisher	RM	5,005	--	3,856	29,715	--	--	--	1,184,367	--	1,222,943	
65	Franklin	RM	53,389	--	67,546	35,569	--	--	--	187,502	--	344,006	
66	Grahamdale	RM	--	--	--	--	--	--	--	--	--	--	
67	Grey	RM	--	3,402	94,366	--	--	182,961	2,399	7,896,138	1,439,738	9,619,004	
68	Headingley	RM	--	--	127,370	697,621	--	--	--	7,156,313	--	7,981,304	
69	Kelsey	RM	837,019	--	23,168	17,017	--	--	1,581	2,516,609	--	3,395,394	
70	Killamey-Turtle Mountain	M	356,673	--	34,795	--	--	--	--	140,555	--	532,023	
71	La Broquerie	RM	--	--	--	12,254	--	--	--	--	--	12,254	
72	Lac du Bonnet	RM	--	--	52,330	--	--	--	--	--	--	52,330	
73	Lorne	RM	--	--	1,761	38,398	--	--	--	50,260	14,760	105,179	
74	Minitonas	RM	--	--	--	--	--	--	--	--	--	--	
75	Montcalm	RM	358,414	--	--	85,174	--	--	8,454	832,753	--	1,284,795	
76	Morris	RM	82,768	--	64,969	104,107	--	--	--	2,984,944	208,660	3,445,448	
77	Mountain	RM	2,592	--	20,488	34,867	--	474,426	251,787	2,007,256	--	2,791,416	
78	North Cypress	RM	--	--	--	--	--	--	--	--	--	--	
79	North Norfolk	RM	128,563	--	19,500	339,383	--	--	--	1,960,404	--	2,447,850	
80	Oakland	RM	--	--	--	--	--	--	--	--	--	--	
81	Park	RM	--	--	--	--	--	--	--	--	--	--	
82	Pembina	RM	212,028	--	5,245	--	--	--	--	46,026	--	263,299	
83	Piney	RM	--	--	--	--	--	--	--	--	--	--	
84	Pipestone	RM	106,095	--	17,035	--	1,171	--	--	860,507	--	984,808	
85	Reynolds	RM	--	--	--	--	--	--	--	--	--	--	
86	Rhineland	RM	--	--	130,428	571,135	1,282	--	--	164,526	--	867,371	
87	Roland	RM	160,107	222,055	24,206	--	--	--	--	1,877,042	--	2,283,410	
88	Rosedale	RM	196,335	--	8,394	22,979	--	--	--	75,237	--	302,945	
89	Rosser	RM	--	--	--	--	--	--	--	98,847	1,618,910	1,717,757	
90	St. Anne	RM	--	--	--	--	--	--	--	--	--	--	
91	St. Francois Xavier	RM	365,262	52,035	37,111	--	--	--	--	3,523,879	--	3,978,287	
92	St. Laurent	RM	--	--	--	--	--	--	--	--	--	--	
93	Shell River	RM	--	--	--	--	--	--	--	--	--	--	
94	Siglunes	RM	124,535	--	8,490	--	255	--	--	1,686,548	--	1,819,828	
95	South Norfolk	RM	14	--	--	22,418	--	--	--	93,478	--	115,910	
96	Stuartburn	RM	29,512	--	--	173,413	--	--	--	--	--	202,925	
97	Swan River	RM	--	--	--	--	--	--	--	--	--	--	
98	Thompson	RM	23,516	--	50,872	424	--	--	--	3,555,501	--	3,630,313	
99	Victoria	RM	8,648	--	3,419	223,961	1,244	--	--	3,008,257	--	3,245,529	
100	Wallace	RM	408,939	--	111,074	843,076	--	551,375	1,259,656	687,958	3,564,140	7,426,216	
101	West. St. Paul	RM	870,128	--	--	127,070	5,447	--	--	745,478	--	1,748,123	
102	Westbourne	RM	175,644	--	2,714	9,236	--	--	--	1,580,687	--	1,768,281	
103	Whitehead	RM	1,035	--	19,804	2,696	--	--	--	841,009	1,083,993	1,948,537	
104	Whitemouth	RM	--	7,239	108,750	259,858	466	--	51,614	594,477	12,105	1,034,509	
105	Woodlands	RM	52,872	--	3,938	32,090	9,037	--	--	310,502	--	408,439	
Populations over 5,000													
106	East St. Paul	RM	567,255	--	--	2,493,976	--	--	--	16,404,159	118,633	19,584,023	
107	Gimli	RM	3,419	--	127,794	488,466	4,789	--	--	2,263,936	188,076	3,076,480	
108	Hanover	RM	--	--	--	448,610	6,622	--	--	1,581,843	(619,285)	2,037,075	
109	Macdonald	RM	2,671,720	198,259	359,071	148,972	--	--	619,285	5,607,488	451,838	9,437,348	
110	Portage la Prairie	RM	31,112	--	2,183,746	5,600	--	--	--	11,354,760	1,723,106	15,298,324	
111	Ritchot	RM	468,890	--	--	316,582	--	--	--	4,299,500	--	5,084,972	
112	Rockwood	RM	276,179	--	47,060	71,006	516	589,945	--	882,106	1,334,592	3,201,404	
113	St. Andrews	RM	--	--	--	--	--	--	--	--	--	--	
114	St. Clements	RM	--	--	--	--	--	--	--	--	--	--	
115	Springfield	RM	1,057	--	99,050	137,444	148	36,894	--	6,388,832	1,185,931	7,849,356	
116	Stanley	RM	--	--	107,705	591,756	--	--	--	11,695	1,595,419	3,104,386	
117	Tache	RM	321,326	--	460,497	486,296	--	--	13,458	3,270,731	768,566	5,320,874	
Total Rural Municipalities			10,907,269	655,539	5,598,435	10,168,305	137,070	41	2,769,561	2,351,156	134,423,944	14,967,009	181,978,329

WATER AND SEWER UTILITY OPERATING FUND BALANCE SHEET AS AT DECEMBER 31, 2008

Revenue Fund Liabilities						Capital Fund Liabilities					Total	#
Accounts Payable	Due To Other Funds	Debture Levies and Other	Total Current Liabilities	Funded Reserves	Nominal Surplus	Accounts Payable	Due To Other Funds	Other Liabilities	Capital Debt	Capital Surplus		
--	--	--	--	--	--	--	--	--	--	--	--	1
--	5,607	--	5,607	35,731	43,093	--	--	--	--	--	84,431	2
--	--	--	--	--	--	--	--	--	--	--	--	3
--	--	85	85	--	68,401	--	--	--	--	--	68,486	4
5,785	64,844	3,675	74,304	20,832	36,766	--	--	--	53,748	425,818	611,468	5
--	3,097	--	3,097	--	(2,024)	--	--	--	--	--	1,073	6
--	--	--	--	--	--	--	--	--	--	--	--	7
--	--	--	--	--	--	--	--	--	--	--	--	8
--	--	--	--	13,884	9,026	--	--	--	32,304	--	55,214	9
521	13,253	--	13,774	7,912	16,479	--	--	--	--	345,193	383,358	10
--	--	--	--	--	--	--	--	--	--	--	--	11
--	--	--	--	20,926	10,974	--	--	--	--	347,200	379,100	12
--	--	--	--	--	--	--	--	--	--	--	--	13
70,592	21,079	--	91,671	--	249	--	65,400	--	478,417	794,795	1,430,532	14
--	1,263	--	1,263	14,518	2,180	--	--	--	11,083	311,203	340,247	15
--	--	--	--	--	--	--	--	--	--	--	--	16
--	--	--	--	345,718	67,782	--	--	--	175,392	2,631,888	3,220,780	17
--	--	--	--	--	--	--	--	--	--	--	--	18
--	73,861	--	73,861	34,504	(3,675)	--	--	--	221,752	295,859	622,301	19
--	--	--	--	--	--	--	--	--	--	--	--	20
--	--	--	--	82,824	28,398	--	--	--	76,548	413,583	601,353	21
--	19,792	--	19,792	210,591	28,495	--	--	--	29,402	1	288,281	22
--	--	--	--	--	3,895	1,459,344	--	--	484,086	--	1,947,325	23
--	--	--	--	--	--	--	--	--	--	--	--	24
--	--	--	--	--	--	--	--	--	--	--	--	25
--	--	--	--	24,812	12,900	--	--	--	88,511	451,451	577,674	26
--	--	--	--	--	--	--	--	--	--	--	--	27
--	--	--	--	--	--	--	--	--	--	--	--	28
--	--	--	--	--	--	--	--	--	--	--	--	29
--	--	--	--	--	--	--	--	--	--	--	--	30
23,860	--	--	23,860	--	(3,523)	--	--	--	55,556	357,381	433,274	31
--	--	--	--	198,785	107,879	--	--	--	--	--	306,664	32
--	37,646	--	37,646	16,140	30,133	--	--	--	--	32,648	116,567	33
--	--	--	--	--	--	--	--	--	--	--	--	34
--	--	--	--	--	--	--	--	--	--	--	--	35
--	--	--	--	--	--	--	--	--	--	--	--	36
217	5,713	--	5,930	22,885	1,869	--	12,936	--	--	502,868	546,488	37
--	--	--	--	--	--	--	--	--	--	--	--	38
2,247	--	--	2,247	4,000	29,619	--	45,891	--	136,054	277,806	495,617	39
68	--	--	68	--	34,282	--	--	--	25,120	65,086	124,556	40
--	--	--	--	--	--	--	--	--	--	--	--	41
--	64,457	--	64,457	23,198	11,847	--	--	--	100,372	498,968	698,842	42
--	--	--	--	--	--	--	--	--	--	--	--	43
--	--	467	467	31,819	74,478	--	--	--	65,733	614,080	786,577	44
--	--	4,054	4,054	77,233	3,883	--	35,647	--	33,615	1	154,433	45
--	--	59,544	59,544	91,177	30,441	28,227	--	--	1,280,520	3,434,267	4,924,176	46
--	15,645	--	15,645	--	26,659	6,680	91,234	--	99,536	291,481	531,235	47
--	--	--	--	4,318	--	--	--	--	--	--	4,318	48
--	--	--	--	202,086	--	--	--	--	--	89,727	291,813	49
--	--	--	--	54,636	53,962	--	--	--	19,791	--	128,389	50
--	--	--	--	--	--	--	--	--	--	--	--	51
--	--	--	--	24,450	29,455	--	--	--	--	334,866	388,771	52
--	--	--	--	--	--	--	--	--	--	--	--	53
--	--	--	--	--	--	--	--	--	--	--	--	54
--	--	--	--	--	--	--	--	--	--	--	--	55
3,509	119,976	--	119,976	149,628	5,082	--	--	--	2,731,897	109,560	3,116,143	56
3	310,422	--	313,931	243,359	289,531	--	99,564	--	361,090	4,733,206	6,040,681	57
--	--	--	3	16,164	51,862	--	--	--	35,306	447,734	551,069	58
--	--	--	--	--	--	--	--	--	--	--	--	59
--	27,995	4,000	31,995	60,853	16,104	8,927	616,325	38,879	578,185	1,712,969	3,064,237	60
--	364,608	--	364,608	180,588	70,064	--	--	--	552,164	6,087,873	7,255,297	61
--	--	240	240	--	26,617	--	--	--	46,657	359,370	432,884	62
--	--	--	--	5,005	33,571	--	7,044	--	143,448	1,033,875	1,222,943	63
--	--	110	110	53,389	103,005	--	--	--	67,637	119,865	344,006	64
--	--	--	--	--	--	--	--	--	--	--	--	65
42,346	44,774	--	87,120	3,402	7,246	519,074	38,362	--	1,013,959	7,949,841	9,619,004	66
63	1,581	--	1,644	723,616	151,944	--	--	--	2,730,540	4,425,773	7,981,304	67
22,017	11,189	2,567	35,773	356,673	(978)	--	--	--	531,420	1,986,770	3,395,394	68
--	57,065	--	57,065	--	12,254	--	--	--	61,800	78,755	532,023	69
660	--	--	660	--	(4,735)	--	--	--	--	--	12,254	70
--	--	--	--	--	39,499	--	14,760	--	32,968	17,292	52,330	71
--	72,932	--	72,932	320,215	50,441	--	--	--	--	--	105,179	72
--	387,234	1,699	388,933	38,695	(175,784)	--	90,524	--	1,548,975	1,554,105	841,207	73
--	15,023	--	15,023	2,592	40,332	855,932	11,028	--	549,168	1,317,341	3,445,448	74
--	--	--	--	128,563	358,883	--	--	--	744,836	1,215,568	2,471,416	75
--	--	--	--	--	--	--	--	--	--	--	--	76
--	--	--	--	--	--	--	--	--	--	--	--	77
--	--	--	--	119,101	98,172	--	--	--	--	46,026	2,477,850	78
--	--	--	--	--	--	--	--	--	--	--	--	79
--	--	--	--	--	--	--	--	--	--	--	--	80
14,266	1,212	--	15,478	21,365	87,458	--	--	--	--	860,507	984,808	81
--	--	6,500	6,500	408,030	288,315	--	--	--	--	164,526	867,371	82
--	204,599	--	204,599	135,634	66,135	--	--	--	222,055	1,654,987	2,283,410	83
4,288	--	--	4,288	--	223,420	--	--	--	--	75,237	302,945	84
--	--	--	--	--	--	1,169,870	449,040	--	--	98,847	1,717,757	85
--	--	--	--	--	--	--	--	--	--	--	--	86
19,963	--	--	19,963	235,103	199,342	--	--	--	840,833	2,683,046	3,978,287	87
--	--	--	--	--	--	--	--	--	--	--	--	88
361	22,858	--	23,219	26,341	83,720	--	--	--	--	1,686,548	1,819,828	89
--	--	--	--	14	22,418	--	--	--	77,499	15,979	115,910	90
--	--	--	--	29,512	173,413	--	--	--	--	--	202,925	91
--	--	--	--	--	--	--	--	--	--	--	--	92
35,321	--	--	35,321	32,516	6,975	--	--	--	297,757	3,257,744	3,630,313	93
--	55,000	--	55,000	110,457	71,815	--	--	--	246,447	2,761,810	3,245,529	94
--	1,259,856	--	1,259,856	100,000	3,433	3,827,840	1,547,331	--	687,956	--	7,426,216	95
--	10,803	--	10,803	870,128	121,714	--	--	--	--	745,478	1,748,123	96
50	--	--	50	175,644	11,900	--	--	--	708,710	871,977	1,768,281	97
--	--	--	--	5,000	18,535	228,617	885,747	--	--	810,638	1,948,537	98
127	23,427	5,000	28,554	258,027	89,732	63,719	--	--	305,675	288,802	1,034,509	99
--	--	--	--	53,037	44,900	--	--	--	155,037	155,465	408,439	100
--	2,697,235	--	2,697,235	358,474	5,522	--	218,350	--	1,630,935	14,673,507	19,584,023	101
58,357	261,116	--	319,473	382,189	(77,194)	--	188,076	--	1,737,068	526,868	3,076,480	102
32,500	--	--	32,500	--	422,732	--	--	--	1,468,662	113,181	2,037,075	103
17,451	160,374	--	177,825	3,129,476	70,721	--	--	--	732,207	5,327,119	9,437,348	104
--	2,074,444	--	2,074,444	36,712	109,302	--	--	--	1,742,057	11,335,809	15,298,324	105
--	--	--	--	527,790	257,682	--	--	--	615,092	3,684,408	5,084,972	106
7,016	21,513	--	28,529	276,179	90,053	151,916	1,772,621	--	882,106	--	3,201,404	107
--	--	--	--	--	--	--	--	--	--	--	--	108
--	--	--	--	--	--	--	--	--	--	--	--	109
39,068	1,659	--	40,727	35,000	161,972	422,477	482,312	--	1,706,240	5,000,628	7,849,356	110
--	4,876	--	4,876	--	694,585	--	446,182	--	495,407	1,463,336	3,104,386	111
--	460,497	--	460,497	807,622	--	--	171,325	--	618,680	3,262,750	5,320,874	112
400,656	8,998,325	137,891	9,536,872	12,383,404	5,546,342	8,742,623	7,289,699	38,879	30,368,013	108,072,497	181,978,329	113

WATER AND SEWER UTILITY OPERATING FUND BALANCE SHEET AS AT DECEMBER 31, 2008

Revenue Fund Liabilities						Capital Fund Liabilities					Total	#
Accounts Payable	Due To Other Funds	Debtore Levies and Other	Total Current Liabilities	Funded Reserves	Nominal Surplus	Accounts Payable	Due To Other Funds	Other Liabilities	Capital Debt	Capital Surplus		
1,473	--	504	1,977	332,983	83,052	--	--	--	--	324,571	742,583	118
--	--	--	--	43,555	68,716	--	--	--	136,830	642,589	895,702	119
51,464	6,168	--	57,632	113,764	56,372	--	4,012	--	113,294	38,016	474,636	120
1,780	--	--	1,780	42,120	26,931	--	--	--	--	20,706	91,537	121
--	--	--	--	24,529	2,634	--	--	--	--	3	27,166	122
--	--	--	--	--	119,655	--	--	--	--	40,804	160,459	123
--	--	--	--	58,933	30,848	--	--	--	--	62,173	151,954	124
6,150	100,841	--	106,991	210,922	54,688	--	--	--	107,097	1,229,472	1,709,170	125
--	--	--	--	--	--	--	--	--	--	--	--	126
--	--	--	--	10,009	30,397	--	--	--	34,556	44,274	119,236	127
727	--	--	727	100,682	123,435	--	--	--	125,275	876,384	1,226,503	128
1,104	17,043	--	18,147	67,618	50,792	--	--	--	--	823,014	959,571	129
--	--	12,583	12,583	8,134	104,795	--	--	--	--	43,433	168,945	130
3,423	37,949	--	41,372	97,175	42,373	--	--	--	--	383,328	564,248	131
--	--	--	--	20,769	79,544	--	206,000	--	424,962	1,093,367	1,824,642	132
--	--	--	--	--	287	--	46,763	--	--	112,988	160,038	133
--	--	--	--	27,041	8,801	--	--	--	--	2	35,844	134
15,577	--	--	15,577	72,699	31,163	--	--	--	190,673	112,841	422,953	135
--	--	--	--	34,948	45,132	--	--	--	33,548	110,180	223,808	136
--	--	--	--	123,645	273,501	--	--	--	--	369,193	766,339	137
3,505	50,167	--	53,672	40,338	62,600	--	12,139	--	119,810	61,636	350,195	138
590	52,755	--	53,345	80	63	--	--	--	--	1,731,412	1,784,900	139
--	648,407	--	648,407	182,402	(648,060)	271,865	--	--	176,216	1,190,239	1,821,069	140
806	25,961	--	26,767	241,360	50,158	--	--	--	221,936	683,455	1,223,676	141
--	16,000	--	16,000	71,348	34,227	--	--	--	82,795	628,931	833,301	142
366	--	--	366	172,426	216,277	--	--	--	--	291,196	680,265	143
--	3,739	--	3,739	34,021	51,159	--	22,274	--	--	405,931	517,124	144
--	24,922	--	24,922	6,988	18,285	--	--	--	--	--	50,195	145
--	1,140	--	1,140	57,790	113,523	--	--	--	8,564	15,776	196,793	146
10,052	--	--	10,052	57,343	50,121	--	--	--	--	154,592	272,108	147
--	--	--	--	34,509	222,405	--	--	--	357,438	50,423	664,775	148
2,033	--	--	2,033	35,435	68,039	--	--	--	88,462	252,412	446,381	149
--	--	7,619	7,619	24,087	54,745	--	--	--	6,940	1	93,392	150
4,459	71,566	--	76,025	60,543	206,485	--	--	--	28,713	194,188	565,954	151
26,121	--	--	26,121	374,706	96,998	--	--	--	366,900	1,245,537	2,109,362	152
600	54,801	--	55,401	16,202	14,398	--	--	--	--	189,675	275,676	153
--	5,000	--	5,000	3	31,194	--	19,667	--	--	89,849	145,713	154
440	3,052	23,982	27,474	765,727	95,655	--	--	--	30,025	1,070,175	1,989,056	155
1,435	--	730	2,165	69,650	89,083	--	28,889	--	404,161	270,693	864,641	156
17,281	173,899	--	191,180	--	(188,640)	--	--	--	1,198,561	3,210,231	4,411,332	157
--	6,956	--	6,956	30,706	17,911	--	--	--	--	77,560	133,133	158
462	--	--	462	73,417	88,819	--	--	--	38,647	--	201,345	159
--	--	--	--	3,199	20,700	--	--	--	--	129,270	153,619	160
--	--	367	367	10,033	43,064	--	--	--	69,050	415,311	537,825	161
--	--	--	--	13,314	87,909	--	--	--	137,840	148,428	387,491	162
567	1,531,374	--	1,531,941	336,814	67,523	3,865,377	--	--	115,998	2,471,776	8,389,429	163
9,720	97,313	--	107,033	110,102	50,402	--	118,000	--	253,737	1	639,275	164
61,313	--	3,990	65,303	622,613	34,111	--	51,318	--	232,743	467,742	1,473,830	165
11,279	192,437	25,288	229,004	33,047	(31,073)	--	--	--	983,494	220,901	1,435,373	166
--	--	--	--	99,124	268,535	--	--	--	--	--	367,659	167
--	112,070	--	112,070	155,822	132,019	--	--	--	1,245,535	2,283,986	3,929,432	168
--	32,699	--	32,699	--	--	--	--	--	--	12,507,514	12,540,213	169
--	--	--	--	122,221	180,022	--	--	--	1,082,192	1,891,530	3,275,965	170
--	56,139	--	56,139	121,155	72,576	1,177,310	--	--	237,732	1,193,965	2,858,877	171
2,790,440	642,111	52,400	3,484,951	458,708	(237,212)	--	2,200,000	--	318,214	2,535,045	8,759,706	172
--	95,782	--	95,782	58,758	31,878	--	--	--	--	853,239	1,039,657	173
--	--	48,947	48,947	457,928	155,446	546,415	276,086	--	300,923	451,957	2,237,702	174
--	31,458	--	31,458	84,101	37,526	905,553	258	--	--	--	1,058,896	175
--	--	--	--	170,529	--	--	--	--	333,751	1,825,943	2,330,223	176
36,378	133,135	--	169,513	202,894	20,467	--	--	--	--	338,748	731,622	177
1,359	--	--	1,359	183,350	91,886	--	--	--	--	1,014,701	1,291,296	178
14,065	22,208	--	36,273	198,438	186,487	--	10,499	--	1,031,687	1,202,247	2,665,631	179
61,992	--	600	62,592	103,383	402,089	--	--	--	1,390,462	2,649,804	4,660,330	180
--	--	--	--	110,362	55,151	--	--	--	--	747,265	912,778	181
15,241	4,755	--	19,996	119,514	109,862	--	43,442	821,692	--	896,712	2,011,218	182
6,848	245,962	16,281	269,091	343,588	328,998	--	--	11,007	902,836	2,715,294	4,570,814	183
--	--	153,134	153,134	798,327	300,488	--	--	--	486,368	54,232	1,792,549	184
--	--	1,373	1,373	138,730	75,627	--	--	--	41,384	411,587	668,701	185
16,503	503,638	--	520,141	415,528	31,545	--	1,096,554	--	1,161,422	339,363	3,564,553	186
--	--	--	--	74,711	20,191	--	--	--	--	355,719	450,621	187
--	287,489	--	287,489	6,237,139	4,134,282	--	6,670,053	--	8,879,424	32,573,089	58,781,476	188
219,456	917,244	--	1,136,700	1,193,586	64,445	--	--	348,794	967,826	7,840,003	11,551,354	189
81,444	1,133,363	--	1,214,807	--	(893,977)	--	--	581,526	4,497,499	1,311,190	6,711,045	190
--	--	--	--	531,967	694,994	--	--	--	1,990,529	7,943,811	11,161,301	191
181,549	264,744	--	446,293	5,864,712	618,511	--	--	--	8,956,194	35,995,313	51,881,023	192
--	314,667	233,504	548,171	3,377,988	76,201	--	--	--	1,587,064	14,230,100	19,819,524	193
--	36,938	50,987	87,925	862,012	469,122	--	140,563	--	412,852	15,557,034	17,529,508	194
--	380,219	--	380,219	452,670	(174,411)	--	--	--	--	--	658,478	195
--	--	--	--	--	--	--	--	--	1,423,749	4,620,197	6,043,946	196
16,435	333,578	--	350,013	2,249,484	151,347	--	2,724,840	--	939,578	7,082,724	13,497,986	197
3,674,437	8,669,689	632,289	12,976,415	30,054,458	9,654,392	6,766,520	13,766,915	1,763,019	44,275,486	183,417,441	302,674,646	
22,832,000	--	8,601,000	31,433,000	36,318,000	173,007,000	--	--	--	205,768,000	1,337,130,000	1,783,656,000	198

103,290	326,257	67,825	497,372	1,281,807	872,592	1,494,251	251,108	--	3,447,749	12,181,304	20,026,183	
142,974	2,990,354	70,066	3,203,394	5,548,155	2,938,375	6,673,979	3,759,725	38,879	15,291,810	50,503,587	87,957,904	
154,392	5,681,714	--	5,836,106	5,553,442	1,735,375	574,393	3,278,866	--	11,628,454	45,387,606	73,994,242	
400,656	8,998,325	137,891	9,536,872	12,383,404	5,546,342	8,742,623	7,289,699	38,879	30,368,013	108,072,497	181,978,329	
149,848	1,300,366	45,785	1,495,999	3,765,153	2,129,334	271,865	435,302	--	4,502,293	18,834,709	31,434,655	
3,025,705	3,701,081	302,013	7,028,799	5,519,747	2,384,544	6,494,655	3,796,157	832,699	10,118,478	37,429,271	73,604,350	
498,884	3,668,242	284,491	4,451,617	20,769,558	5,140,514	--	9,535,456	930,320	29,654,715	127,153,641	197,635,641	
3,674,437	8,669,689	632,289	12,976,415	30,054,458	9,654,392	6,766,520	13,766,915	1,763,019	44,275,486	183,417,441	302,674,646	
4,075,093	17,668,014	770,180	22,513,287	42,437,862	15,200,734	15,509,143	21,056,614	1,801,898	74,643,499	291,489,938	484,652,975	
22,832,000	--	8,601,000	31,433,000	36,318,000	173,007,000	--	--	--	205,768,000	1,337,130,000	1,783,656,000	
26,907,093	17,668,014	9,371,180	53,946,287	78,755,862	188,207,734	15,509,143	21,056,614	1,801,898	280,411,499	1,628,619,938	2,268,308,975	

WATER AND SEWER UTILITY OPERATING FUND - REVENUE AND EXPENDITURE FOR THE YEAR ENDED DECEMBER 31, 2008

#	Rural Municipalities	Type	Revenue					Total
			Net Sales	Sundry Revenue	Transferred From General Fund		Transfer From Own Funds	
					Debentures	Operating		
Populations under 1,000								
1	Albert	RM	--	--	--	--	--	--
2	Archie	RM	32,029	396	--	--	--	32,425
3	Arthur	RM	4,145	2,130	--	--	--	6,275
4	Birtle	RM	66,510	22,109	16,950	--	--	105,569
5	Blanshard	RM	4,533	--	--	--	--	4,533
6	Brenda	RM	--	--	--	--	--	--
7	Cameron	RM	--	--	--	--	--	--
8	Cianwilliam	RM	--	--	--	--	--	--
9	Daly	RM	12,500	5,179	14,214	2,000	--	33,893
10	Edward	RM	37,412	907	--	6,950	4,316	49,585
11	Ellice	RM	--	--	--	--	--	--
12	Eriksdale	RM	--	--	--	17,954	--	17,954
13	Ethelbert	RM	--	--	--	--	--	--
14	Gilbert Plains	RM	82,240	14,532	97,269	--	--	194,041
15	Glenella	RM	13,147	2,821	20,913	--	--	36,881
16	Glenwood	RM	--	--	--	--	--	--
17	Grandview	RM	82,305	21,279	147,569	--	--	251,153
18	Hamiota	RM	--	--	--	--	--	--
19	Harrison	RM	106,575	3,186	56,277	--	13,912	179,950
20	Hillsburg	RM	--	--	--	--	--	--
21	Lakeview	RM	33,341	1,409	19,298	--	--	54,048
22	Langford	RM	54,388	15,962	31,681	--	--	102,031
23	Lansdowne	RM	8,661	22,017	47,084	--	--	77,762
24	Lawrence	RM	--	--	--	--	--	--
25	Louise	RM	--	--	--	--	--	--
26	McCreary	RM	--	--	--	--	--	--
27	Miniota	RM	--	1,343	8,222	13,501	--	23,066
28	Minto	RM	--	--	--	--	--	--
29	Morton	RM	--	--	--	--	--	--
30	Mossey River	RM	--	--	--	--	--	--
31	Mystery Lake	LGD	--	--	--	--	--	--
32	Ochre River	RM	17,330	4,672	5,545	--	40,000	67,547
33	Odanah	RM	74,873	137,055	--	--	3,651	215,579
34	Riverside	RM	10,174	15,081	--	15,280	47,646	88,181
35	Roblin	RM	--	--	--	--	--	--
36	Rosburn	RM	--	--	--	--	--	--
37	Russell	RM	--	--	--	--	--	--
38	Ste. Rose	RM	29,991	1,493	--	--	--	31,484
39	Saskatchewan	RM	--	--	--	--	--	--
40	Shelmouth-Boulton	RM	79,766	20,347	14,586	--	--	114,699
41	Shoal Lake	RM	10,988	70	7,084	--	--	18,142
42	Sifton	RM	--	--	--	--	--	--
43	Silver Creek	RM	39,925	3,273	8,925	--	--	52,123
44	South Cypress	RM	--	--	--	--	--	--
45	Strathclair	RM	124,142	78,867	12,950	7,488	38,217	261,664
46	Strathcona	RM	62,847	11,738	4,372	6,215	--	85,172
47	Victoria Beach	RM	133,154	7,178	196,819	2,069	15,167	354,387
48	Whitewater	RM	55,983	39,854	--	15,635	--	111,472
49	Winchester	RM	27,221	--	--	--	--	27,221
50	Woodworth	RM	112,231	16,254	--	--	--	128,485
Populations 1,000 - 5,000								
51	Alexander	RM	30,439	7,822	10,663	--	--	48,924
52	Alonsa	RM	--	--	--	--	--	--
53	Argyle	RM	78,288	6,613	12,080	4,000	--	100,981
54	Armstrong	RM	--	--	--	--	--	--
55	Bifrost	RM	--	--	--	--	--	--
56	Brokenhead	RM	120,824	235,733	--	300,605	--	657,162
57	Cartier	RM	506,234	148,111	94,010	--	--	748,355
58	Coldwell	RM	24,976	15,462	5,304	20,000	10,000	75,742
59	Cornwallis	RM	--	--	--	--	--	--
60	Dauphin	RM	--	--	--	--	--	--
61	De Salaberry	RM	152,497	42,489	103,742	4,076	--	302,804
62	Dufferin	RM	373,300	188,643	215,756	--	--	777,699
63	Elton	RM	17,145	80	13,542	1,000	--	31,767
64	Fisher	RM	30,656	360	20,435	60,000	--	111,451
65	Franklin	RM	114,654	7,707	31,203	--	--	153,564
66	Grahamdale	RM	--	--	--	--	--	--
67	Grey	RM	358,783	8,410	240,342	--	12,591	620,126
68	Headingley	RM	521,526	46,209	387,793	--	--	955,528
69	Kelsey	RM	172,447	54,692	77,560	--	--	304,699
70	Killamey-Turtle Mountain	M	457,660	35,756	62,549	--	--	555,965
71	La Broquerie	RM	--	6,842	55,250	28,761	--	90,853
72	Lac du Bonnet	RM	1,595	82	--	--	--	1,677
73	Lorne	RM	84,668	3,480	12,821	17,649	--	118,618
74	Miltonnas	RM	--	--	--	--	--	--
75	Montcalm	RM	206,948	5,694	90,460	--	40,823	343,925
76	Morris	RM	389,497	14,528	266,125	--	--	670,150
77	Mountain	RM	76,083	3,660	11,277	13,232	--	104,252
78	North Cypress	RM	--	--	--	--	--	--
79	North Norfolk	RM	192,572	33,729	113,058	--	20,674	360,033
80	Oakland	RM	--	--	--	--	--	--
81	Park	RM	--	--	--	--	--	--
82	Pembina	RM	50,555	25,596	--	102,322	9,672	188,145
83	Piney	RM	--	--	--	--	--	--
84	Pipestone	RM	100,160	26,627	--	--	10,700	137,487
85	Reynolds	RM	--	--	--	--	--	--
86	Rhineland	RM	468,328	33,322	--	--	--	501,650
87	Roland	RM	166,639	68,254	55,038	--	10,500	300,431
88	Rosedale	RM	28,001	11,041	--	9,000	--	48,042
89	Rosser	RM	--	--	--	--	--	--
90	Ste. Anne	RM	--	--	--	--	--	--
91	St. Francois Xavier	RM	207,075	21,066	116,637	10,015	--	354,793
92	St. Laurent	RM	--	--	--	--	--	--
93	Shell River	RM	--	--	--	--	--	--
94	Siglunes	RM	64,040	3,572	--	--	--	67,612
95	South Norfolk	RM	7,738	2,269	8,500	11,780	--	30,287
96	Stuartburn	RM	--	--	--	37,599	4,000	41,599
97	Swan River	RM	--	--	--	--	--	--
98	Thompson	RM	138,071	8,637	66,494	--	--	213,202
99	Victoria	RM	135,109	32,601	65,460	30,000	--	263,170
100	Wallace	RM	289,734	37,767	42,558	--	--	370,059
101	West. St. Paul	RM	--	1,347	--	198,952	13,154	213,453
102	Westbourne	RM	140,554	31,478	82,609	--	--	254,641
103	Whitehead	RM	54,689	2,235	--	--	--	56,924
104	Whitemouth	RM	87,623	202,850	50,321	--	8,005	348,799
105	Woodlands	RM	100,055	7,676	85,120	--	--	192,851
Populations over 5,000								
106	East St. Paul	RM	995,947	45,588	415,644	60,360	2,172,921	3,690,460
107	Gimli	RM	537,505	33,405	294,510	1,935	--	867,355
108	Hanover	RM	145,775	228,204	288,724	119,455	58,316	840,474
109	Macdonald	RM	1,171,587	909,481	15,673	327,865	783,925	3,188,531
110	Portage la Prairie	RM	475,942	1,954,310	339,807	202,156	--	2,972,215
111	Ritcho	RM	640,628	50,029	85,329	--	12,000	787,986
112	Rockwood	RM	201,538	70,881	297,636	--	--	570,055
113	St. Andrews	RM	--	--	--	--	--	--
114	St. Clements	RM	--	--	--	--	--	--
115	Springfield	RM	325,050	445,812	203,420	4,200	214,431	1,192,913
116	Stanley	RM	447,532	137,197	171,573	--	--	756,302
117	Tache	RM	409,705	385,517	93,850	--	154,439	1,043,511
Total Rural Municipalities			12,616,783	6,092,016	5,312,631	1,652,054	3,679,060	29,352,544

Water Supply	Expenditure						#
	Sewage Disposal	Transfer To Own Funds	Debt Charges	Total Expenditure	Surplus or (Deficit)	Total	
--	--	--	--	--	--	--	1
18,940	3,913	5,597	--	28,450	3,975	32,425	2
--	2,100	--	--	2,100	4,175	6,275	3
68,452	10,343	9,700	16,950	105,445	124	105,569	4
4,936	--	--	--	4,936	(403)	4,533	5
--	--	--	--	--	--	--	6
--	--	--	--	--	--	--	7
18,278	--	1,000	14,214	33,492	401	33,893	8
32,991	8,718	4,316	--	46,025	3,560	49,585	9
--	14,784	3,000	--	17,784	170	17,954	10
--	--	--	--	--	--	--	11
93,325	--	--	100,474	193,799	242	194,041	12
17,048	--	--	20,913	37,961	(1,080)	36,881	13
--	--	15,000	148,268	235,319	15,834	251,153	14
72,051	--	--	--	--	--	--	15
104,293	15,457	9,797	56,277	185,824	(5,874)	179,950	16
--	--	14,434	19,298	56,184	(2,136)	54,048	17
22,452	--	14,567	31,681	96,694	5,337	102,031	18
50,446	--	--	62,359	73,867	3,895	77,762	19
11,508	--	--	--	--	--	--	20
--	--	--	--	--	--	--	21
--	--	--	--	--	--	--	22
--	8,300	6,544	8,222	23,066	--	23,066	23
--	--	--	--	--	--	--	24
--	--	--	--	--	--	--	25
--	--	--	--	--	--	--	26
--	--	--	--	--	--	--	27
--	--	--	--	--	--	--	28
--	--	--	--	--	--	--	29
--	7,378	63,816	5,545	76,739	(9,192)	67,547	30
204,032	--	1,000	--	205,032	10,547	215,579	31
14,744	7,379	62,319	--	84,442	3,739	88,181	32
--	--	--	--	--	--	--	33
--	--	--	--	--	--	--	34
30,495	--	--	--	30,495	989	31,484	35
--	--	--	--	--	--	--	36
85,794	3,086	4,000	15,421	108,301	6,398	114,699	37
--	10,046	--	7,084	17,130	1,012	18,142	38
--	--	--	--	--	--	--	39
42,051	--	--	8,925	50,976	1,147	52,123	40
--	--	--	--	--	--	--	41
72,447	10,747	165,520	12,950	261,664	--	261,664	42
60,326	5,917	16,947	4,372	87,562	(2,390)	85,172	43
135,245	--	25,667	198,888	359,800	(5,413)	354,387	44
96,828	4,366	--	15,635	116,829	(5,357)	111,472	45
22,903	--	4,318	--	27,221	--	27,221	46
90,515	--	--	--	90,515	37,970	128,485	47
--	--	--	--	--	--	--	48
1,782	12,539	--	10,663	24,984	23,940	48,924	49
69,987	8,082	8,350	12,080	98,499	2,482	100,981	50
--	--	--	--	--	--	--	51
100,138	--	53,852	447,347	601,337	55,825	657,162	52
476,439	52,217	25,719	165,661	720,036	28,319	748,355	53
--	48,570	20,000	5,304	73,874	1,868	75,742	54
--	--	--	--	--	--	--	55
111,886	31,530	10,000	103,742	257,158	45,646	302,804	56
460,666	--	69,843	215,756	746,265	31,434	777,699	57
13,836	830	1	13,782	28,449	3,318	31,767	58
33,276	27,747	28,189	20,435	109,647	1,804	111,451	59
83,457	25,638	12,381	31,203	152,679	885	153,564	60
--	--	--	--	--	--	--	61
388,350	4,087	1,880	244,564	638,881	(18,755)	620,126	62
445,770	120,762	21,475	366,318	954,325	1,203	955,528	63
143,974	53,837	1,780	77,560	277,151	27,548	304,699	64
406,886	108,034	35,000	62,549	612,469	(56,504)	555,965	65
--	23,349	--	55,250	78,599	12,254	90,853	66
1,277	284	--	--	1,561	116	1,677	67
84,127	18,812	17,648	12,821	133,408	(14,790)	118,618	68
--	--	--	--	--	--	--	69
253,249	7,190	--	90,460	350,899	(6,974)	343,925	70
458,207	30,123	--	266,125	754,455	(84,305)	670,150	71
79,809	5,646	2,592	11,277	99,324	4,928	104,252	72
--	--	--	--	--	--	--	73
230,000	13,823	3,152	137,644	384,619	(24,586)	360,033	74
--	--	--	--	--	--	--	75
154,596	11,171	1,300	9,672	176,739	11,406	188,145	76
--	--	--	--	--	--	--	77
73,111	41,427	--	--	114,538	22,949	137,487	78
--	--	--	--	--	--	--	79
436,002	--	--	--	436,002	65,648	501,650	80
196,366	19,474	26,336	55,038	297,214	3,217	300,431	81
37,933	--	--	--	37,933	10,109	48,042	82
--	--	--	--	--	--	--	83
175,692	10,564	20,684	116,637	323,577	31,216	354,793	84
--	--	--	--	--	--	--	85
29,860	24,328	13,000	--	67,188	424	67,612	86
28,982	--	--	8,500	37,482	(7,195)	30,287	87
38,954	--	1,300	--	40,254	1,345	41,599	88
--	--	--	--	--	--	--	89
126,718	7,017	9,000	66,494	209,229	3,973	213,202	90
117,182	6,607	48,171	65,460	237,420	25,750	263,170	91
310,353	--	50,000	42,558	402,911	(32,852)	370,059	92
16,005	101,245	65,517	--	182,767	30,686	213,453	93
144,976	1,000	24,500	82,609	253,085	1,556	254,641	94
45,929	5,955	5,000	--	56,884	40	56,924	95
97,878	22,752	96,873	50,321	267,824	80,975	348,799	96
64,659	31,003	165	84,955	180,782	12,069	192,851	97
--	--	--	--	--	--	--	98
153,401	583,761	2,800,697	371,747	3,909,606	(219,146)	3,690,460	99
300,056	420,908	24,435	262,851	1,008,250	(140,895)	867,355	100
85,519	291,754	136,146	288,730	802,149	38,325	840,474	101
847,140	155,474	1,725,754	450,828	3,179,196	9,335	3,188,531	102
692,633	22,471	1,910,492	339,807	2,965,403	6,812	2,972,215	103
482,766	114,634	93,900	85,329	776,629	11,357	787,986	104
206,140	43,010	17,800	297,635	564,585	5,470	570,055	105
--	--	--	--	--	--	--	106
--	--	--	--	--	--	--	107
158,119	163,522	658,638	203,420	1,183,699	9,214	1,192,913	108
437,355	--	--	171,574	608,929	147,373	756,302	109
166,889	80,039	702,733	93,850	1,043,511	--	1,043,511	110
10,838,430	2,863,750	9,171,845	6,246,032	29,120,057	232,487	29,352,544	111

WATER AND SEWER UTILITY OPERATING FUND - REVENUE AND EXPENDITURE FOR THE YEAR ENDED DECEMBER 31, 2008

#	Urban Municipalities	Type	Revenue					Total
			Net Sales	Sundry Revenue	Transferred From General Fund		Transfer From Own Funds	
					Debentures	Operating		
Populations under 1,000								
118	Benito	V	72,791	2,519	--	16,500	29,000	120,810
119	Binscarth	V	62,614	17,976	22,661	--	--	103,251
120	Birtle	T	159,623	3,255	42,946	--	6,066	211,890
121	Bowsman	V	51,960	2,356	--	--	12,000	66,316
122	Cartwright	V	83,779	395	--	--	--	84,174
123	Churchill	T	702,835	122,879	--	195,137	227,000	1,247,851
124	Crystal City	V	26,194	8,780	1,924	--	3,686	40,584
125	Deloraine	T	298,847	7,212	11,390	3,585	--	321,034
126	Dunnottar	V	--	--	--	--	--	--
127	Elkhorn	V	10,932	840	15,487	--	--	27,259
128	Emerson	T	202,004	13,005	29,538	6,500	--	251,047
129	Erickson	T	103,576	3,271	--	--	--	106,847
130	Ethelbert	V	58,415	4,237	--	--	5,000	67,652
131	Gilbert Plains	T	173,469	7,872	18,098	--	31,709	231,148
132	Gladstone	T	258,099	20,408	156,995	--	--	435,502
133	Glenboro	V	--	123	--	8,391	--	8,514
134	Grand Rapids	T	16,024	--	--	--	--	16,024
135	Grandview	T	222,519	8,426	29,136	--	--	260,081
136	Gretna	T	122,157	5,762	24,473	--	--	152,392
137	Hamiota	T	231,227	3,848	--	--	--	235,075
138	Hartney	T	133,770	5,102	15,397	5,100	95,909	255,278
139	Leaf Rapids	T	139,052	5,911	--	3,302	--	148,265
140	Lynn Lake	T	133,759	8,289	17,436	--	--	159,484
141	MacGregor	T	210,384	7,675	16,108	--	15,105	249,272
142	Manitou	T	146,013	3,000	22,134	--	--	171,147
143	McCreary	V	73,699	75,500	--	--	58,897	208,096
144	Minitonas	T	110,134	5,804	--	--	--	115,938
145	Notre Dame de Lourdes	V	128,616	60,295	41,197	--	10,369	240,477
146	Oak Lake	T	29,850	3,668	9,464	--	--	42,982
147	Pilot Mound	T	129,056	9,948	--	25,000	--	164,004
148	Plum Coulee	T	128,278	4,569	45,693	7	--	178,547
149	Rapid City	T	68,496	18,455	19,060	--	8,496	114,507
150	Riverton	V	18,626	425	7,391	8,000	9,028	43,470
151	Rosburn	T	116,930	16,036	8,168	--	7,909	149,043
152	St. Claude	V	195,053	8,408	62,857	--	8,200	274,518
153	St. Lazare	V	31,079	3,866	--	--	--	34,945
154	St. Pierre-Jolys	V	--	565	--	24,139	5,000	29,704
155	Ste. Rose du Lac	T	256,792	15,131	2,639	--	46,773	321,335
156	Shoal Lake	T	103,306	6,776	48,220	--	--	158,302
157	Snow Lake	T	235,807	16,724	113,563	--	--	366,094
158	Somerset	V	65,588	2,777	--	--	20,643	89,008
159	Treherne	T	131,223	3,865	22,096	--	--	157,184
160	Waskada	V	37,167	--	--	--	--	37,167
161	Wawanesa	V	121,438	7,398	9,549	--	9,229	147,614
162	Winnipegosis	V	167,213	46,316	28,672	--	--	242,201
Populations 1,000 - 5,000								
163	Altona	T	1,491,516	51,786	16,083	--	--	1,559,385
164	Arborg	T	194,312	146,356	66,521	--	100,000	507,189
165	Beausejour	T	379,808	17,962	56,463	33,427	37,187	524,847
166	Boissevain	T	389,744	3,957	--	--	166,310	560,011
167	Carberry	T	347	2,347	--	107,910	--	110,604
168	Carman	T	576,803	366,999	110,389	--	97,602	1,151,793
169	Gillam	T	399,032	6,157	--	103,287	--	508,476
170	Lac du Bonnet	T	265,027	8,376	97,243	--	30,724	401,370
171	Melita	T	237,027	12,404	70,295	--	--	319,726
172	Minnedosa	T	711,141	223,884	132,310	--	648,877	1,716,212
173	Morris	T	370,833	12,652	--	132,000	80,000	595,485
174	Neepawa	T	911,751	82,242	90,027	--	--	1,084,020
175	Niverville	T	52,809	15,949	--	65,990	--	134,748
176	Pinawa	LGD	--	--	--	331,368	33,808	365,176
177	Powerview/Pine Falls	T	90,250	9,424	--	23,669	37,603	160,946
178	Rivers	T	279,604	11,837	--	--	--	291,441
179	Roblin	T	446,474	35,705	164,927	--	--	647,106
180	Russell	T	395,030	189,332	111,245	100,000	15,000	810,607
181	Ste. Anne	T	--	--	--	71,470	--	71,470
182	Souris	T	499,852	49,679	--	144,039	--	693,570
183	Stonewall	T	357,047	21,668	--	196,190	40,431	615,336
184	Swan River	T	834,024	108,825	138,982	--	--	1,081,831
185	Teulon	T	61,499	14,331	45,501	--	--	121,331
186	Virton	T	554,749	28,690	171,001	--	133,773	888,213
187	Winnipeg Beach	T	47,417	5,406	7,111	41,425	--	101,359
Populations over 5,000								
188	Brandon	C	12,791,009	3,304,269	1,748,145	--	--	17,843,423
189	Dauphin	C	1,989,322	864,947	--	93,835	355,325	3,303,429
190	Flin Flon	C	2,295,574	748,765	477,699	91,470	52,936	3,666,444
191	Morden	T	1,221,447	63,356	215,248	--	--	1,500,051
192	Portage la Prairie	C	6,835,660	1,411,349	--	450,062	786,173	9,483,244
193	Selkirk	C	2,601,734	124,504	252,342	318,200	--	3,296,780
194	Steinbach	C	1,599,606	145,084	300,459	--	54,000	2,099,149
195	The Pas	T	1,059,212	43,726	--	--	151,703	1,254,641
196	Thompson	C	--	--	246,032	1,590,283	--	1,836,315
197	Winkler	C	2,563,638	137,135	195,109	--	--	2,895,882
Total Urban Municipalities			48,271,692	8,838,770	5,555,424	4,190,286	3,431,471	70,287,643
198	Winnipeg	C	209,659,000	17,671,000	--	--	--	227,330,000

Summary

Rural Municipalities:							
	Populations under 1,000	1,316,411	449,152	709,758	87,092	162,909	2,725,322
	Populations 1,000 - 5,000	5,949,163	1,382,440	2,396,707	848,991	140,119	10,717,420
	Populations over 5,000	5,351,209	4,260,424	2,206,166	715,971	3,376,032	15,909,802
	Total Rural Municipalities	12,616,783	6,092,016	5,312,631	1,652,054	3,679,060	29,352,544
Urban Municipalities:							
	Populations under 1,000	5,768,394	569,667	842,292	295,661	610,019	8,086,033
	Populations 1,000 - 5,000	9,546,096	1,425,968	1,278,098	1,350,775	1,421,315	15,022,252
	Populations over 5,000	32,957,202	6,843,135	3,435,034	2,543,850	1,400,137	47,179,358
	Total Urban Municipalities	48,271,692	8,838,770	5,555,424	4,190,286	3,431,471	70,287,643
	Sub-total	60,888,475	14,930,786	10,868,055	5,842,340	7,110,531	99,640,187
	City of Winnipeg	209,659,000	17,671,000	--	--	--	227,330,000
	Total	270,547,475	32,601,786	10,868,055	5,842,340	7,110,531	326,970,187

Water Supply	Sewage Disposal	Transfer To Own Funds	Expenditure			Surplus or (Deficit)	Total	#
			Debt Charges	Total Expenditure				
65,826	23,438	31,528	--	120,792	18	120,810	118	
35,585	27,729	--	35,216	98,530	4,721	103,251	119	
132,246	21,073	15,625	42,946	211,890	--	211,890	120	
53,550	9,710	2,000	--	65,260	1,056	66,316	121	
79,224	8,856	--	--	88,080	(3,906)	84,174	122	
911,693	217,447	108,961	--	1,238,101	9,750	1,247,851	123	
--	13,586	21,373	1,924	36,883	3,701	40,584	124	
233,380	32,561	40,257	11,390	317,588	3,446	321,034	125	
--	--	--	--	--	--	--	126	
--	14,656	--	15,487	30,143	(2,884)	27,259	127	
133,819	44,569	32,687	29,538	240,613	10,434	251,047	128	
49,102	37,286	3,500	--	89,888	16,959	106,847	129	
34,001	21,612	7,786	--	63,399	4,253	67,652	130	
178,949	540	33,561	18,098	231,148	--	231,148	131	
175,433	28,532	74,119	156,995	435,079	423	435,502	132	
--	8,514	--	--	8,514	--	8,514	133	
9,435	9,571	--	--	19,006	(2,982)	16,024	134	
194,278	19,159	8,000	29,136	250,573	9,508	260,081	135	
76,689	41,120	--	24,473	142,282	10,110	152,392	136	
99,090	14,658	184,323	--	298,071	(62,996)	235,075	137	
95,557	39,509	104,557	15,397	255,020	258	255,278	138	
107,168	60,764	3,302	--	171,234	(22,969)	148,265	139	
183,413	88,082	19,677	17,437	308,609	(149,125)	159,484	140	
178,474	51,690	3,000	16,108	249,272	--	249,272	141	
130,287	57,199	36,345	22,135	245,966	(74,819)	171,147	142	
65,758	4,997	137,242	--	207,997	99	208,096	143	
64,074	39,462	12,049	--	115,585	353	115,938	144	
166,367	41,468	--	41,197	249,032	(8,555)	240,477	145	
--	21,511	2,000	9,464	32,975	10,007	42,982	146	
145,442	8,517	3,000	--	156,959	7,045	164,004	147	
90,736	35,637	--	45,693	172,066	6,481	178,547	148	
48,159	6,745	38,461	19,060	112,425	2,082	114,507	149	
--	26,002	10,000	7,391	43,393	77	43,470	150	
118,844	14,943	4,812	8,296	146,895	2,148	149,043	151	
175,928	35,605	--	71,057	282,590	(8,072)	274,518	152	
28,356	3,912	2,506	--	34,774	171	34,945	153	
--	34,786	5,000	--	39,786	(10,082)	29,704	154	
240,703	34,145	40,000	2,639	317,487	3,848	321,335	155	
72,809	20,972	12,600	50,282	156,663	1,639	158,302	156	
188,857	141,856	--	113,563	444,276	(78,182)	366,094	157	
42,494	30,620	14,000	--	87,114	1,894	89,008	158	
107,532	4,965	--	21,985	134,482	22,702	157,184	159	
25,942	1,736	--	--	27,678	9,489	37,167	160	
47,547	55,680	28,024	9,523	140,774	6,840	147,614	161	
160,124	5,368	--	28,672	194,164	48,037	242,201	162	
1,027,314	97,352	401,846	27,698	1,554,210	5,175	1,559,385	163	
124,441	34,921	273,126	66,238	498,726	8,463	507,189	164	
393,197	66,085	48,277	56,463	564,022	(39,175)	524,847	165	
215,391	39,482	221,707	126,002	602,582	(42,571)	560,011	166	
--	97,051	--	--	97,051	13,553	110,604	167	
541,575	33,643	463,587	110,390	1,149,195	2,598	1,151,793	168	
369,606	116,593	22,189	--	508,388	88	508,476	169	
169,867	32,822	101,438	97,243	401,370	--	401,370	170	
147,347	84,662	15,389	70,295	317,693	2,033	319,726	171	
530,101	163,633	1,194,269	132,310	2,020,313	(304,101)	1,716,212	172	
294,572	20,219	277,358	--	592,149	3,336	595,485	173	
699,892	67,454	220,465	90,027	1,077,838	6,182	1,084,020	174	
70,718	67,925	--	--	138,643	(3,895)	134,748	175	
184,857	32,311	78,000	70,008	365,176	--	365,176	176	
79,982	21,193	81,862	--	183,037	(22,091)	160,946	177	
213,044	9,114	65,602	--	287,760	3,681	291,441	178	
271,098	129,355	61,828	164,927	627,208	19,898	647,106	179	
334,559	27,950	326,585	112,891	801,985	8,622	810,607	180	
--	71,136	--	--	71,136	334	71,470	181	
353,827	91,588	79,031	147,528	671,974	21,596	693,570	182	
174,243	193,602	77,184	206,165	651,194	(35,858)	615,336	183	
465,268	116,168	348,963	138,982	1,069,381	12,450	1,081,831	184	
--	53,450	20,000	44,253	117,703	3,628	121,331	185	
499,257	191,579	26,376	171,001	888,213	--	888,213	186	
35,702	21,172	29,769	--	86,643	14,716	101,359	187	
7,141,057	5,062,427	3,228,902	2,411,037	17,843,423	--	17,843,423	188	
1,983,220	188,473	832,065	262,172	3,265,930	37,499	3,303,429	189	
2,397,919	818,819	--	477,699	3,694,437	(27,993)	3,666,444	190	
939,451	105,896	238,727	215,248	1,499,322	729	1,500,051	191	
3,364,821	1,604,136	2,564,635	1,647,812	9,181,404	301,840	9,483,244	192	
1,491,230	508,793	1,044,415	252,342	3,296,780	--	3,296,780	193	
1,079,502	385,103	309,350	311,973	2,085,928	13,221	2,099,149	194	
1,122,505	226,471	100,000	--	1,448,976	(194,335)	1,254,641	195	
451,087	766,000	373,196	246,032	1,836,315	--	1,836,315	196	
1,517,278	260,486	674,525	358,961	2,811,250	84,632	2,895,882	197	
33,630,799	13,267,852	14,840,961	8,880,799	70,620,411	(332,768)	70,287,643		
43,488,000	50,456,000	44,907,000	18,978,000	157,829,000	69,501,000	227,330,000	198	

1,370,100	112,534	427,542	747,476	2,657,652	67,670	2,725,322	
5,938,312	875,643	673,708	2,932,785	10,420,448	296,972	10,717,420	
3,530,018	1,875,573	8,070,595	2,565,771	16,041,957	(132,155)	15,909,802	
10,838,430	2,863,750	9,171,845	6,246,032	29,120,057	232,487	29,352,544	
4,946,871	1,460,788	1,040,295	865,102	8,313,056	(227,023)	8,086,033	
7,195,858	1,880,460	4,434,851	1,832,421	15,343,590	(321,338)	15,022,252	
21,488,070	9,926,604	9,365,815	6,183,276	46,963,765	215,593	47,179,358	
33,630,799	13,267,852	14,840,961	8,880,799	70,620,411	(332,768)	70,287,643	
44,469,229	16,131,602	24,012,806	15,126,831	99,740,468	(100,281)	99,640,187	
43,488,000	50,456,000	44,907,000	18,978,000	157,829,000	69,501,000	227,330,000	
87,957,229	66,587,602	68,919,806	34,104,831	257,569,468	69,400,719	326,970,187	

GENERAL FUNDS SOURCE AND APPLICATION OF CAPITAL FUNDS FOR THE YEAR ENDED DECEMBER 31, 2008

#	Rural Municipalities	Type	Source of Funds								Total
			Unexpended 2007	Debentures Issued	Borrowing	Prepayments	Provincial & Federal Govt. Grants	Revenue Funds	Reserve Funds	Miscellaneous	
Populations under 1,000											
1	Albert	RM	--	--	--	--	--	32,866	--	175,000	207,866
2	Archie	RM	--	--	--	--	--	218,072	--	22,199	240,271
3	Arthur	RM	--	--	--	--	--	--	62,262	--	62,262
4	Birtle	RM	--	--	--	--	--	--	196,788	290,000	486,788
5	Blanshard	RM	--	160,000	--	--	--	104,975	3,544	7,711	276,230
6	Brenda	RM	--	--	--	--	--	39,261	40,660	174,834	254,755
7	Cameron	RM	--	--	--	--	--	232,725	--	315,650	548,375
8	Clanwilliam	RM	--	--	--	--	--	35,000	13,421	--	48,421
9	Daly	RM	--	--	--	--	--	49,940	25,988	--	75,928
10	Edward	RM	--	--	--	--	--	204,751	--	255,910	460,661
11	Ellice	RM	--	--	--	--	--	60,012	--	--	60,012
12	Eriksdale	RM	--	--	--	--	--	122,635	10,000	--	132,635
13	Ethelbert	RM	--	--	--	--	--	12,006	--	10,640	22,646
14	Gilbert Plains	RM	--	--	--	--	--	174,704	--	145,000	319,704
15	Glenella	RM	--	--	--	--	--	37,000	83,750	151,484	272,234
16	Glenwood	RM	--	--	--	--	--	9,549	96,197	136,961	242,707
17	Grandview	RM	--	--	--	--	--	--	24,446	--	24,446
18	Hamiota	RM	--	--	--	--	5,408	129,089	--	16,072	150,569
19	Harrison	RM	--	--	--	--	--	--	102,080	70,500	172,580
20	Hillsburg	RM	--	--	--	--	--	70,437	--	--	70,437
21	Lakeview	RM	--	--	--	--	--	14,973	--	--	14,973
22	Langford	RM	--	--	--	--	--	55,977	--	--	55,977
23	Lansdowne	RM	--	--	--	--	--	5,158	36,000	--	41,158
24	Lawrence	RM	--	--	--	--	--	14,009	--	--	14,009
25	Louise	RM	--	90,796	--	--	--	15,000	154,079	27,846	287,721
26	McCreary	RM	--	--	--	--	--	--	51,236	5,500	56,736
27	Miniota	RM	--	--	--	--	--	44,185	70,788	11,000	125,973
28	Minto	RM	--	--	--	--	--	5,094	4,611	--	9,705
29	Morton	RM	--	--	--	--	--	145,156	--	185,000	330,156
30	Mossey River	RM	--	--	--	--	--	255,514	--	--	255,514
31	Mystery Lake	LGD	165,138	--	96,832	--	--	308,372	--	4,064	574,406
32	Ochre River	RM	--	20,000	--	--	--	15,173	45,047	160,000	240,220
33	Odanah	RM	--	--	--	--	--	1,594	65,091	112,088	178,773
34	Riverside	RM	--	--	--	--	--	7,275	--	1,140	8,415
35	Roblin	RM	--	--	--	--	--	28,322	--	--	28,322
36	Rosburn	RM	--	--	--	--	--	177,494	--	156,000	333,494
37	Russell	RM	--	--	--	--	--	1,053	130,806	160,055	291,914
38	Ste. Rose	RM	--	--	--	--	--	--	41,773	191,958	233,731
39	Saskatchewan	RM	--	--	--	--	--	--	329,050	155,000	484,050
40	Shellmouth-Boulton	RM	--	--	--	--	--	--	250,426	290,490	540,916
41	Shoal Lake	RM	--	--	--	--	--	10,493	165,379	100,000	275,872
42	Sifton	RM	--	--	--	--	--	60,792	--	2,066	62,858
43	Silver Creek	RM	--	--	--	--	60,000	85,277	39,000	91,700	275,977
44	South Cypress	RM	--	--	--	--	--	6,233	79,250	155,000	240,483
45	Strathclair	RM	--	--	--	--	--	--	27,285	7,500	34,785
46	Strathcona	RM	--	--	--	--	--	47,264	55,149	--	102,413
47	Victoria Beach	RM	--	--	--	--	--	47,233	--	--	47,233
48	Whitewater	RM	--	--	--	--	--	303,506	--	--	303,506
49	Winchester	RM	--	67,677	--	--	--	112,478	--	195,000	375,155
50	Woodworth	RM	--	--	--	--	--	10,389	129,590	120,260	260,239
Populations 1,000 - 5,000											
51	Alexander	RM	--	46,491	--	--	--	1,101,785	269,414	--	1,417,690
52	Alonsa	RM	--	--	--	--	--	177,324	--	371,250	548,574
53	Argyle	RM	--	--	--	--	--	30,500	--	--	30,500
54	Armstrong	RM	--	--	--	--	--	65,544	5,423	--	70,967
55	Bifrost	RM	--	120,000	--	--	--	--	202,278	164,930	487,208
56	Brokenhead	RM	--	--	--	--	--	--	--	418,338	418,338
57	Cartier	RM	--	--	--	--	--	70,238	--	--	70,238
58	Coldwell	RM	--	--	--	--	--	23,044	19,980	--	43,024
59	Comwallis	RM	--	--	--	--	--	509,293	85,293	2,873	597,459
60	Dauphin	RM	--	--	--	--	--	188,902	--	--	188,902
61	De Salaberry	RM	--	--	--	--	10,000	13,937	120,421	28,600	172,958
62	Dufferin	RM	--	--	1,239,102	--	--	126,824	318,418	--	1,684,344
63	Elton	RM	--	--	--	--	--	73,708	--	--	73,708
64	Fisher	RM	--	--	--	--	--	10,084	--	--	10,084
65	Franklin	RM	--	--	--	--	--	338,156	223,464	--	561,620
66	Grahamdale	RM	--	--	--	--	--	10,111	447,114	--	457,225
67	Grey	RM	--	--	--	--	--	49,565	290,797	139,761	480,123
68	Headingley	RM	--	--	--	--	--	30,730	2,000	--	32,730
69	Kelsey	RM	--	--	--	--	--	54,412	--	--	54,412
70	Killarney-Turtle Mountain	M	2,315,401	6,349,509	--	--	--	1,406,110	1,999,511	75,255	12,145,786
71	La Broquerie	RM	--	--	--	--	--	30,203	78,756	--	108,959
72	Lac du Bonnet	RM	--	277,256	--	--	--	59,919	359,521	240,000	936,696
73	Lorne	RM	--	--	--	--	--	2,314	208,029	--	210,343
74	Minitonas	RM	--	--	--	--	--	164,527	--	--	164,527
75	Montcalm	RM	--	--	--	--	--	189,458	--	170,130	359,588
76	Morris	RM	--	--	170,442	--	--	52,304	262,575	--	485,321
77	Mountain	RM	--	--	--	--	--	4,641	--	10,700	15,341
78	North Cypress	RM	--	--	--	--	--	--	296,671	78,645	375,316
79	North Norfolk	RM	--	--	--	--	--	--	472,800	105,395	578,195
80	Oakland	RM	--	--	--	--	--	58,093	80,877	55,640	194,610
81	Park	RM	--	450,000	5,859	--	--	11,200	--	--	467,059
82	Pembina	RM	--	--	--	--	--	39,366	87,799	--	127,165
83	Piney	RM	--	--	--	--	--	14,827	--	--	14,827
84	Pipestone	RM	--	--	--	--	--	102,560	667,340	264,621	1,034,521
85	Reynolds	RM	--	--	--	--	--	--	8,408	--	8,408
86	Rhineland	RM	--	--	--	--	--	508,903	58,824	--	567,727
87	Roland	RM	--	--	--	--	--	241,683	--	--	241,683
88	Rosedale	RM	--	--	--	--	--	95,915	--	--	95,915
89	Rosser	RM	--	--	--	--	--	14,435	94,717	--	109,152
90	Ste. Anne	RM	--	--	--	--	500	16,912	266,305	--	283,717
91	St. Francois Xavier	RM	71,191	172,048	--	--	--	185,576	236,535	457,710	1,123,060
92	St. Laurent	RM	--	--	--	--	--	56,461	112,387	160,000	328,848
93	Shell River	RM	--	--	--	--	--	219,259	110,723	334,300	664,282
94	Siglunes	RM	--	--	--	--	--	--	--	--	--
95	South Norfolk	RM	--	--	--	--	--	63,581	--	--	63,581
96	Stuartburn	RM	--	--	--	--	--	14,980	8,766	--	23,746
97	Swan River	RM	--	--	227,482	--	--	44,745	--	(4,939)	267,288
98	Thompson	RM	--	48,272	--	--	10,664	9,093	85,600	11,411	165,040
99	Victoria	RM	--	--	--	--	--	103,147	5,000	32,980	141,127
100	Wallace	RM	--	--	--	--	--	75,266	120,000	74,854	270,120
101	West. St. Paul	RM	--	--	--	--	--	525,415	2,908,265	--	3,433,680
102	Westbourne	RM	--	--	--	--	--	--	128,615	626,511	755,126
103	Whitehead	RM	--	--	--	--	--	70,808	138,030	100,000	308,838
104	Whitemouth	RM	--	--	--	--	--	151,723	14,695	--	166,418
105	Woodlands	RM	--	--	173,547	--	--	357,559	56,685	--	587,791
Populations over 5,000											
106	East St. Paul	RM	--	--	--	--	--	1,755,128	--	--	1,755,128
107	Gimli	RM	--	2,703,954	113,493	--	3,149,633	115,156	343,000	2,137,632	8,562,868
108	Hanover	RM	--	957,645	--	--	--	989,283	--	11,522	1,958,450
109	Macdonald	RM	--	46,027	--	--	--	722,185	--	834,689	1,602,901
110	Portage la Prairie	RM	--	--	--	--	--	--	1,763,602	135,000	1,898,602
111	Ritchot	RM	--	--	--	--	--	547,230	--	197,950	745,180
112	Rockwood	RM	--	--	--	--	--	190,669	1,160,017	--	1,350,686
113	St. Andrews	RM	--	--	--	--	--	421,537	--	179,858	601,395
114	St. Clements	RM	--	--	136,478	--	--	228,119	1,088,836	--	1,453,433
115	Springfield	RM	--	--	--	--	--	906,780	--	--	906,780
116	Stanley	RM	--	--	--	--	--	25,478	711,997	--	737,475
117	Tache	RM	--	--	251,480	--	--	813,264	--	64,216	1,128,960
Total Rural Municipalities			2,551,730	11,509,675	2,414,715	--	--	17,791,005	18,253,184	11,383,460	67,139,974

Expenditures		Application of Funds					Unexpended 2008	Total	#
Local Improvements	Fixed Assets	Retirement of Loans	Accounts Payable	Debtenture Discount and Interest	Miscellaneous				
776	207,090	--	--	--	--	--	207,866	1	
--	240,271	--	--	--	--	--	240,271	2	
--	62,262	--	--	--	--	--	62,262	3	
--	486,786	--	--	--	--	--	486,788	4	
160,000	116,230	--	--	--	--	--	276,230	5	
--	254,755	--	--	--	--	--	254,755	6	
--	548,375	--	--	--	--	--	548,375	7	
13,421	35,000	--	--	--	--	--	48,421	8	
--	75,928	--	--	--	--	--	75,928	9	
--	460,661	--	--	--	--	--	460,661	10	
--	60,012	--	--	--	--	--	60,012	11	
--	132,635	--	--	--	--	--	132,635	12	
--	22,646	--	--	--	--	--	22,646	13	
--	319,704	--	--	--	--	--	319,704	14	
--	272,234	--	--	--	--	--	272,234	15	
--	242,707	--	--	--	--	--	242,707	16	
--	24,446	--	--	--	--	--	24,446	17	
116,461	34,108	--	--	--	--	--	150,569	18	
31,685	140,895	--	--	--	--	--	172,580	19	
--	70,437	--	--	--	--	--	70,437	20	
--	14,973	--	--	--	--	--	14,973	21	
--	55,977	--	--	--	--	--	55,977	22	
--	41,158	--	--	--	--	--	41,158	23	
--	14,009	--	--	--	--	--	14,009	24	
128,794	158,927	--	--	--	--	--	287,721	25	
--	56,736	--	--	--	--	--	56,736	26	
--	125,973	--	--	--	--	--	125,973	27	
6,205	3,500	--	--	--	--	--	9,705	28	
107,267	222,889	--	--	--	--	--	330,156	29	
11,840	243,674	--	--	--	--	--	255,514	30	
--	308,372	--	--	--	--	266,034	574,406	31	
--	240,220	--	--	--	--	--	240,220	32	
8,901	169,872	--	--	--	--	--	178,773	33	
427	7,988	--	--	--	--	--	8,415	34	
--	28,322	--	--	--	--	--	28,322	35	
--	333,494	--	--	--	--	--	333,494	36	
--	291,914	--	--	--	--	--	291,914	37	
--	233,731	--	--	--	--	--	233,731	38	
131,000	353,050	--	--	--	--	--	484,050	39	
--	540,916	--	--	--	--	--	540,916	40	
37,042	238,830	--	--	--	--	--	275,872	41	
--	62,858	--	--	--	--	--	62,858	42	
--	275,977	--	--	--	--	--	275,977	43	
--	230,298	--	--	--	10,185	--	240,483	44	
--	34,785	--	--	--	--	--	34,785	45	
--	51,801	--	--	--	50,612	--	102,413	46	
--	47,233	--	--	--	--	--	47,233	47	
48,707	254,799	--	--	--	--	--	303,506	48	
60,332	307,478	--	--	--	7,345	--	375,155	49	
--	260,239	--	--	--	--	--	260,239	50	
--	1,417,690	--	--	--	--	--	1,417,690	51	
--	548,574	--	--	--	--	--	548,574	52	
--	30,500	--	--	--	--	--	30,500	53	
--	70,967	--	--	--	--	--	70,967	54	
120,000	367,208	--	--	--	--	--	487,208	55	
--	418,338	--	--	--	--	--	418,338	56	
--	70,238	--	--	--	--	--	70,238	57	
--	43,024	--	--	--	--	--	43,024	58	
--	597,459	--	--	--	--	--	597,459	59	
--	188,902	--	--	--	--	--	188,902	60	
--	172,958	--	--	--	--	--	172,958	61	
902,672	781,672	--	--	--	--	--	1,684,344	62	
--	73,708	--	--	--	--	--	73,708	63	
--	10,084	--	--	--	--	--	10,084	64	
--	561,620	--	--	--	--	--	561,620	65	
--	357,225	--	100,000	--	--	--	457,225	66	
--	480,123	--	--	--	--	--	480,123	67	
--	32,730	--	--	--	--	--	32,730	68	
--	54,412	--	--	--	--	--	54,412	69	
304,673	5,385,907	6,000,000	397,103	--	--	58,103	12,145,786	70	
--	108,959	--	--	--	--	--	108,959	71	
--	936,696	--	--	--	--	--	936,696	72	
--	210,343	--	--	--	--	--	210,343	73	
--	164,527	--	--	--	--	--	164,527	74	
--	359,588	--	--	--	--	--	359,588	75	
--	485,321	--	--	--	--	--	485,321	76	
--	15,341	--	--	--	--	--	15,341	77	
120,886	254,430	--	--	--	--	--	375,316	78	
--	578,195	--	--	--	--	--	578,195	79	
--	194,610	--	--	--	--	--	194,610	80	
455,859	11,200	--	--	--	--	--	467,059	81	
--	127,165	--	--	--	--	--	127,165	82	
--	14,827	--	--	--	--	--	14,827	83	
--	1,034,521	--	--	--	--	--	1,034,521	84	
--	8,408	--	--	--	--	--	8,408	85	
--	567,727	--	--	--	--	--	567,727	86	
17,382	224,301	--	--	--	--	--	241,683	87	
80,915	15,000	--	--	--	--	--	95,915	88	
3,397	105,755	--	--	--	--	--	109,152	89	
--	283,717	--	--	--	--	--	283,717	90	
--	594,159	528,901	--	--	--	--	1,123,060	91	
--	328,848	--	--	--	--	--	328,848	92	
--	664,282	--	--	--	--	--	664,282	93	
--	--	--	--	--	--	--	--	94	
--	63,581	--	--	--	--	--	63,581	95	
--	23,746	--	--	--	--	--	23,746	96	
--	267,288	--	--	--	--	--	267,288	97	
--	165,040	--	--	--	--	--	165,040	98	
--	141,127	--	--	--	--	--	141,127	99	
17,647	252,473	--	--	--	--	--	270,120	100	
--	3,433,680	--	--	--	--	--	3,433,680	101	
--	755,126	--	--	--	--	--	755,126	102	
1,814	281,978	10,498	--	--	14,548	--	308,838	103	
--	166,418	--	--	--	--	--	166,418	104	
79,520	250,122	236,858	--	--	21,291	--	587,791	105	
--	1,755,128	--	--	--	--	--	1,755,128	106	
100,000	4,720,297	117,363	3,625,208	--	--	--	8,562,868	107	
957,645	1,000,805	--	--	--	--	--	1,958,450	108	
--	1,556,874	46,027	--	--	--	--	1,602,901	109	
--	1,898,602	--	--	--	--	--	1,898,602	110	
--	745,180	--	--	--	--	--	745,180	111	
49,061	1,301,625	--	--	--	--	--	1,350,686	112	
--	601,395	--	--	--	--	--	601,395	113	
136,478	1,211,955	105,000	--	--	--	--	1,453,433	114	
--	906,780	--	--	--	--	--	906,780	115	
--	592,490	144,985	--	--	--	--	737,475	116	
--	1,128,960	--	--	--	--	--	1,128,960	117	
4,210,807	51,189,106	7,189,632	4,122,311	--	103,981	324,137	67,139,974		

GENERAL FUNDS SOURCE AND APPLICATION OF CAPITAL FUNDS FOR THE YEAR ENDED DECEMBER 31, 2008

#	Urban Municipalities	Type	Source of Funds								
			Unexpended 2007	Debentures Issued	Borrowing	Prepayments	Provincial & Federal Govt. Grants	Revenue Funds	Reserve Funds	Miscellaneous	Total
Populations under 1,000											
118	Benito	V	--	--	--	--	--	45,669	--	32,400	78,069
119	Binscarth	V	--	--	--	--	--	21,072	40,000	--	61,072
120	Birtle	T	--	--	--	--	--	203,496	--	55,640	259,136
121	Bowsman	V	--	--	--	--	--	--	--	--	--
122	Cartwright	V	--	--	--	--	--	9,529	--	3	9,532
123	Churchill	T	--	--	--	--	--	205,852	--	--	205,852
124	Crystal City	V	--	--	--	--	--	--	35,648	--	35,648
125	Deloraine	T	--	67,677	--	--	--	119,516	81,559	40,000	308,752
126	Dunnottar	V	--	--	--	--	--	93,465	--	25,000	118,465
127	Elkhorn	V	--	--	--	--	--	41,561	13,260	--	54,821
128	Emerson	T	--	--	--	--	--	31,198	8,735	9,924	49,857
129	Erickson	T	--	--	--	--	--	--	68,454	--	68,454
130	Ethelbert	V	--	--	--	--	--	5,786	--	--	5,786
131	Gilbert Plains	T	--	--	--	--	--	34,553	21,357	--	55,910
132	Gladstone	T	--	--	--	--	--	104,975	33,000	--	137,975
133	Glenboro	V	--	--	--	--	--	5,020	--	9,700	14,720
134	Grand Rapids	T	--	--	--	--	2,067,848	111,351	--	--	2,179,199
135	Grandview	T	--	--	--	--	--	10,704	21,135	--	31,839
136	Gretna	T	--	--	--	--	--	22,038	23,883	--	45,921
137	Hamiota	T	--	--	--	--	--	24,792	--	5,340	30,132
138	Hartney	T	586	--	--	--	--	17,203	--	1,502	19,291
139	Leaf Rapids	T	--	--	--	--	--	--	--	--	--
140	Lynn Lake	T	--	--	--	--	--	32,051	--	--	32,051
141	MacGregor	T	--	--	--	--	--	--	38,519	--	38,519
142	Manitou	T	--	--	--	--	--	31,908	--	--	31,908
143	McCreary	V	--	--	--	--	--	6,517	--	--	6,517
144	Mitonas	T	--	--	--	--	--	41,756	--	--	41,756
145	Notre Dame de Lourdes	V	--	--	--	--	--	29,024	--	--	29,024
146	Oak Lake	T	--	--	--	--	--	6,276	--	--	6,276
147	Pilot Mound	T	--	--	--	--	--	10,132	--	--	10,132
148	Plum Coulee	T	--	--	9,467	20,533	--	119,111	--	--	149,111
149	Rapid City	T	--	--	--	--	--	4,000	38,000	--	42,000
150	Riverton	V	--	--	--	--	--	--	--	--	--
151	Rosburn	T	--	--	--	--	--	2,857	12,000	--	14,857
152	St. Claude	V	--	160,000	--	--	--	211,494	--	--	371,494
153	St. Lazare	V	--	--	--	--	--	7,140	--	--	7,140
154	St. Pierre-Jolys	V	--	55,000	123,292	--	--	97,431	81,891	--	357,614
155	Ste. Rose du Lac	T	--	--	--	--	--	164,602	--	--	164,602
156	Shoal Lake	T	--	--	--	--	--	198,560	--	--	198,560
157	Snow Lake	T	--	--	--	--	--	216,985	--	--	216,985
158	Somerset	V	--	--	--	--	--	11,971	--	--	11,971
159	Treherne	T	--	--	2,677	--	--	24,301	--	--	26,978
160	Waskada	V	--	--	--	--	--	14,200	10,622	--	24,822
161	Wawanesa	V	--	160,000	--	--	--	9,390	--	--	169,390
162	Winnipegosis	V	--	--	--	--	--	585	694,157	24,563	719,305
Populations 1,000 - 5,000											
163	Altona	T	33,846	--	975,038	--	--	1,352,341	--	--	2,361,225
164	Arborg	T	--	51,000	--	--	--	29,090	--	--	80,090
165	Beausejour	T	--	498,768	73,710	--	--	200,013	14,880	--	787,371
166	Boissevain	T	--	--	38,060	--	--	18,243	--	51,680	107,983
167	Carberry	T	--	--	--	--	--	5,710	154,784	18,636	179,130
168	Carman	T	--	323,332	322,593	--	--	168,712	9,845	--	824,482
169	Gillam	T	--	--	--	--	--	226,796	--	--	226,796
170	Lac du Bonnet	T	--	--	--	--	--	125,963	--	--	125,963
171	Melita	T	--	--	--	--	200,000	62,446	--	172,930	435,376
172	Minnedosa	T	--	--	--	--	--	637,960	--	300	638,260
173	Morris	T	--	--	--	--	--	195,275	9,632	--	204,907
174	Neepawa	T	--	--	--	--	--	159,765	57,830	--	217,595
175	Niverville	T	--	1,078,529	--	--	--	272,188	178,572	14,450	1,543,739
176	Pinawa	LGD	--	--	--	--	--	--	227,503	--	227,503
177	Powerview/Pine Falls	T	--	1,700,000	231,769	--	--	1,286,314	--	--	3,218,083
178	Rivers	T	--	--	--	--	--	54,647	258,064	5,725	318,436
179	Roblin	T	--	74,078	--	--	--	177,321	23,497	--	274,896
180	Russell	T	--	--	--	--	--	755	--	--	755
181	Ste. Anne	T	--	105,000	--	12,782	--	36,602	--	--	154,384
182	Souris	T	--	--	--	--	--	18,032	416,798	--	434,830
183	Stonewall	T	--	--	--	--	--	242,828	--	--	242,828
184	Swan River	T	--	--	--	--	--	247,930	238,513	--	486,443
185	Teulon	T	--	--	--	--	--	13,241	--	--	13,241
186	Virten	T	476,868	427,946	360,985	4,040	--	477,798	1,631	140,378	1,889,646
187	Winnipeg Beach	T	--	--	--	--	--	6,559	22,361	--	28,920
Populations over 5,000											
188	Brandon	C	--	--	--	--	--	1,840,348	11,260,799	--	13,101,147
189	Dauphin	C	--	--	--	--	--	825,167	--	--	825,167
190	Flin Flon	C	--	--	--	--	--	1,519,368	470,790	--	1,990,158
191	Morden	T	--	--	--	--	--	1,195,375	1,523,402	92,000	2,810,777
192	Portage la Prairie	C	--	505,000	3,759,052	--	--	344,972	1,648,632	--	6,257,656
193	Selkirk	C	11,558	--	--	--	--	24,657	425,467	--	461,882
194	Steinbach	C	--	126,000	33,907	44,872	37,407	1,953,677	2,363,413	197,584	4,756,860
195	The Pas	T	5,026	--	--	--	--	85,842	458,939	14,660	564,467
196	Thompson	C	--	--	--	--	--	4,302,842	--	--	4,302,842
197	Winkler	C	--	344,008	3,134,655	--	--	382,932	573,662	--	4,435,257
Total Urban Municipalities			527,884	5,676,338	9,065,205	82,227	2,305,255	20,839,780	21,561,234	912,415	60,970,338
198	Winnipeg	C	--	--	--	--	53,668,000	--	--	144,088,000	197,756,000

Summary											
Rural Municipalities:											
Populations under 1,000			165,138	338,473	96,832	--	65,408	3,311,036	2,333,696	3,903,628	10,214,211
Populations 1,000 - 5,000			2,386,592	7,463,576	1,816,432	--	21,164	7,765,140	10,852,036	3,918,965	34,223,905
Populations over 5,000			--	3,707,626	501,451	--	3,149,633	6,714,829	5,067,452	3,560,867	22,701,858
Total Rural Municipalities			2,551,730	11,509,675	2,414,715	--	3,236,205	17,791,005	18,253,184	11,383,460	67,139,974
Urban Municipalities:											
Populations under 1,000			586	442,677	135,436	20,533	2,067,848	2,348,071	1,222,220	204,072	6,441,443
Populations 1,000 - 5,000			510,714	4,258,653	2,002,155	16,822	200,000	6,016,529	1,613,910	404,099	15,022,882
Populations over 5,000			16,584	975,008	6,927,614	44,872	37,407	12,475,180	18,725,104	304,244	39,506,013
Total Urban Municipalities			527,884	5,676,338	9,065,205	82,227	2,305,255	20,839,780	21,561,234	912,415	60,970,338
Sub-total			3,079,614	17,186,013	11,479,920	82,227	5,541,460	38,630,785	39,814,418	12,295,875	128,110,312
City of Winnipeg			--	--	--	--	53,668,000	--	--	144,088,000	197,756,000
Total			3,079,614	17,186,013	11,479,920	82,227	59,209,460	38,630,785	39,814,418	156,383,875	325,866,312

Expenditures		Application of Funds						Total	#
Local Improvements	Fixed Assets	Retirement of Loans	Accounts Payable	Debtore Discount and Interest	Miscellaneous	Unexpended 2008			
--	78,069	--	--	--	--	--	78,069	118	
61,072	--	--	--	--	--	--	61,072	119	
--	259,136	--	--	--	--	--	259,136	120	
--	--	--	--	--	--	--	--	121	
--	9,532	--	--	--	--	--	9,532	122	
--	205,852	--	--	--	--	--	205,852	123	
10,163	25,485	--	--	--	--	--	35,648	124	
138,045	163,362	--	--	--	7,345	--	308,752	125	
--	118,465	--	--	--	--	--	118,465	126	
--	54,821	--	--	--	--	--	54,821	127	
--	49,857	--	--	--	--	--	49,857	128	
38,454	30,000	--	--	--	--	--	68,454	129	
--	5,786	--	--	--	--	--	5,786	130	
--	55,910	--	--	--	--	--	55,910	131	
--	137,975	--	--	--	--	--	137,975	132	
--	5,020	--	--	--	9,700	--	14,720	133	
--	2,179,199	--	--	--	--	--	2,179,199	134	
14,135	17,704	--	--	--	--	--	31,839	135	
--	45,921	--	--	--	--	--	45,921	136	
10,584	19,548	--	--	--	--	--	30,132	137	
--	18,705	--	--	--	--	586	19,291	138	
--	--	--	--	--	--	--	--	139	
--	32,051	--	--	--	--	--	32,051	140	
--	38,519	--	--	--	--	--	38,519	141	
--	31,908	--	--	--	--	--	31,908	142	
6,517	--	--	--	--	--	--	6,517	143	
--	41,756	--	--	--	--	--	41,756	144	
--	15,094	13,930	--	--	--	--	29,024	145	
1,792	4,484	--	--	--	--	--	6,276	146	
--	10,132	--	--	--	--	--	10,132	147	
30,000	113,456	--	5,655	--	--	--	149,111	148	
38,000	4,000	--	--	--	--	--	42,000	149	
--	--	--	--	--	--	--	--	150	
--	14,857	--	--	--	--	--	14,857	151	
--	371,494	--	--	--	--	--	371,494	152	
--	7,140	--	--	--	--	--	7,140	153	
--	357,614	--	--	--	--	--	357,614	154	
--	164,602	--	--	--	--	--	164,602	155	
181,083	17,477	--	--	--	--	--	198,560	156	
--	216,985	--	--	--	--	--	216,985	157	
--	11,971	--	--	--	--	--	11,971	158	
--	26,978	--	--	--	--	--	26,978	159	
--	24,822	--	--	--	--	--	24,822	160	
--	151,455	--	--	--	--	17,935	169,390	161	
--	719,305	--	--	--	--	--	719,305	162	
975,038	1,315,670	--	44,081	--	--	26,436	2,361,225	163	
--	29,090	51,000	--	--	--	--	80,090	164	
51,710	214,893	520,768	--	--	--	--	787,371	165	
94,526	13,457	--	--	--	--	--	107,983	166	
41,429	137,701	--	--	--	--	--	179,130	167	
--	784,794	688	--	--	39,000	--	824,482	168	
--	226,796	--	--	--	--	--	226,796	169	
--	125,963	--	--	--	--	--	125,963	170	
--	435,376	--	--	--	--	--	435,376	171	
510,939	127,321	--	--	--	--	--	638,260	172	
--	204,907	--	--	--	--	--	204,907	173	
--	217,595	--	--	--	--	--	217,595	174	
--	1,543,739	--	--	--	--	--	1,543,739	175	
--	227,503	--	--	--	--	--	227,503	176	
--	3,163,623	54,460	--	--	--	--	3,218,083	177	
550	317,886	--	--	--	--	--	318,436	178	
--	274,896	--	--	--	--	--	274,896	179	
--	755	--	--	--	--	--	755	180	
--	154,384	--	--	--	--	--	154,384	181	
--	434,830	--	--	--	--	--	434,830	182	
--	242,828	--	--	--	--	--	242,828	183	
--	291,807	--	--	--	194,636	--	486,443	184	
--	13,241	--	--	--	--	--	13,241	185	
362,616	602,798	--	--	--	--	924,232	1,889,646	186	
--	28,920	--	--	--	--	--	28,920	187	
4,755,326	8,345,821	--	--	--	--	--	13,101,147	188	
--	825,167	--	--	--	--	--	825,167	189	
--	1,990,158	--	--	--	--	--	1,990,158	190	
1,066,749	1,744,028	--	--	--	--	--	2,810,777	191	
2,544,242	3,208,414	505,000	--	--	--	--	6,257,656	192	
--	450,124	--	--	--	--	11,558	461,682	193	
1,837,668	2,885,285	--	--	--	--	33,907	4,756,860	194	
24,740	520,041	--	--	--	19,686	--	564,467	195	
--	4,302,842	--	--	--	--	--	4,302,842	196	
--	1,608,228	2,483,021	--	--	344,008	--	4,435,257	197	
12,795,378	42,867,328	3,628,867	49,736	--	614,375	1,014,654	60,970,338		
--	150,758,000	18,886,000	--	--	28,112,000	--	197,756,000	198	

862,858	9,017,177	--	--	--	68,142	266,034	10,214,211
2,104,765	24,751,838	6,776,257	497,103	--	35,839	58,103	34,223,905
1,243,184	17,420,091	413,375	3,625,208	--	--	--	22,701,858
4,210,807	51,189,106	7,189,632	4,122,311	--	103,981	324,137	67,139,974
529,845	5,856,447	13,930	5,655	--	17,045	18,521	6,441,443
2,036,808	11,130,773	626,916	44,081	--	233,636	950,668	15,022,882
10,228,725	25,880,108	2,988,021	--	--	363,694	45,465	39,506,013
12,795,378	42,867,328	3,628,867	49,736	--	614,375	1,014,654	60,970,338
17,006,185	94,056,434	10,818,499	4,172,047	--	718,356	1,338,791	128,110,312
--	150,758,000	18,886,000	--	--	28,112,000	--	197,756,000
17,006,185	244,814,434	29,704,499	4,172,047	--	28,830,356	1,338,791	325,866,312

UTILITY FUNDS SOURCE AND APPLICATION OF CAPITAL FUNDS FOR THE YEAR ENDED DECEMBER 31, 2008

#	Rural Municipalities	Type	Source of Funds								Total
			Unexpended 2007	Debtentures Issued	Borrowing	Prepayments	Provincial & Federal Govt. Grants	Revenue Funds	Reserve Funds	Miscellaneous	
Populations under 1,000											
1	Albert	RM	--	--	--	--	--	--	--	--	
2	Archie	RM	--	--	--	--	--	597	--	597	
3	Arthur	RM	--	--	--	--	--	--	--	--	
4	Birtle	RM	--	--	--	--	--	--	--	--	
5	Blanshard	RM	--	--	--	--	--	6,800	--	6,800	
6	Brenda	RM	--	--	--	--	--	--	--	--	
7	Cameron	RM	--	--	--	--	--	--	--	--	
8	Clanwilliam	RM	--	--	--	--	--	--	--	--	
9	Daly	RM	--	--	--	--	--	--	--	--	
10	Edward	RM	--	--	--	--	--	--	--	--	
11	Elice	RM	--	--	--	--	--	--	--	--	
12	Eriksdale	RM	--	--	--	--	--	--	--	--	
13	Ethelbert	RM	--	--	--	--	--	--	--	--	
14	Gilbert Plains	RM	--	--	--	--	--	--	--	--	
15	Glenella	RM	--	--	--	--	--	--	--	--	
16	Glenwood	RM	--	--	--	--	--	--	--	--	
17	Grandview	RM	--	--	--	--	--	--	--	--	
18	Hamiota	RM	--	--	--	--	--	--	--	--	
19	Harrison	RM	--	--	--	--	--	--	--	--	
20	Hillsburg	RM	--	--	--	--	--	--	--	--	
21	Lakeview	RM	--	--	--	--	--	7,934	--	7,934	
22	Langford	RM	--	--	--	--	--	--	--	--	
23	Lansdowne	RM	--	528,200	89,250	--	992,364	--	1,686,728	3,296,542	
24	Lawrence	RM	--	--	--	--	--	--	--	--	
25	Louise	RM	--	--	--	--	--	--	--	--	
26	McCreary	RM	--	--	--	--	--	--	--	--	
27	Miniota	RM	--	--	--	--	--	--	--	--	
28	Minto	RM	--	--	--	--	--	--	--	--	
29	Morton	RM	--	--	--	--	--	--	--	--	
30	Mossey River	RM	--	--	--	--	--	--	--	--	
31	Mystery Lake	LGD	--	--	--	--	--	--	--	--	
32	Ochre River	RM	--	--	--	--	27,349	63,816	--	91,165	
33	Odanah	RM	--	--	--	--	--	--	--	--	
34	Riverside	RM	--	--	--	--	--	62,319	--	62,319	
35	Roblin	RM	--	--	--	--	--	--	--	--	
36	Rosburn	RM	--	--	--	--	--	--	--	--	
37	Russell	RM	--	--	--	--	--	--	--	--	
38	Ste. Rose	RM	--	--	--	--	--	--	--	--	
39	Saskatchewan	RM	--	--	--	--	--	--	--	--	
40	Shelldmouth-Boulton	RM	--	--	--	--	--	--	24,777	24,777	
41	Shoal Lake	RM	20,284	30,671	--	16,660	--	--	--	67,615	
42	Sifton	RM	--	--	--	--	--	--	--	--	
43	Silver Creek	RM	--	--	--	--	--	--	--	--	
44	South Cypress	RM	--	--	--	--	--	--	--	--	
45	Strathclair	RM	--	--	--	--	--	114,650	--	114,650	
46	Strathcona	RM	--	--	18,218	--	--	--	--	18,218	
47	Victoria Beach	RM	--	--	--	--	--	--	--	--	
48	Whitewater	RM	--	--	--	--	--	--	--	--	
49	Winchester	RM	--	--	--	--	--	--	--	--	
50	Woodworth	RM	--	--	--	--	--	--	--	--	
Populations 1,000 - 5,000											
51	Alexander	RM	--	--	--	--	--	--	--	--	
52	Alonsa	RM	--	--	--	--	--	--	--	--	
53	Argyle	RM	40	--	--	--	--	5,013	1	5,054	
54	Armstrong	RM	--	--	--	--	--	--	--	--	
55	Bifrost	RM	--	--	--	--	--	--	--	--	
56	Brokenhead	RM	--	546,968	--	200,595	722,202	--	--	1,469,765	
57	Cartier	RM	--	--	--	--	48,205	25,719	--	73,924	
58	Coldwell	RM	--	--	--	--	--	--	--	--	
59	Cornwallis	RM	--	--	--	--	--	--	--	--	
60	Dauphin	RM	--	--	--	--	--	--	--	--	
61	De Salaberry	RM	--	--	201,486	--	402,972	--	--	604,458	
62	Dufferin	RM	--	--	--	--	--	69,843	--	69,843	
63	Elton	RM	--	--	--	--	--	1	--	1	
64	Fisher	RM	--	--	--	--	--	23,184	--	23,184	
65	Franklin	RM	--	--	--	23,192	--	7,381	--	30,573	
66	Grahamdale	RM	--	--	--	--	--	--	--	--	
67	Grey	RM	--	288,000	419,296	305,608	165,000	--	57,000	2,575,319	
68	Headingley	RM	--	--	--	--	--	--	238,536	238,536	
69	Kelsey	RM	--	--	--	--	--	1,780	--	1,780	
70	Killamey-Turtle Mountain	M	--	--	--	--	--	--	--	--	
71	La Broquerie	RM	--	--	--	--	--	--	--	--	
72	Lac du Bonnet	RM	--	--	--	--	--	--	--	--	
73	Lorne	RM	--	--	14,760	--	--	--	--	14,760	
74	Minitonas	RM	--	--	--	--	--	--	--	--	
75	Montcalm	RM	--	--	--	--	--	--	--	--	
76	Morris	RM	--	--	17,501	--	--	--	--	17,501	
77	Mountain	RM	--	423,548	53,375	--	56	--	38,554	515,533	
78	North Cypress	RM	--	--	--	--	--	--	--	--	
79	North Norfolk	RM	--	--	--	--	--	3,152	--	3,152	
80	Oakland	RM	--	--	--	--	--	--	--	--	
81	Park	RM	--	--	--	--	--	--	--	--	
82	Pembina	RM	--	--	--	--	--	--	--	--	
83	Piney	RM	--	--	--	--	--	--	--	--	
84	Pipestone	RM	--	--	--	--	--	--	--	--	
85	Reynolds	RM	--	--	--	--	--	--	--	--	
86	Rhineland	RM	--	--	--	--	--	74,314	--	74,314	
87	Roland	RM	--	19,100	--	--	--	21,836	--	40,936	
88	Rosedale	RM	--	--	--	--	--	--	--	--	
89	Rosser	RM	--	--	449,040	--	--	97,847	1,252,870	1,799,757	
90	Ste. Anne	RM	--	--	--	--	--	--	--	--	
91	St. Francois Xavier	RM	--	456,209	--	--	--	10,684	--	466,893	
92	St. Laurent	RM	--	--	--	--	--	--	--	--	
93	Shell River	RM	--	--	--	--	--	--	--	--	
94	Siglunes	RM	--	--	--	--	--	--	--	--	
95	South Norfolk	RM	--	--	150,000	--	38,667	--	--	188,667	
96	Stuartburn	RM	--	--	--	--	--	--	--	--	
97	Swan River	RM	--	--	--	--	--	--	--	--	
98	Thompson	RM	--	--	--	--	--	--	--	--	
99	Victoria	RM	--	--	--	--	--	--	--	--	
100	Wallace	RM	2,209,627	217,375	481,126	667,717	1,072,833	--	--	4,648,678	
101	West. St. Paul	RM	--	--	--	--	--	--	--	--	
102	Westbourne	RM	--	465,724	--	--	--	--	389,120	854,844	
103	Whitehead	RM	111,107	--	871,133	184,974	810,145	--	39,104	2,245,080	
104	Whitemouth	RM	--	328,968	12,105	113,314	155,997	95,373	--	728,473	
105	Woodlands	RM	--	--	--	--	--	--	22,716	--	
Populations over 5,000											
106	East St. Paul	RM	--	--	--	--	--	2,384,440	--	2,384,440	
107	Gimli	RM	--	--	--	--	--	--	--	--	
108	Hanover	RM	--	--	--	--	--	46,054	--	46,054	
109	Macdonald	RM	--	--	--	--	--	1,597,110	--	1,597,110	
110	Portage la Prairie	RM	--	463,519	--	--	--	1,904,892	--	2,368,411	
111	Ritchot	RM	--	--	--	--	--	--	10,480	10,480	
112	Rockwood	RM	--	--	1,772,621	--	1,118,515	--	--	3,043,052	
113	St. Andrews	RM	--	--	--	--	--	--	--	--	
114	St. Clements	RM	--	--	--	--	--	--	--	--	
115	Springfield	RM	--	--	395,980	--	36,894	619,438	592,450	2,067,239	
116	Stanley	RM	182,335	141,000	1,670	--	--	--	566,957	891,962	
117	Tache	RM	--	--	--	--	--	450,240	--	450,240	
Total Rural Municipalities			2,523,393	3,909,282	4,947,561	1,512,060	5,591,199	7,517,243	1,528,641	5,877,945	33,407,324

Expenditures		Application of Funds						Total	#
Local Improvements	Fixed Assets	Retirement of Loans	Accounts Payable	Debtore Discount and Interest	Miscellaneous	Unexpended 2008			
--	597	--	--	--	--	--	--	597	1
--	--	--	--	--	--	--	--	--	2
--	--	--	--	--	--	--	--	--	3
--	--	--	--	--	--	--	--	--	4
--	6,800	--	--	--	--	--	6,800	6,800	5
--	--	--	--	--	--	--	--	--	6
--	--	--	--	--	--	--	--	--	7
--	--	--	--	--	--	--	--	--	8
--	--	--	--	--	--	--	--	--	9
--	--	--	--	--	--	--	--	--	10
--	--	--	--	--	--	--	--	--	11
--	--	--	--	--	--	--	--	--	12
--	--	--	--	--	--	--	--	--	13
--	--	--	--	--	--	--	--	--	14
--	--	--	--	--	--	--	--	--	15
--	--	--	--	--	--	--	--	--	16
--	--	--	--	--	--	--	--	--	17
--	--	--	--	--	--	--	--	--	18
--	--	--	--	--	--	--	--	--	19
--	7,934	--	--	--	--	--	7,934	7,934	21
--	1,529,955	3,000	829,627	--	--	933,960	3,296,542	3,296,542	22
--	--	--	--	--	--	--	--	--	23
--	--	--	--	--	--	--	--	--	24
--	--	--	--	--	--	--	--	--	25
--	--	--	--	--	--	--	--	--	26
--	--	--	--	--	--	--	--	--	27
--	--	--	--	--	--	--	--	--	28
--	--	--	--	--	--	--	--	--	29
--	--	--	--	--	--	--	--	--	30
--	91,165	--	--	--	--	--	91,165	91,165	31
29,673	32,646	--	--	--	--	--	62,319	62,319	32
--	--	--	--	--	--	--	--	--	33
--	--	--	--	--	--	--	--	--	34
--	--	--	--	--	--	--	--	--	35
--	--	--	--	--	--	--	--	--	36
--	--	--	--	--	--	--	--	--	37
--	--	--	--	--	--	--	--	--	38
--	24,777	--	--	--	--	--	24,777	24,777	39
--	--	67,615	--	--	--	--	67,615	67,615	40
--	--	--	--	--	--	--	--	--	41
--	--	--	--	--	--	--	--	--	42
--	--	--	--	--	--	--	--	--	43
18,218	114,650	--	--	--	--	--	114,650	114,650	44
--	--	--	--	--	--	--	18,218	18,218	45
--	--	--	--	--	--	--	--	--	46
--	--	--	--	--	--	--	--	--	47
--	--	--	--	--	--	--	--	--	48
--	--	--	--	--	--	--	--	--	49
--	--	--	--	--	--	--	--	--	50
--	--	--	--	--	--	--	--	--	51
--	5,013	--	--	--	--	41	5,054	5,054	52
--	--	--	--	--	--	--	--	--	53
--	--	1,469,765	--	--	--	--	1,469,765	1,469,765	54
--	73,924	--	--	--	--	--	73,924	73,924	55
--	--	--	--	--	--	--	--	--	56
--	--	--	--	--	--	--	--	--	57
--	--	--	--	--	--	--	--	--	58
--	604,458	--	--	--	--	--	604,458	604,458	59
--	69,843	--	--	--	--	--	69,843	69,843	60
--	1	--	--	--	--	--	1	1	61
--	23,184	--	--	--	--	--	23,184	23,184	62
--	30,573	--	--	--	--	--	30,573	30,573	63
288,000	413,146	478,002	1,231,171	--	--	165,000	2,575,319	2,575,319	64
238,536	--	--	--	--	--	--	238,536	238,536	65
--	1,780	--	--	--	--	--	1,780	1,780	66
--	--	--	--	--	--	--	--	--	67
--	14,760	--	--	--	--	--	14,760	14,760	68
--	--	--	--	--	--	--	--	--	69
--	--	--	--	--	--	--	--	--	70
17,501	515,533	--	--	--	--	--	17,501	17,501	71
--	--	--	--	--	--	--	515,533	515,533	72
--	3,152	--	--	--	--	--	3,152	3,152	73
--	--	--	--	--	--	--	--	--	74
--	--	--	--	--	--	--	--	--	75
--	--	--	--	--	--	--	--	--	76
--	74,314	--	--	--	--	--	74,314	74,314	77
--	40,936	--	--	--	--	--	40,936	40,936	78
--	1,799,757	--	--	--	--	--	1,799,757	1,799,757	79
--	9,183	--	--	--	457,710	--	466,893	466,893	80
--	--	--	--	--	--	--	--	--	81
--	--	--	--	--	--	--	--	--	82
--	48,031	101,969	--	--	--	38,667	188,667	188,667	83
--	--	--	--	--	--	--	--	--	84
--	--	--	--	--	--	--	--	--	85
--	--	--	--	--	--	--	--	--	86
2,078,190	--	759,457	--	--	--	1,811,031	4,648,678	4,648,678	87
--	854,844	--	--	--	--	--	854,844	854,844	88
--	525,135	--	1,719,945	--	--	--	2,245,080	2,245,080	89
--	371,836	330,614	3,307	--	22,716	--	728,473	728,473	90
--	--	--	--	--	--	--	--	--	91
--	2,384,440	--	--	--	--	--	2,384,440	2,384,440	92
--	46,054	--	--	--	--	--	46,054	46,054	93
--	1,597,110	--	--	--	--	--	1,597,110	1,597,110	94
188,079	2,180,332	--	--	--	--	--	2,368,411	2,368,411	95
10,480	--	--	--	--	--	--	10,480	10,480	96
--	2,453,107	--	--	--	--	589,945	3,043,052	3,043,052	97
--	--	--	--	--	--	--	--	--	98
--	1,671,259	--	395,980	--	--	--	2,067,239	2,067,239	99
604,711	--	114,000	61,556	--	--	--	891,962	891,962	100
--	616,934	--	--	--	--	--	616,934	616,934	101
3,473,985	18,236,566	3,324,422	4,241,586	--	480,426	3,650,339	33,407,324	33,407,324	102

UTILITY FUNDS SOURCE AND APPLICATION OF CAPITAL FUNDS FOR THE YEAR ENDED DECEMBER 31, 2008

#	Urban Municipalities	Type	Source of Funds								Total
			Unexpended 2007	Debentures Issued	Borrowing	Prepayments	Provincial & Federal Govt. Grants	Revenue Funds	Reserve Funds	Miscellaneous	
Populations under 1,000											
118	Benito	V	--	--	--	--	--	31,528	--	--	31,528
119	Binscarth	V	--	--	--	--	--	--	13,769	--	13,769
120	Birtle	T	--	--	--	--	--	625	--	--	625
121	Bowsman	V	--	--	--	--	--	--	--	--	--
122	Cartwright	V	--	--	--	--	--	--	--	--	--
123	Churchill	T	--	--	--	--	--	13,974	--	--	13,974
124	Crystal City	V	--	--	--	--	--	11,373	--	--	11,373
125	Deloraine	T	--	--	--	--	--	9,975	--	--	9,975
126	Dunottar	V	--	--	--	--	--	--	--	--	--
127	Elkhorn	V	--	--	--	--	--	--	--	--	--
128	Emerson	T	--	--	--	--	--	19,687	--	--	19,687
129	Erickson	V	--	--	--	--	--	--	--	--	--
130	Ethelbert	T	--	--	--	--	--	5,786	--	--	5,786
131	Gilbert Plains	T	--	--	--	--	--	26,561	--	--	26,561
132	Gladstone	T	--	--	--	--	--	54,119	70,000	9,818	133,937
133	Glenboro	V	--	--	--	--	--	--	--	--	--
134	Grand Rapids	T	--	--	--	--	--	--	--	--	--
135	Grandview	T	--	--	--	--	--	--	1,420	--	1,420
136	Gretna	T	--	--	--	--	--	--	--	--	--
137	Hamiota	T	--	--	--	--	--	184,323	--	--	184,323
138	Hartney	T	--	129,963	--	28,729	--	93,409	16,663	3,655	272,419
139	Leaf Rapids	T	--	--	--	--	--	--	--	--	--
140	Lynn Lake	T	--	--	--	--	--	19,677	--	--	19,677
141	MacGregor	T	--	--	--	--	--	--	10,856	--	10,856
142	Manitou	T	--	--	--	--	--	31,908	--	--	31,908
143	McCreary	V	--	--	--	--	--	127,242	--	--	127,242
144	Minitonas	T	--	--	--	--	--	2,049	--	--	2,049
145	Notre Dame de Lourdes	V	--	--	--	--	--	--	--	--	--
146	Oak Lake	T	--	--	--	--	--	--	--	--	--
147	Pilot Mound	T	--	--	--	--	--	--	--	--	--
148	Plum Coulee	T	--	--	--	--	--	--	--	--	--
149	Rapid City	T	--	--	--	--	--	20,463	--	--	20,463
150	Riverton	V	--	--	--	--	--	--	--	--	--
151	Rosburn	T	--	--	--	--	--	4,812	--	--	4,812
152	St. Claude	V	--	--	--	--	--	--	--	--	--
153	St. Lazare	V	--	--	--	--	--	--	--	--	--
154	St. Pierre-Jolys	V	--	--	19,667	--	--	--	--	--	19,667
155	Ste. Rose du Lac	T	--	30,888	--	--	--	40,000	--	--	70,888
156	Shoal Lake	T	--	--	--	--	--	7,600	--	--	7,600
157	Snow Lake	T	--	--	--	--	--	--	--	--	--
158	Somerset	V	--	--	--	--	--	--	--	--	--
159	Treherne	T	--	--	--	--	--	--	--	--	--
160	Waskada	V	--	--	--	--	--	--	--	--	--
161	Wawanesa	V	--	--	--	--	--	11,745	--	--	11,745
162	Winnipegosis	V	--	--	--	--	--	--	--	--	--
Populations 1,000 - 5,000											
163	Altona	T	--	75,500	4,564,796	--	1,600,000	102,651	1,020,000	--	7,362,947
164	Arborg	T	--	--	118,000	--	--	229,126	--	--	347,126
165	Beausejour	T	--	--	--	--	--	--	--	--	--
166	Boisvein	T	--	--	--	--	--	64,207	--	--	64,207
167	Carberry	T	--	--	--	--	--	--	--	--	--
168	Carman	T	--	1,225,000	--	--	--	428,587	--	--	1,653,587
169	Gillam	T	--	--	--	--	--	22,189	--	--	22,189
170	Lac du Bonnet	T	--	--	--	--	--	85,203	--	--	85,203
171	Melita	T	14,183	--	--	49,381	569,562	--	--	569,563	1,202,689
172	Minnedosa	T	--	--	54,840	--	--	1,024,206	--	--	1,079,046
173	Morris	T	--	--	--	--	--	277,358	--	--	277,358
174	Neepawa	T	--	--	627,922	--	--	220,465	--	236,371	1,084,758
175	Niverville	T	--	--	--	--	--	--	--	--	--
176	Pinawa	LGD	--	--	--	--	--	--	21,958	--	21,958
177	Powerview/Pine Falls	T	--	--	--	--	--	10,590	--	--	10,590
178	Rivers	T	392	--	--	--	--	2,602	9,832	11	12,837
179	Roblin	T	--	10,499	--	--	10,499	11,828	--	--	32,826
180	Russell	T	--	550,000	--	--	--	301,585	--	--	851,585
181	Ste. Anne	T	--	--	--	--	--	--	--	--	--
182	Souris	T	37,114	--	36,478	--	51,422	21,031	--	--	146,045
183	Stonewall	T	69,896	--	--	--	--	47,184	--	2,172	119,252
184	Swan River	T	--	--	--	--	--	273,963	--	--	273,963
185	Teulon	T	--	--	--	--	--	20,000	--	--	20,000
186	Virdean	T	1,860,426	422,976	--	55,000	--	26,376	--	33,644	2,398,422
187	Winnipeg Beach	T	--	--	--	--	--	--	--	--	--
Populations over 5,000											
188	Brandon	C	--	--	--	--	--	458,806	6,967,515	--	7,426,321
189	Dauphin	C	--	--	--	--	--	782,065	101,546	--	883,611
190	Fin Flon	C	--	--	--	--	--	--	--	--	--
191	Morden	T	--	--	--	--	--	61,187	368,080	--	429,267
192	Portage la Prairie	C	--	--	--	--	--	1,340,347	--	--	1,340,347
193	Selkirk	C	--	--	--	--	--	27,597	719,540	--	747,137
194	Steinbach	C	--	--	140,563	--	--	59,350	441,000	--	640,913
195	The Pas	T	--	--	--	--	--	--	69,053	--	69,053
196	Thompson	C	--	--	--	--	--	373,196	--	--	373,196
197	Winkler	C	--	108,811	2,724,840	--	--	424,525	867,848	--	4,126,024
Total Urban Municipalities			1,982,011	2,553,637	8,287,106	133,110	2,231,483	7,413,080	10,699,080	855,234	34,154,741
198	Winnipeg	C	--	97,411,000	--	--	--	--	--	102,588,000	199,999,000

Summary

Rural Municipalities:											
Populations under 1,000			20,284	558,871	107,468	16,660	1,019,713	256,116	24,777	1,686,728	3,690,617
Populations 1,000 - 5,000			2,320,774	2,745,892	2,669,822	1,495,400	3,416,077	258,953	900,934	2,883,173	16,691,025
Populations over 5,000			182,335	604,519	2,170,271	--	1,155,409	7,002,174	602,930	1,308,044	13,025,682
Total Rural Municipalities			2,523,393	3,909,282	4,947,561	1,512,060	5,591,199	7,517,243	1,528,641	5,877,945	33,407,324
Urban Municipalities:											
Populations under 1,000			--	160,851	19,667	28,729	--	716,856	112,708	13,473	1,052,284
Populations 1,000 - 5,000			1,982,011	2,283,975	5,402,036	104,381	2,231,483	3,169,151	1,051,790	841,761	17,066,588
Populations over 5,000			--	108,811	2,865,403	--	--	3,527,073	9,534,582	--	16,035,869
Total Urban Municipalities			1,982,011	2,553,637	8,287,106	133,110	2,231,483	7,413,080	10,699,080	855,234	34,154,741
Sub-total			4,505,404	6,462,919	13,234,667	1,645,170	7,822,682	14,930,323	12,227,721	6,733,179	67,562,065
City of Winnipeg			--	97,411,000	--	--	--	--	--	102,588,000	199,999,000
Total			4,505,404	103,873,919	13,234,667	1,645,170	7,822,682	14,930,323	12,227,721	109,321,179	267,561,065

Expenditures		Application of Funds						Total	#
Local Improvements	Fixed Assets	Retirement of Loans	Accounts Payable	Debtenture Discount and Interest	Miscellaneous	Unexpended 2008			
--	31,528	--	--	--	--	--	31,528	118	
--	13,769	--	--	--	--	--	13,769	119	
625	--	--	--	--	--	--	625	120	
--	--	--	--	--	--	--	--	121	
--	--	--	--	--	--	--	--	122	
--	13,974	--	--	--	--	--	13,974	123	
11,373	--	--	--	--	--	--	11,373	124	
9,975	--	--	--	--	--	--	9,975	125	
--	--	--	--	--	--	--	--	126	
--	--	--	--	--	--	--	--	127	
--	19,687	--	--	--	--	--	19,687	128	
--	--	--	--	--	--	--	--	129	
--	5,786	--	--	--	--	--	5,786	130	
--	26,561	--	--	--	--	--	26,561	131	
--	133,937	--	--	--	--	--	133,937	132	
--	--	--	--	--	--	--	--	133	
--	--	--	--	--	--	--	--	134	
1,420	--	--	--	--	--	--	1,420	135	
--	--	--	--	--	--	--	--	136	
14,818	169,505	--	--	--	--	--	184,323	137	
116,879	--	155,540	--	--	--	--	272,419	138	
--	--	--	--	--	--	--	--	139	
--	19,677	--	--	--	--	--	19,677	140	
--	10,856	--	--	--	--	--	10,856	141	
--	31,908	--	--	--	--	--	31,908	142	
127,242	--	--	--	--	--	--	127,242	143	
--	2,049	--	--	--	--	--	2,049	144	
--	--	--	--	--	--	--	--	145	
--	--	--	--	--	--	--	--	146	
--	--	--	--	--	--	--	--	147	
--	--	--	--	--	--	--	--	148	
--	20,463	--	--	--	--	--	20,463	149	
--	--	--	--	--	--	--	--	150	
--	4,812	--	--	--	--	--	4,812	151	
--	--	--	--	--	--	--	--	152	
--	--	--	--	--	--	--	--	153	
--	19,667	--	--	--	--	--	19,667	154	
--	70,888	--	--	--	--	--	70,888	155	
7,600	--	--	--	--	--	--	7,600	156	
--	--	--	--	--	--	--	--	157	
--	--	--	--	--	--	--	--	158	
--	--	--	--	--	--	--	--	159	
--	--	--	--	--	--	--	--	160	
--	11,745	--	--	--	--	--	11,745	161	
--	--	--	--	--	--	--	--	162	
--	4,936,757	2,306,190	--	--	--	120,000	7,362,947	163	
--	347,126	--	--	--	--	--	347,126	164	
--	--	--	--	--	--	--	--	165	
13,957	50,250	--	--	--	--	--	64,207	166	
--	--	--	--	--	--	--	--	167	
--	827,209	692,763	113,046	--	20,569	--	1,653,587	168	
--	22,189	--	--	--	--	--	22,189	169	
--	85,203	--	--	--	--	--	85,203	170	
--	1,146,550	--	--	--	--	56,139	1,202,689	171	
1,024,206	54,840	--	--	--	--	--	1,079,046	172	
--	277,358	--	--	--	--	--	277,358	173	
864,293	220,465	--	--	--	--	--	1,084,758	174	
--	--	--	--	--	--	--	--	175	
--	21,958	--	--	--	--	--	21,958	176	
--	10,590	--	--	--	--	--	10,590	177	
--	12,434	--	--	--	--	403	12,837	178	
--	32,826	--	--	--	--	--	32,826	179	
--	851,585	--	--	--	--	--	851,585	180	
--	--	--	--	--	--	--	--	181	
98,164	--	--	--	--	--	47,881	146,045	182	
--	47,184	--	50,000	--	--	22,068	119,252	183	
--	273,963	--	--	--	--	--	273,963	184	
20,000	--	--	--	--	--	--	20,000	185	
29,249	26,376	1,536,207	--	--	--	806,590	2,398,422	186	
--	--	--	--	--	--	--	--	187	
7,419,907	6,414	--	--	--	--	--	7,426,321	188	
--	883,611	--	--	--	--	--	883,611	189	
--	--	--	--	--	--	--	--	190	
262,454	166,813	--	--	--	--	--	429,267	191	
--	1,340,347	--	--	--	--	--	1,340,347	192	
--	747,137	--	--	--	--	--	747,137	193	
236,120	404,793	--	--	--	--	--	640,913	194	
--	69,053	--	--	--	--	--	69,053	195	
--	373,196	--	--	--	--	--	373,196	196	
--	1,519,447	2,497,766	--	--	108,811	--	4,126,024	197	
10,258,282	15,362,486	7,188,466	163,046	--	129,380	1,053,081	34,154,741		
--	131,950,000	57,566,000	--	--	10,483,000	--	199,999,000	198	

48,488	1,807,927	70,615	829,627	--	--	933,960	3,690,617	
2,622,227	5,479,403	3,139,807	2,954,423	--	480,426	2,014,739	16,691,025	
803,270	10,949,236	114,000	457,536	--	--	701,640	13,025,682	
3,473,985	18,236,566	3,324,422	4,241,586	--	480,426	3,650,339	33,407,324	
289,932	606,812	155,540	--	--	--	--	1,052,284	
2,049,869	9,244,863	4,535,160	163,046	--	20,569	1,053,081	17,066,588	
7,918,481	5,510,811	2,497,766	--	--	108,811	--	16,035,869	
10,258,282	15,362,486	7,188,466	163,046	--	129,380	1,053,081	34,154,741	
13,732,267	33,599,052	10,512,888	4,404,632	--	609,806	4,703,420	67,562,065	
--	131,950,000	57,566,000	--	--	10,483,000	--	199,999,000	
13,732,267	165,549,052	68,078,888	4,404,632	--	11,092,806	4,703,420	267,561,065	

ANALYSIS OF CAPITAL DEBT AS AT DECEMBER 31, 2008

#	Rural Municipalities	Type	Adminis- tration	Protection	Transportation	Water & Sewer	Recreational & Cultural	Other	Total
Populations under 1,000									
1	Albert	RM	--	--	--	--	--	--	--
2	Archie	RM	--	--	--	--	--	--	--
3	Arthur	RM	--	--	--	--	--	--	--
4	Birtle	RM	--	--	--	--	--	--	--
5	Blanshard	RM	--	--	160,000	53,748	--	--	213,748
6	Brenda	RM	--	--	--	--	--	--	--
7	Cameron	RM	--	--	--	--	--	91,250	91,250
8	Clanwilliam	RM	--	--	--	--	--	--	--
9	Daly	RM	--	--	--	32,304	--	--	32,304
10	Edward	RM	--	--	--	--	--	--	--
11	Ellice	RM	--	--	--	--	--	--	--
12	Eriksdale	RM	--	--	--	--	--	--	--
13	Ethelbert	RM	--	--	--	--	--	--	--
14	Gilbert Plains	RM	--	--	--	478,417	--	--	478,417
15	Glenella	RM	--	--	--	11,083	--	134,659	145,742
16	Glenwood	RM	--	--	--	--	--	119,553	119,553
17	Grandview	RM	--	--	--	175,392	--	--	175,392
18	Hamiota	RM	--	--	--	--	--	--	--
19	Harrison	RM	--	--	28,438	221,752	--	--	250,190
20	Hillsburg	RM	--	--	--	--	--	--	--
21	Lakeview	RM	--	--	--	76,548	--	--	76,548
22	Langford	RM	--	--	--	29,402	--	187,169	216,571
23	Lansdowne	RM	--	--	106,545	484,086	--	186,067	776,698
24	Lawrence	RM	--	--	--	--	--	--	--
25	Louise	RM	--	--	83,867	--	--	--	83,867
26	McCreary	RM	--	--	--	--	--	--	--
27	Miniota	RM	--	--	--	88,511	--	--	88,511
28	Minto	RM	--	--	--	--	--	8,799	8,799
29	Morton	RM	--	--	--	4,979	--	157,519	162,498
30	Mossey River	RM	--	--	--	--	--	--	--
31	Mystery Lake	LGD	--	--	--	--	--	--	--
32	Ochre River	RM	--	237,577	--	55,556	--	--	293,133
33	Odanah	RM	--	--	--	--	--	--	--
34	Riverside	RM	--	--	--	--	--	--	--
35	Roblin	RM	--	--	--	5,498	--	--	5,498
36	Rosburn	RM	--	--	--	--	--	--	--
37	Russell	RM	--	--	--	--	--	--	--
38	Ste. Rose	RM	--	--	--	--	--	--	--
39	Saskatchewan	RM	--	--	--	--	--	--	--
40	Shellmouth-Boulton	RM	--	--	--	136,054	--	--	136,054
41	Shoal Lake	RM	--	--	--	25,120	--	167,911	193,031
42	Sifton	RM	--	--	--	--	--	--	--
43	Silver Creek	RM	--	--	--	100,372	--	--	100,372
44	South Cypress	RM	--	--	--	--	--	--	--
45	Strathclair	RM	--	--	--	65,733	--	--	65,733
46	Strathcona	RM	--	--	--	33,615	--	--	33,615
47	Victoria Beach	RM	--	--	--	1,280,520	--	62,286	1,342,806
48	Whitewater	RM	--	--	--	99,536	--	--	99,536
49	Winchester	RM	--	55,368	--	--	--	--	55,368
50	Woodworth	RM	--	--	--	--	--	--	--
Populations 1,000 - 5,000									
51	Alexander	RM	--	--	--	19,791	--	44,416	64,207
52	Alonsa	RM	--	--	--	--	--	--	--
53	Argyle	RM	--	--	--	--	--	--	--
54	Armstrong	RM	--	--	--	--	--	--	--
55	Bifrost	RM	--	--	264,522	2,731,897	115,216	--	3,111,635
56	Brokenhead	RM	--	--	396,067	29,397	--	--	425,464
57	Carter	RM	--	42,668	410,083	361,090	361,852	148,387	1,324,080
58	Coldwell	RM	--	--	--	35,306	--	30,000	65,306
59	Cornwallis	RM	--	--	--	--	--	--	--
60	Dauphin	RM	--	--	--	--	857,456	--	857,456
61	De Salaberry	RM	--	--	10,543	578,185	--	86,961	675,689
62	Dufferin	RM	--	--	--	552,164	--	90,827	642,991
63	Elton	RM	--	--	--	46,657	--	--	46,657
64	Fisher	RM	--	--	--	143,448	--	--	143,448
65	Franklin	RM	--	--	73,483	67,637	--	--	141,120
66	Grahamdale	RM	--	--	--	--	--	--	--
67	Grey	RM	--	--	--	1,013,959	--	24,879	1,038,838
68	Headingley	RM	--	--	--	2,730,540	--	--	2,730,540
69	Kelsey	RM	--	--	114,253	531,420	--	--	645,673
70	Kilarney-Turtle Mountain	M	--	--	90,903	61,800	6,262,814	235,066	6,650,583
71	La Broquerie	RM	--	--	--	--	--	3,869,057	3,869,057
72	Lac du Bonnet	RM	--	--	399,737	--	--	--	399,737
73	Lorne	RM	--	--	62,152	32,968	--	--	95,120
74	Minitonas	RM	--	--	--	--	--	--	--
75	Montcalm	RM	--	--	76,286	192,240	--	--	268,526
76	Morris	RM	--	--	1,442,300	1,548,975	--	89,875	3,081,150
77	Mountain	RM	--	--	--	549,168	--	--	549,168
78	North Cypress	RM	--	--	--	--	--	--	--
79	North Norfolk	RM	--	--	314,700	744,836	--	--	1,059,536
80	Oakland	RM	--	--	--	--	--	--	--
81	Park	RM	--	--	--	--	450,000	--	450,000
82	Pembina	RM	--	--	--	--	--	--	--
83	Piney	RM	--	--	--	--	--	--	--
84	Pipestone	RM	--	--	--	--	--	56,054	56,054
85	Reynolds	RM	--	--	--	--	--	--	--
86	Rhineland	RM	--	--	41,130	--	--	--	41,130
87	Roland	RM	--	--	--	222,055	--	--	222,055
88	Rosedale	RM	--	--	--	--	--	282,163	282,163
89	Rosser	RM	--	--	--	--	--	--	--
90	Ste. Anne	RM	--	--	--	--	--	--	--
91	St. Francois Xavier	RM	--	172,048	--	840,833	--	311,727	1,324,608
92	St. Laurent	RM	--	--	--	--	--	--	--
93	Shell River	RM	--	--	--	--	--	--	--
94	Siglunes	RM	--	106,682	58,206	--	--	--	164,888
95	South Norfolk	RM	--	79,170	--	77,499	--	--	156,669
96	Stuartburn	RM	--	--	--	--	--	--	--
97	Swan River	RM	--	--	--	--	--	--	--
98	Thompson	RM	--	--	48,272	297,757	--	51,022	397,051
99	Victoria	RM	--	--	--	246,447	--	--	246,447
100	Wallace	RM	--	--	--	687,956	--	223,847	911,803
101	West. St. Paul	RM	--	--	--	--	--	--	--
102	Westbourne	RM	--	--	--	708,710	--	--	708,710
103	Whitehead	RM	--	--	--	--	--	--	--
104	Whitemouth	RM	--	--	30,709	305,675	--	--	336,384
105	Woodlands	RM	--	--	--	155,037	153,324	186,670	495,031
Populations over 5,000									
106	East St. Paul	RM	--	--	--	1,630,935	--	--	1,630,935
107	Gimli	RM	--	--	189,044	7,397,834	188,867	513,027	8,288,772
108	Hanover	RM	--	--	1,033,336	1,468,662	--	--	2,501,998
109	Macdonald	RM	--	--	--	732,207	264,798	87,276	1,084,281
110	Portage la Prairie	RM	--	201,994	109,600	2,088,382	--	4,047	2,404,023
111	Ritcho	RM	--	77,424	--	1,174,459	112,645	510,520	1,875,048
112	Rockwood	RM	--	--	--	882,106	--	--	882,106
113	St. Andrews	RM	--	--	--	--	--	--	--
114	St. Clements	RM	--	--	--	873,559	--	--	873,559
115	Springfield	RM	--	--	--	1,706,240	--	--	1,706,240
116	Stanley	RM	--	--	11,800	495,407	--	--	507,207
117	Tache	RM	--	170,807	159,903	618,680	--	608,791	1,558,181
Total Rural Municipalities			--	1,143,738	5,715,879	38,040,144	8,766,972	8,569,825	62,236,558

ANALYSIS OF CAPITAL DEBT AS AT DECEMBER 31, 2008

#	Urban Municipalities	Type	Adminis- tration	Protection	Transportation	Water & Sewer	Recreational & Cultural	Other	Total
Populations under 1,000									
118	Benito	V	--	--	71,475	--	--	18,413	89,888
119	Binscarth	V	--	--	--	136,830	--	--	136,830
120	Birtle	T	--	--	--	113,294	--	--	113,294
121	Bowsman	V	--	--	--	--	--	--	--
122	Cartwright	V	--	--	--	--	--	--	--
123	Churchill	T	--	--	--	--	--	--	--
124	Crystal City	V	--	--	--	--	--	--	--
125	Deloraine	T	--	59,459	11,887	107,097	--	268,641	447,084
126	Dunnottar	V	--	--	--	--	--	--	--
127	Elkhorn	V	--	--	--	34,556	--	30,270	64,826
128	Emerson	T	--	--	--	125,275	--	--	125,275
129	Erickson	T	--	--	--	--	--	--	--
130	Ethelbert	V	--	--	--	--	--	--	--
131	Gilbert Plains	T	--	--	--	--	--	--	--
132	Gladstone	T	--	--	--	424,962	--	--	424,962
133	Glenboro	V	--	--	--	--	--	--	--
134	Grand Rapids	T	--	--	--	--	--	--	--
135	Grandview	T	--	--	307,533	190,673	--	--	498,206
136	Gretna	T	57,031	--	123,722	33,548	--	--	214,301
137	Hamiota	T	--	--	409,867	--	--	--	409,867
138	Hartney	T	--	--	--	119,810	--	45,690	165,500
139	Leaf Rapids	T	--	--	--	--	--	--	--
140	Lynn Lake	T	--	--	--	176,216	--	--	176,216
141	MacGregor	T	--	--	--	221,936	--	57,377	279,313
142	Manitou	T	--	--	--	82,795	160,049	--	242,844
143	McCreary	V	--	--	--	--	--	--	--
144	Minitonas	T	--	--	--	--	--	16,272	16,272
145	Notre Dame de Lourdes	V	--	--	493,517	--	--	--	493,517
146	Oak Lake	T	--	--	--	8,564	--	--	8,564
147	Pilot Mound	T	--	--	--	--	--	--	--
148	Plum Coulee	T	--	--	22,790	357,438	--	--	380,228
149	Rapid City	T	--	--	--	88,462	--	--	88,462
150	Riverton	V	--	142,546	37,044	6,940	--	93,567	280,097
151	Rosburn	T	--	--	70,874	28,713	--	--	99,587
152	St. Claude	V	--	153,823	--	366,900	--	--	520,723
153	St. Lazare	V	--	--	--	--	--	--	--
154	St. Pierre-Jolys	V	77,277	--	215,852	--	--	71,867	364,996
155	Ste. Rose du Lac	T	--	--	12,288	30,025	--	--	42,313
156	Shoal Lake	T	--	--	--	404,161	--	204,816	608,977
157	Snow Lake	T	--	--	--	1,198,561	--	--	1,198,561
158	Somerset	V	--	--	101,784	--	--	--	101,784
159	Treherne	T	--	--	--	38,647	38,245	--	76,892
160	Waskada	V	--	--	--	--	--	--	--
161	Wawanesa	V	--	160,000	--	69,050	--	--	229,050
162	Winnipegosis	V	--	--	--	137,840	--	--	137,840
Populations 1,000 - 5,000									
163	Altona	T	100,078	33,583	1,044,028	115,998	1,802,117	165,833	3,261,637
164	Arborg	T	--	--	850,443	253,737	--	26,055	1,130,235
165	Beausejour	T	--	--	911,086	232,743	--	--	1,143,829
166	Boissevain	T	--	251,614	4,673	983,494	--	344,606	1,584,387
167	Carberry	T	--	--	--	--	--	--	--
168	Carman	T	--	--	--	1,465,534	--	451,202	1,916,736
169	Gillam	T	--	--	--	--	--	--	--
170	Lac du Bonnet	T	--	--	--	1,082,192	--	--	1,082,192
171	Melita	T	--	--	--	237,732	--	249,100	486,832
172	Minnedosa	T	--	--	8,877	318,214	--	137,734	464,825
173	Morris	T	--	--	--	--	1,059,232	--	1,059,232
174	Neepawa	T	--	--	--	300,923	--	1,103,644	1,404,567
175	Niverville	T	--	--	1,967,934	--	--	--	1,967,934
176	Pinawa	LGD	--	--	--	--	--	--	--
177	Powerview/Pine Falls	T	48,000	--	1,651,351	--	--	--	1,699,351
178	Rivers	T	--	--	32,028	--	--	--	32,028
179	Roblin	T	--	--	--	1,031,687	--	47,997	1,079,684
180	Russell	T	--	--	177,835	1,390,462	--	291,356	1,859,653
181	Ste. Anne	T	--	221,591	451,588	--	354,061	15,286	1,042,526
182	Souris	T	--	--	--	--	--	286,930	286,930
183	Stonewall	T	--	--	--	902,836	--	--	902,836
184	Swan River	T	--	--	18,205	486,368	--	97,229	601,802
185	Teulon	T	--	--	--	41,384	26,056	42,660	110,100
186	Virden	T	--	--	527,472	1,161,422	36,250	--	1,725,144
187	Winnipeg Beach	T	--	--	--	--	61,470	--	61,470
Populations over 5,000									
188	Brandon	C	--	--	88,166	8,879,424	857,000	--	9,824,590
189	Dauphin	C	588,251	--	421,186	967,826	576,815	60,565	2,614,643
190	Flin Flon	C	--	--	--	4,497,499	--	1,359,934	5,857,433
191	Morden	T	--	--	--	1,990,529	--	--	1,990,529
192	Portage la Prairie	C	--	--	1,318,125	8,956,194	--	--	10,274,319
193	Selkirk	C	--	--	1,507,172	1,587,064	--	296,825	3,391,061
194	Steinbach	C	--	1,230,375	1,079,301	412,852	--	--	2,722,528
195	The Pas	T	--	--	306,974	230,134	--	3,026,116	3,563,224
196	Thompson	C	--	--	--	1,423,749	5,521,215	2,904,148	9,849,112
197	Winkler	C	--	--	380,596	939,578	2,834,217	--	4,154,391
Total Urban Municipalities			870,637	2,252,991	14,625,673	44,391,868	13,326,727	11,714,133	87,182,029
198	Winnipeg	C	23,917,500	12,262,100	239,742,100	298,497,700	34,610,900	64,302,700	673,333,000

¹ Gross debt as at December 31, 2008 - less sinking fund reserve of \$276,157,300 results in net debt of \$397,175,700.

Summary

Rural Municipalities:									
			--	292,945	378,850	3,458,226	--	1,115,213	5,245,234
			--	400,568	3,833,346	15,513,447	8,200,662	5,730,951	33,678,974
			--	450,225	1,503,683	19,068,471	566,310	1,723,661	23,312,350
	Total Rural Municipalities		--	1,143,738	5,715,879	38,040,144	8,766,972	8,569,825	62,236,558
Urban Municipalities:									
			134,308	515,828	1,878,633	4,502,293	198,294	806,913	8,036,269
			148,078	506,788	7,645,520	10,004,726	3,339,186	3,259,632	24,903,930
			588,251	1,230,375	5,101,520	29,884,849	9,789,247	7,647,588	54,241,830
	Total Urban Municipalities		870,637	2,252,991	14,625,673	44,391,868	13,326,727	11,714,133	87,182,029
	Sub-total		870,637	3,396,729	20,341,552	82,432,012	22,093,699	20,283,958	149,418,587
	City of Winnipeg		23,917,500	12,262,100	239,742,100	298,497,700	34,610,900	64,302,700	673,333,000
	Total		24,788,137	15,658,829	260,083,652	380,929,712	56,704,599	84,586,658	822,751,587

ANALYSIS OF INVESTMENTS AS AT DECEMBER 31, 2008

#	Rural Municipalities	Type	Bonds	Own Debentures	Other Local Government Debentures	Other	Total
Populations under 1,000							
1	Albert	RM	--	--	--	--	--
2	Archie	RM	--	--	--	--	--
3	Arthur	RM	--	--	--	--	--
4	Bitlle	RM	--	--	--	--	--
5	Blanshard	RM	--	--	--	60,292	60,292
6	Brenda	RM	--	--	--	--	--
7	Cameron	RM	--	--	--	--	--
8	Clanwilliam	RM	--	--	--	3,558	3,558
9	Daly	RM	--	--	--	--	--
10	Edward	RM	60,000	--	--	513,308	573,308
11	Ellice	RM	--	--	--	1	1
12	Eriksdale	RM	--	--	--	--	--
13	Ethelbert	RM	--	--	--	--	--
14	Gilbert Plains	RM	--	--	--	--	--
15	Glenella	RM	--	--	--	--	--
16	Glenwood	RM	--	--	--	13,816	13,816
17	Grandview	RM	--	--	--	4,720	4,720
18	Hamiota	RM	--	--	--	21,988	21,988
19	Harrison	RM	--	--	--	329,205	329,205
20	Hillsburg	RM	--	--	--	--	--
21	Lakeview	RM	--	--	--	--	--
22	Langford	RM	--	--	--	37,488	37,488
23	Lansdowne	RM	--	--	--	--	--
24	Lawrence	RM	--	--	--	--	--
25	Louise	RM	--	--	--	--	--
26	McCreary	RM	--	--	--	--	--
27	Miniota	RM	--	--	--	--	--
28	Minto	RM	--	8,799	--	--	8,799
29	Morton	RM	--	--	--	--	--
30	Mossey River	RM	--	--	--	--	--
31	Mystery Lake	LGD	--	--	--	--	--
32	Ochre River	RM	--	--	--	--	--
33	Odanah	RM	--	--	--	--	--
34	Riverside	RM	--	--	--	7,936	7,936
35	Roblin	RM	--	--	--	--	--
36	Rosburn	RM	--	--	--	--	--
37	Russell	RM	--	--	--	66,038	66,038
38	Ste. Rose	RM	--	--	--	--	--
39	Saskatchewan	RM	1,500	--	--	--	1,500
40	Shellmouth-Boulton	RM	--	--	--	--	--
41	Shoal Lake	RM	--	25,120	--	100,100	125,220
42	Sifton	RM	--	--	--	--	--
43	Silver Creek	RM	--	--	--	--	--
44	South Cypress	RM	--	--	--	--	--
45	Strathclair	RM	--	65,733	--	10	65,743
46	Strathcona	RM	--	--	--	246,000	246,000
47	Victoria Beach	RM	--	--	--	--	--
48	Whitewater	RM	--	99,536	--	--	99,536
49	Winchester	RM	--	--	--	--	--
50	Woodworth	RM	--	--	--	10	10
Populations 1,000 - 5,000							
51	Alexander	RM	--	--	--	--	--
52	Alonsa	RM	--	--	--	--	--
53	Argyle	RM	--	--	--	327,176	327,176
54	Armstrong	RM	--	--	--	--	--
55	Bifrost	RM	--	29,397	--	--	29,397
56	Brokenhead	RM	--	--	--	--	--
57	Cartier	RM	--	--	--	--	--
58	Coldwell	RM	--	--	--	--	--
59	Cornwallis	RM	--	--	--	--	--
60	Dauphin	RM	--	--	--	--	--
61	De Salaberry	RM	--	--	--	38,879	38,879
62	Dufferin	RM	--	47,404	--	--	47,404
63	Elton	RM	--	--	--	8,435	8,435
64	Fisher	RM	--	--	--	16,488	16,488
65	Franklin	RM	--	--	--	--	--
66	Grahamdale	RM	--	--	--	--	--
67	Grey	RM	--	24,879	--	649,562	674,441
68	Headingley	RM	--	--	--	--	--
69	Kelsey	RM	--	24,515	--	--	24,515
70	Killamey-Turtle Mountain	M	--	--	--	--	--
71	La Broquerie	RM	--	--	--	--	--
72	Lac du Bonnet	RM	--	--	--	--	--
73	Lorne	RM	--	95,120	--	44,072	139,192
74	Minitonas	RM	--	--	--	--	--
75	Montcalm	RM	--	76,286	--	--	76,286
76	Morris	RM	--	--	--	--	--
77	Mountain	RM	--	--	--	--	--
78	North Cypress	RM	--	--	--	--	--
79	North Norfolk	RM	--	--	--	31,818	31,818
80	Oakland	RM	125,000	--	--	226,000	351,000
81	Park	RM	--	--	--	--	--
82	Pembina	RM	--	--	--	--	--
83	Piney	RM	--	--	--	--	--
84	Pipestone	RM	--	--	--	3,782,586	3,782,586
85	Reynolds	RM	--	--	--	--	--
86	Rhineland	RM	--	41,130	--	34,040	75,170
87	Roland	RM	--	222,055	--	--	222,055
88	Rosedale	RM	--	--	--	--	--
89	Rosser	RM	--	--	--	--	--
90	St. Anne	RM	--	--	--	--	--
91	St. Francois Xavier	RM	--	77,822	--	202,733	280,555
92	St. Laurent	RM	--	--	--	--	--
93	Shell River	RM	--	--	--	--	--
94	Siglunes	RM	--	--	--	--	--
95	South Norfolk	RM	--	--	--	--	--
96	Stuartburn	RM	--	--	--	--	--
97	Swan River	RM	--	--	--	--	--
98	Thompson	RM	--	--	--	20,000	20,000
99	Victoria	RM	--	--	--	--	--
100	Wallace	RM	80,000	--	--	--	80,000
101	West St. Paul	RM	--	--	--	--	--
102	Westbourne	RM	--	--	--	--	--
103	Whitehead	RM	--	--	--	--	--
104	Whitemouth	RM	--	7,239	--	--	7,239
105	Woodlands	RM	--	--	--	38,598	38,598
Populations over 5,000							
106	East St. Paul	RM	--	--	--	91,905	91,905
107	Gimli	RM	--	--	--	1,113,839	1,113,839
108	Hanover	RM	--	811,817	--	--	811,817
109	Macdonald	RM	--	198,259	--	--	198,259
110	Portage la Prairie	RM	--	--	--	--	--
111	Ritchot	RM	--	--	--	27,288	27,288
112	Rockwood	RM	--	222,956	--	--	222,956
113	St. Andrews	RM	--	--	--	16,640	16,640
114	St. Clements	RM	--	--	--	--	--
115	Springfield	RM	--	322,237	--	--	322,237
116	Stanley	RM	--	501,538	--	--	501,538
117	Tache	RM	--	--	--	--	--
Total Rural Municipalities			266,500	2,901,842	--	8,074,529	11,242,871

ANALYSIS OF INVESTMENTS AS AT DECEMBER 31, 2008

#	Urban Municipalities	Type	Bonds	Own Debentures	Other Local Government Debentures	Other	Total
Populations under 1,000							
118	Benito	V	--	89,888	--	250,000	339,888
119	Binscarth	V	--	--	--	--	--
120	Birtle	T	--	--	--	--	--
121	Bowsman	V	--	--	--	--	--
122	Cartwright	V	--	--	--	--	--
123	Churchill	T	3,963,000	--	--	1,570,000	5,533,000
124	Crystal City	V	--	--	--	--	--
125	Deloraine	T	--	--	--	--	--
126	Dunnottar	V	--	--	--	--	--
127	Elkhorn	V	--	--	--	--	--
128	Emerson	T	--	--	--	--	--
129	Erickson	T	--	--	--	--	--
130	Ethelbert	V	--	--	--	--	--
131	Gilbert Plains	T	--	--	--	--	--
132	Gladstone	T	--	--	--	--	--
133	Glenboro	V	--	--	--	--	--
134	Grand Rapids	T	--	--	--	--	--
135	Grandview	T	--	195,843	--	--	195,843
136	Gretna	T	--	--	--	13,072	13,072
137	Hamiota	T	--	--	--	14,195	14,195
138	Hartney	T	--	45,690	--	--	45,690
139	Leaf Rapids	T	--	--	--	--	--
140	Lynn Lake	T	--	--	--	918,677	918,677
141	MacGregor	T	--	--	--	--	--
142	Manitou	T	--	--	--	--	--
143	McCreary	V	--	--	--	--	--
144	Minitonas	T	--	--	--	--	--
145	Notre Dame de Lourdes	V	--	--	--	--	--
146	Oak Lake	T	--	--	--	5	5
147	Pilot Mound	T	--	--	--	--	--
148	Plum Coulee	T	--	--	--	888	888
149	Rapid City	T	46,000	5,831	--	--	51,831
150	Riverton	V	--	--	--	--	--
151	Rosburn	T	--	--	--	--	--
152	St. Claude	V	--	--	--	--	--
153	St. Lazare	V	--	--	--	1	1
154	St. Pierre-Jolys	V	--	--	--	--	--
155	Ste. Rose du Lac	T	--	42,313	--	--	42,313
156	Shoal Lake	T	30,000	--	--	--	30,000
157	Snow Lake	T	--	--	--	237,491	237,491
158	Somerset	V	--	--	--	--	--
159	Treherne	T	--	38,245	--	12,000	50,245
160	Waskada	V	--	--	--	--	--
161	Wawanesa	V	--	--	--	--	--
162	Winnipegosis	V	--	--	--	--	--
Populations 1,000 - 5,000							
163	Altona	T	--	--	--	24,247	24,247
164	Arborg	T	--	--	--	--	--
165	Beausejour	T	--	23,673	--	--	23,673
166	Boissevain	T	--	--	--	--	--
167	Carberry	T	--	--	--	--	--
168	Carman	T	--	160,853	--	--	160,853
169	Gillam	T	--	--	--	--	--
170	Lac du Bonnet	T	--	--	--	6,000	6,000
171	Melita	T	--	105,020	--	123,343	228,363
172	Minnedosa	T	--	52,762	--	--	52,762
173	Morris	T	--	--	--	--	--
174	Neepawa	T	--	--	--	195,977	195,977
175	Niverville	T	--	--	--	--	--
176	Pinawa	LGD	--	--	--	--	--
177	Powerview/Pine Falls	T	--	48,000	--	--	48,000
178	Rivers	T	--	--	--	97,850	97,850
179	Roblin	T	--	--	--	--	--
180	Russell	T	55,143	--	--	124,499	179,642
181	Ste. Anne	T	--	--	--	2,645	2,645
182	Souris	T	--	--	--	--	--
183	Stonewall	T	--	--	--	--	--
184	Swan River	T	--	18,205	--	--	18,205
185	Teulon	T	--	--	--	--	--
186	Virden	T	300,000	--	--	1,742,075	2,042,075
187	Winnipeg Beach	T	--	--	--	--	--
Populations over 5,000							
188	Brandon	C	--	333,259	--	23,374,756	23,708,015
189	Dauphin	C	--	23,619	--	--	23,619
190	Flin Flon	C	--	--	--	--	--
191	Morden	T	--	--	--	--	--
192	Portage la Prairie	C	2,064,500	--	--	636,295	2,700,795
193	Selkirk	C	--	--	--	--	--
194	Steinbach	C	400,000	167,738	--	178,433	746,171
195	The Pas	T	--	--	--	--	--
196	Thompson	C	--	198,161	--	585,475	783,636
197	Winkler	C	--	81,114	--	--	81,114
Total Urban Municipalities			6,858,643	1,630,214	--	30,107,924	38,596,781
198	Winnipeg	C	334,272,230	400,078,000	84,835,000	10,524,383	829,709,613

Summary							
Rural Municipalities:							
	Populations under 1,000		61,500	199,188	--	1,404,470	1,665,158
	Populations 1,000 - 5,000		205,000	645,847	--	5,420,387	6,271,234
	Populations over 5,000		--	2,056,807	--	1,249,672	3,306,479
	Total Rural Municipalities		266,500	2,901,842	--	8,074,529	11,242,871
Urban Municipalities:							
	Populations under 1,000		4,039,000	417,810	--	3,016,329	7,473,139
	Populations 1,000 - 5,000		355,143	408,513	--	2,316,636	3,080,292
	Populations over 5,000		2,464,500	803,891	--	24,774,959	28,043,350
	Total Urban Municipalities		6,858,643	1,630,214	--	30,107,924	38,596,781
	Sub-total		7,125,143	4,532,056	--	38,182,453	49,839,652
	City of Winnipeg		334,272,230	400,078,000	84,835,000	10,524,383	829,709,613
	Total		341,397,373	404,610,056	84,835,000	48,706,836	879,549,265

ANALYSIS OF FUNDED RESERVES AS AT DECEMBER 31, 2008

#	Rural Municipalities	Type	General	Replacement			Federal Gas Tax	Other	Total
				Machinery	Utility	Other			
Populations under 1,000									
1	Albert	RM	159,778	103,801	--	--	1,816	46,351	311,746
2	Archie	RM	87,728	320,148	--	--	34,289	59,804	501,969
3	Arthur	RM	21,953	165,761	--	89,682	22,660	19,244	319,300
4	Birtle	RM	225,466	183,966	--	--	40,731	153,614	603,777
5	Blanshard	RM	32,272	56,258	--	--	62,985	131,244	282,759
6	Brenda	RM	26,472	37,582	--	--	31,434	21,387	116,875
7	Cameron	RM	85,633	--	--	398	45,018	65,255	196,304
8	Clanwilliam	RM	51,869	93,932	--	--	28,367	112,812	286,980
9	Daly	RM	91,299	67,930	13,884	--	55,522	291,642	520,277
10	Edward	RM	344,661	73,052	7,912	--	61,966	28,091	515,682
11	Ellice	RM	55,268	12,350	--	--	46,728	238,136	352,482
12	Erksdale	RM	53,994	19,302	20,926	--	46,600	134,051	274,873
13	Ethelbert	RM	28,333	31,044	--	--	41,186	499,095	599,658
14	Gilbert Plains	RM	672,310	118,560	--	--	79,342	19,308	889,520
15	Glenella	RM	1,024	4,032	14,518	--	28,613	14,295	62,482
16	Glenwood	RM	150,427	114,612	--	--	64,193	366,722	695,954
17	Grandview	RM	46,286	346,000	345,718	--	23,752	201,864	963,832
18	Hamiota	RM	326,070	206,709	--	11,398	44,215	6,453	594,845
19	Harrison	RM	105,519	100,732	34,504	--	74,544	288,787	604,086
20	Hillsburg	RM	50,512	--	--	--	7,983	--	58,495
21	Lakeview	RM	45,212	111,933	82,824	--	34,752	25,288	300,009
22	Langford	RM	232,430	141,039	210,591	--	72,496	114,033	770,589
23	Lansdowne	RM	50,842	80,733	--	--	57,697	166,668	355,940
24	Lawrence	RM	36,228	93,486	--	--	27,859	90,289	247,862
25	Louise	RM	278,914	381,016	--	--	12,911	16,107	688,948
26	McCreary	RM	55,480	23,951	--	54,328	18,501	120,907	273,167
27	Miniota	RM	133,077	269,345	--	--	90,491	413,825	906,738
28	Minto	RM	164,041	164,611	--	--	33,992	118,985	481,629
29	Morton	RM	69,015	228,487	--	--	68,754	--	366,256
30	Mossey River	RM	--	216,106	--	159,600	62,789	142,217	580,712
31	Mystery Lake	LGD	472,828	--	--	--	--	--	472,828
32	Ochre River	RM	111,654	54,227	--	22,169	49,305	118,690	356,045
33	Odanah	RM	280,836	90,870	198,785	--	80	44,606	615,177
34	Riverside	RM	264,069	146,789	16,140	--	69,397	98,392	594,787
35	Roblin	RM	106,386	135,934	--	--	36,304	115,624	394,248
36	Rosburn	RM	266,950	51,199	--	--	31,669	319,109	668,827
37	Russell	RM	72,106	66,346	--	--	51,570	40,004	230,026
38	St. Rose	RM	80,627	97,764	22,885	--	82,785	185,668	469,729
39	Saskatchewan	RM	28,135	156,954	--	72,787	561	302,358	560,795
40	Shellmouth-Boulton	RM	157,246	252,527	4,000	--	87,729	222,542	724,044
41	Sheol Lake	RM	177,248	91,488	--	--	39,694	114,205	488,984
42	Sifton	RM	132,799	200,222	--	6,259	70,383	125,639	535,302
43	Silver Creek	RM	115,248	89,443	23,198	--	17,239	18,468	263,596
44	South Cypress	RM	311	21,758	--	11,033	76,773	--	109,875
45	Strathclair	RM	393,871	98,885	31,819	--	58,761	218,709	802,045
46	Strathcona	RM	167,063	24,242	--	--	59,701	252,400	503,406
47	Victoria Beach	RM	170,073	--	91,177	--	24,099	119,204	404,553
48	Whitewater	RM	260,776	35,918	--	--	20,976	26,938	344,608
49	Winchester	RM	206,692	135,053	--	--	18,180	191,622	551,547
50	Woodworth	RM	182,795	193,774	--	--	66,585	151,158	594,312
Populations 1,000 - 5,000									
51	Alexander	RM	216,614	34,532	54,636	--	94,423	615,577	1,015,782
52	Alonsa	RM	25,158	100,090	--	--	117,789	218,890	461,927
53	Argyle	RM	159,480	138,369	--	--	35,666	43,568	377,083
54	Armstrong	RM	469,038	234,294	--	--	49,911	617,078	1,370,321
55	Bifrost	RM	305,936	2,999	--	--	267,591	132,688	709,214
56	Brokenhead	RM	53,086	60,528	149,628	59,778	350	1,173,488	1,496,858
57	Cartier	RM	316,503	282,690	--	--	222,937	547,366	1,369,496
58	Coldwell	RM	69,474	73,740	16,164	28,688	121,378	158,214	467,658
59	Cornwallis	RM	626,143	91,410	--	--	117,568	246,038	1,081,159
60	Dauphin	RM	231,090	575,446	--	31,958	40,423	1,074,266	1,953,183
61	De Salaberry	RM	289,278	430,072	--	--	140,933	295,359	1,155,642
62	Dufferin	RM	269,482	64,792	50,522	--	137,611	167,926	690,333
63	Elton	RM	--	80,637	--	--	97,420	111,081	189,138
64	Fisher	RM	180,936	143,055	5,005	116,263	86,589	145,231	677,079
65	Franklin	RM	56,652	78,228	53,389	--	67,329	89,241	344,839
66	Grahamdale	RM	27,992	--	--	--	37,277	609,311	674,580
67	Grey	RM	206,052	126,470	3,402	--	61,386	598,680	995,990
68	Headingley	RM	732,793	--	606,418	--	101,239	2,166,519	3,606,969
69	Kelsey	RM	121,479	156,055	723,616	--	232,358	1,784,464	3,017,972
70	Killarney-Turtle Mountain	M	450,385	95,861	356,673	375,729	5,285	274,938	1,558,871
71	La Broquerie	RM	153,101	341,624	--	--	103,981	96,929	695,635
72	Lac du Bonnet	RM	439,402	95,344	--	112,468	21,169	726,408	1,394,791
73	Lorne	RM	382,444	72,777	--	67,632	186,777	344,156	1,053,786
74	Minitonas	RM	34,469	126,248	--	--	106,191	335,016	601,924
75	Montcalm	RM	185,171	64,421	320,215	--	27,109	206,168	803,084
76	Morris	RM	329,629	357,723	38,695	--	86,819	38,031	850,897
77	Mountain	RM	257,936	--	2,592	16,019	125,959	117,872	520,378
78	North Cypress	RM	301,044	252,233	--	--	129,954	879,261	1,562,492
79	North Norfolk	RM	634,025	358,141	128,563	33,012	61,028	191,309	1,406,078
80	Oakland	RM	--	105,212	--	--	27,100	39,289	171,601
81	Park	RM	200,997	67,335	--	158,531	46,155	236,145	709,163
82	Pembina	RM	447,708	113,368	92,343	27,142	163,829	563,245	1,407,635
83	Piney	RM	388,121	--	--	--	95,654	--	483,775
84	Pipestone	RM	3,901,911	583,628	21,365	--	146,067	489,170	5,142,141
85	Reynolds	RM	715,396	--	--	--	86,077	105,579	907,052
86	Rhineland	RM	135,643	983,919	408,030	--	390,231	163,248	2,081,071
87	Roland	RM	135,458	137,829	135,634	--	--	172,603	581,524
88	Rosedale	RM	303,886	183,811	--	--	148,991	215,966	852,654
89	Rosser	RM	828,586	332,059	--	--	72,991	910,506	2,144,142
90	St. Anne	RM	250,300	183,800	--	--	406,055	187,308	1,027,463
91	St. Francois Xavier	RM	133,372	81,783	235,103	--	30,531	174,672	655,461
92	St. Laurent	RM	29,328	31,555	--	--	73,442	133,794	268,119
93	Shell River	RM	103,905	7,461	--	--	52,526	113,160	277,052
94	Sigunes	RM	224,892	61,238	26,341	72,669	136,756	125,561	647,457
95	South Norfolk	RM	134,681	282,585	14	--	114,473	70,555	602,308
96	Stuartburn	RM	743,753	--	29,512	68,357	112,054	176,973	1,130,649
97	Swan River	RM	124,397	259,604	--	65,223	5,677	59,362	514,263
98	Thompson	RM	38,600	91,004	32,516	--	85,564	124,371	372,055
99	Victoria	RM	96,576	153,630	110,457	21,408	61,260	223,662	666,993
100	Wallace	RM	494,136	138,841	100,000	--	--	318,160	1,051,137
101	West. St. Paul	RM	368,896	82,722	--	--	--	1,189,336	1,640,954
102	Westbourne	RM	58,250	115,734	53,721	71,663	86,950	475,247	861,565
103	Whitehead	RM	66,315	106,243	5,000	--	50,332	13,188	241,078
104	Whitmouth	RM	12,374	151,350	258,027	85,551	88,698	53,298	649,298
105	Woodlands	RM	260,547	45,791	53,037	--	151,636	271,235	782,246
Populations over 5,000									
106	East St. Paul	RM	342,611	132,819	--	--	16,599	2,640,156	3,132,185
107	Gimli	RM	725,645	181,875	262,997	86,124	149,285	2,835,965	4,241,891
108	Hanover	RM	1,871,248	436,578	--	49,021	327,300	1,431,721	4,115,868
109	Macdonald	RM	610,066	44,069	3,129,476	--	319,070	2,056,703	6,159,384
110	Portage la Prairie	RM	199,709	267,693	36,712	--	268,767	73,540	846,421
111	Ritchot	RM	1,235,613	92,717	527,790	--	257,901	875,877	2,989,898
112	Rockwood	RM	671,383	630,901	276,179	--	712,102	2,251,668	4,542,233
113	St. Andrews	RM	448,266	17,444	--	--	546,932	872,719	1,885,361
114	St. Clements	RM	--	--	--	--	666,060	1,828,022	2,494,082
115	Springfield	RM	841,999	226,107	35,000	109,163	798,358	4,464,860	6,475,487
116	Stanley	RM	710,685	665,375	--	--	--	222,097	1,598,157
117	Tache	RM	149,447	333,403	807,622	21,964	786,063	1,639,713	3,738,212
Total Rural Municipalities			32,859,327	17,477,133	10,265,275	2,171,779	12,549,813	48,275,557	123,598,884

ANALYSIS OF FUNDED RESERVES AS AT DECEMBER 31, 2008

#	Urban Municipalities	Type	General	Replacement			Federal Gas Tax	Other	Total
				Machinery	Utility	Other			
Populations under 1,000									
118	Benito	V	198,441	77,123	332,983	--	38,328	--	646,875
119	Binscarth	V	130,966	27,221	9,286	--	8,577	101,899	277,949
120	Birtle	T	52,963	5,006	--	--	43,956	220,581	322,506
121	Bowsman	V	24,499	31,321	42,120	--	28,340	31,139	157,419
122	Cartwright	V	76,116	--	--	--	28,001	67,809	171,926
123	Churchill	T	417,490	465,331	--	--	88,897	4,729,054	5,700,772
124	Crystal City	V	49,285	63,157	58,933	--	6,022	9,030	186,427
125	Deloraine	T	128,429	113,265	--	85	76,709	327,051	645,539
126	Dunnottar	V	27,857	42,754	--	--	10,940	94,017	175,568
127	Elkhorn	V	69,407	22,912	10,009	--	1	21,301	123,630
128	Emerson	T	29,599	105,681	100,682	--	18,561	326,396	580,919
129	Erickson	T	65,692	27,147	--	--	40,337	164,187	297,363
130	Ethelbert	V	--	--	8,134	--	29,979	9,207	47,320
131	Gilbert Plains	T	158,251	--	97,175	--	--	47,749	303,175
132	Gladstone	T	284,025	56,729	20,769	58,692	61,149	122,691	604,055
133	Glenboro	V	15,914	34,407	--	--	46,620	--	96,941
134	Grand Rapids	T	--	3,255	--	--	21,367	49,001	73,623
135	Grandview	T	470,915	80,029	72,699	--	74,983	185,394	884,020
136	Gretna	T	25,603	--	34,948	--	--	19,526	80,077
137	Hamiota	T	387,181	183,631	123,645	24,789	58,423	--	777,669
138	Hartney	T	64,971	4,942	27,740	37,000	24,428	37,374	196,455
139	Leaf Rapids	T	243,181	--	80	--	120,528	--	363,789
140	Lynn Lake	T	538,302	261,653	182,402	--	64,558	200,359	1,247,274
141	MacGregor	T	31,232	35,692	241,360	--	81,517	251,727	641,528
142	Manitou	T	137,865	17,881	71,348	--	46,648	54,896	328,638
143	McCreary	V	91,389	21,091	92,022	--	47,378	190,443	442,323
144	Minilonas	T	35,937	24,045	--	12,285	48,464	34,084	154,815
145	Notre Dame de Lourdes	V	68,855	--	6,988	--	--	--	75,843
146	Oak Lake	T	58,565	--	57,790	--	32,991	6,766	156,112
147	Pilot Mound	T	192,135	94,944	--	66,117	61,173	138,582	552,951
148	Plum Coulee	T	--	62,775	34,284	--	748	58,638	156,445
149	Rapid City	T	242,744	39,561	30,044	--	1,354	170,060	483,763
150	Riverton	V	18,851	--	24,087	--	30,927	90,388	164,253
151	Rosburn	T	100,471	69,825	--	42,818	51,680	158,114	422,908
152	St. Claude	V	36,410	12,802	--	59,277	51,691	493,346	653,526
153	St. Lazare	V	27,115	36,346	16,202	--	16,570	--	96,233
154	St. Pierre-Jolys	V	75,418	--	3	92,073	366	49,694	217,554
155	Ste. Rose du Lac	T	33,007	11,134	765,727	50,363	96,073	200,739	1,157,043
156	Shoal Lake	T	92,749	106,203	69,650	14,343	23,564	243,224	549,733
157	Snow Lake	T	225,618	15,776	--	--	61,295	194,118	496,807
158	Somerset	V	49,119	8,995	30,706	--	41,366	63,263	193,449
159	Treherne	T	213,956	20,799	73,417	79,550	33,604	115,141	536,467
160	Waskada	V	27,968	2,645	3,199	--	--	41,981	75,793
161	Wawanesa	V	--	--	10,033	--	18,855	35,787	64,675
162	Winnipegosis	V	84,719	51,608	13,314	1,190	56,519	2,317,354	2,524,704
Populations 1,000 - 5,000									
163	Altona	T	782,649	375,332	336,814	--	--	98,345	1,593,140
164	Arborg	T	194,127	24,130	110,102	132,441	--	73,993	534,793
165	Beausejour	T	635,002	85,970	622,613	--	257,253	624,561	2,225,399
166	Boissevain	T	31,677	33,626	33,047	--	76,248	40,731	215,329
167	Carberry	T	281,224	6,176	--	--	6,975	217,949	512,324
168	Carman	T	260,283	39,405	155,822	--	79,947	166,903	702,360
169	Gillam	T	--	--	--	--	108,071	72,089	180,160
170	Lac du Bonnet	T	224,395	26,693	122,221	--	--	105,794	479,103
171	Melita	T	671,818	70,833	121,155	--	62,489	35,893	962,188
172	Minnedosa	T	801,604	92,813	458,708	--	120,932	337,703	1,811,760
173	Morris	T	273,450	65,110	58,758	--	71,775	510,821	979,914
174	Neepawa	T	611,243	113,122	457,928	3,843	304,292	1,014,853	2,505,281
175	Niverville	T	839,367	90,594	84,101	--	27,125	490,261	1,531,448
176	Pinawa	LGD	188,408	78,403	--	--	42,832	678,320	987,963
177	Powerview/Pine Falls	T	233,543	21,167	202,894	--	59,731	255,282	772,617
178	Rivers	T	44,674	55,105	183,240	1,357	72,492	534,150	891,018
179	Roblin	T	510,810	53,673	198,438	91,825	166,437	276,517	1,297,700
180	Russell	T	--	--	103,383	--	14,687	357,169	475,239
181	Ste. Anne	T	45,050	80,000	110,362	--	43,270	5,000	283,682
182	Souris	T	386,171	60,965	83,242	73,274	3,985	495,960	1,103,597
183	Stonewall	T	292,494	194,407	--	--	114,825	2,174,981	2,776,707
184	Swan River	T	276,173	389,386	798,327	325,626	379,080	1,605,080	3,773,672
185	Teulon	T	125,843	33,144	138,730	255,976	55,099	65,167	673,959
186	Verden	T	377,578	371,218	415,528	--	274,847	1,839,824	3,278,995
187	Winnipeg Beach	T	157,440	128,229	4,221	--	74,860	345,426	710,176
Populations over 5,000									
188	Brandon	C	1,043,618	1,548,636	--	--	1,097,866	27,619,034	31,309,154
189	Dauphin	C	1,860,576	543,404	609,062	584,524	512,017	1,292,864	5,402,447
190	Flin Flon	C	1,139,050	238,487	--	--	62,314	25,439	1,465,290
191	Morden	T	1,808,884	526,846	167,102	--	360	647,113	3,150,305
192	Portage la Prairie	C	5,291,462	95,745	5,776,626	13,471	74,405	1,393,563	12,645,272
193	Selkirk	C	1,026,911	604,722	3,291,591	103,974	925,142	2,838,162	8,790,502
194	Steinbach	C	813,058	289,846	862,012	114,314	8,061	5,260,348	7,347,639
195	The Pas	T	634,583	324,866	452,670	85,424	558,120	1,772,312	3,827,975
196	Thompson	C	1,185,976	484,344	--	--	118,435	965,693	2,754,448
197	Winkler	C	3,326,596	296,888	1,288,189	--	540,474	961,295	6,413,442
Total Urban Municipalities			31,678,947	9,680,971	19,908,665	2,324,631	8,007,933	66,870,705	138,471,852
198	Winnipeg	C	7,707,000	--	--	18,682,000	729,000	682,883,000	710,001,000

Summary

Rural Municipalities:								
	Populations under 1,000	7,329,835	5,709,871	1,118,881	493,416	2,183,877	6,571,810	23,407,690
	Populations 1,000 - 5,000	17,722,820	8,738,281	4,070,618	1,412,091	5,517,499	20,510,706	57,972,015
	Populations over 5,000	7,806,672	3,028,981	5,075,776	266,272	4,848,437	21,193,041	42,219,179
	Total Rural Municipalities	32,859,327	17,477,133	10,265,275	2,171,779	12,549,813	48,275,557	123,598,884
Urban Municipalities:								
	Populations under 1,000	5,303,210	2,237,686	2,661,779	538,582	1,693,487	11,672,110	24,106,854
	Populations 1,000 - 5,000	8,245,023	2,489,501	4,799,634	884,342	2,417,252	12,422,772	31,258,524
	Populations over 5,000	18,130,714	4,953,784	12,447,252	901,707	3,897,194	42,775,823	83,106,474
	Total Urban Municipalities	31,678,947	9,680,971	19,908,665	2,324,631	8,007,933	66,870,705	138,471,852
	Sub-total	64,538,274	27,158,104	30,173,940	4,496,410	20,557,746	115,146,262	262,070,736
	City of Winnipeg	7,707,000	--	--	18,682,000	729,000	682,883,000	710,001,000
	Total	72,245,274	27,158,104	30,173,940	23,178,410	21,286,746	798,029,262	972,071,736

STATEMENT OF FINANCIAL POSITION AS AT DECEMBER 31, 2008

	Fund	Assets					
		Current				Tangible Capital Assets	Total
		Cash	Accounts Receivable	Due From Other Funds	Other		
City of Winnipeg	Solid Waste	46,000	1,384,000	5,085,000	-	4,516,000	11,031,000
City of Winnipeg	Transit	145,000	8,618,000	-	4,385,000	107,273,000	120,421,000
TOTAL		191,000	10,002,000	5,085,000	4,385,000	111,789,000	131,452,000

	Fund	Liabilities					
		Current			Long-term Debt	Accumulated Surplus	Total
		Due to General Revenue Fund	Accounts Payable & Accrued Liabilities	Other			
City of Winnipeg	Solid Waste	-	857,000	174,000	417,000	9,583,000	11,031,000
City of Winnipeg	Transit	7,579,000	3,593,000	5,481,000	21,205,000	82,563,000	120,421,000
TOTAL		7,579,000	4,450,000	5,655,000	21,622,000	92,146,000	131,452,000

NOTE: City of Brandon Transit included in Operating Statements

STATEMENT OF OPERATIONS FOR THE YEAR ENDED DECEMBER 31, 2008

	Fund	Revenue				Expenditure				
		Operating Revenue	Transfer from General Revenue Fund	Government Grants	Total Revenue	Operating Expense	Depreciation or Debt Charges	Total	Surplus or (Deficit)	Total Expenditure
City of Winnipeg	Solid Waste	18,928,000	-	49,000	18,977,000	15,764,000	286,000	16,050,000	2,927,000	18,977,000
City of Winnipeg	Transit	64,033,000	38,414,000	26,471,000	128,918,000	113,130,000	2,921,000	116,051,000	12,867,000	128,918,000
TOTAL		82,961,000	38,414,000	26,520,000	147,895,000	128,894,000	3,207,000	132,101,000	15,794,000	147,895,000

NOTE: City of Brandon Transit included in Operating Statements

